

VA FILEMAN TECHNICAL MANUAL

Version 22.0 March 1999

Department of Veterans Affairs
VHA OI Health System Design & Development (HSD&D)
Infrastructure and Security Services (ISS)

Preface

The purpose of the Technical Manual is to provide information about the technical structure of VA FileMan. It also contains material specifically intended for VA's Veterans Health Information Systems and Technology Architecture (VISTA) systems managers, application programmers, and developers. It contains information about the routines and files that comprise VA FileMan. It also has information about VA FileMan's structure and recommendations regarding VA FileMan's efficient use (e.g., routine mapping). However, it does *not* describe how VA FileMan is used nor does it detail its use in package development.

The *VA FileMan Technical Manual* is part of a multi-manual set that also contains the following manuals:

- VA FileMan V. 22.0 Release Notes (PDF format)
- VA FileMan V. 22.0 Installation Guide (PDF format)
 - This guide also includes instructions for installing a stand-alone implementation.
- VA FileMan V. 22.0 Getting Started Manual (HTML format)
 http://www.va.gov/vdl/Infrastructure.asp?appID=5
- VA FileMan V. 22.0 Advanced User Manual (HTML format)

 http://www.va.gov/vdl/Infrastructure.asp?appID=5
- VA FileMan V. 22.0 Programmer Manual (HTML format)

 http://www.va.gov/vdl/Infrastructure.asp?appID=5
 - This manual describes how VA FileMan is used and details its use in package development.

Together, these manuals document the features, use, and structure of VA FileMan.

Preface

Table of Contents

Orientation	vii
Introduction	1
Implementation and Maintenance	3
Routine Descriptions and Callable Routines	5
Direct Mode Utilities	27
File List	29
Exported Options	37
Stand-alone VA FileMan	37
VA FileMan with Kernel	40
Cross-references	47
Archiving and Purging	53
Archiving	53
Purging	53
External Relations	55
DBA Approvals and Database Integration Agreements (DBIAs)	57
Internal Relations	59
Package-wide Variables	61
Standards and Conventions (SAC) Exemptions	62
Pointer Map	63
Globals	69
Global Journaling, Translation, and Replication	71
Journaling	71
Translation	72
Replication	72

Table of Contents

Mapping Routines (DSM for OpenVMS)	
Software Product Security	75
Security Management	75
Mail Groups and Alerts	76
Remote Systems	76
Interfacing	76
Electronic Signatures	76
Security Keys	76
File Security	77
References	77
Official Policies	77
Glossary	79
Index	85

Orientation

Installation of VA FileMan in the Veterans Health Information Systems and Technology Architecture (VISTA) environment is described in the VA FileMan Installation Guide.

How to Use this Manual

This manual uses several methods to highlight different aspects of the material:

- Descriptive text is presented in a proportional font (as this is).
- "Snapshots" of computer online displays (i.e., roll-and-scroll screen captures/dialogues) and computer source code are shown in a *non-*proportional font and enclosed within a box.
 - ➤ User's responses to online prompts will be boldface.
 - ➤ The "<RET>" found within these snapshots indicate that the user should press the Enter or Return key on their keyboard.
 - Author's comments are displayed in italics or as "callout" boxes (callout boxes refer to labels or descriptions, usually enclosed within a box, which point to specific areas of a displayed image).
- All uppercase is reserved for the representation of M code, variable names, or the formal name of options, field and file names, and security keys (e.g., the XUPROGMODE key).
- Two symbols are used throughout the documentation to alert the reader to special information. The following table gives a description of each of these symbols:

Symbol	Description
i	Used to inform the reader of general information including references to additional reading material.
Δ	Used to caution the reader to take special notice of critical information.

Table 1: Documentation Symbol Descriptions

How to Obtain Technical Information Online

Help at Prompts

To retrieve online documentation in the form of Help in VA FileMan, entering a single question mark ("?") at a field/prompt shows the contents of two data dictionary fields:

- HELP PROMPT—A FREE TEXT field for a brief description.
- EXECUTABLE HELP—Provides additional Help text, if defined. This field can contain M code.

Entering two question marks ("??") at a field/prompt also shows the contents of two data dictionary fields:

- DESCRIPTION—A FREE TEXT field for a more detailed description.
- EXECUTABLE HELP—Provides additional Help text, if defined. This field can contain M code.

If a field is a pointer, entering one question mark ("?") displays the HELP PROMPT and a list of choices, if the list is short. If the list is long, the user will be asked if the entire list should be displayed. A YES response will invoke the display. The display can be given a starting point by prefacing the starting point with an uparrow ("^") as a response. For example, ^M would start an alphabetic listing at the letter M instead of the letter A while ^127 would start any listing at the 127th entry. Two question marks (??) will display the entire list without the "DO YOU WANT TO SEE THE ENTIRE LIST?" prompt.

TECHNICAL DESCRIPTION is another data dictionary attribute that provides technical information. It can only be displayed by using the List File Attributes option. The TECHNICAL DESCRIPTION is not shown when entering question marks at the field level.

For more information on the List File Attributes option, please refer to the "List File Attributes" chapter in the "File Management" section of the VA FileMan Advanced User Manual.

Obtaining Data Dictionary Listings

Information about files and the fields in files is stored in data dictionaries. You can use the List File Attributes option on the Data Dictionary Utilities submenu to print formatted data dictionaries.



For details about obtaining data dictionaries and about the formats available, please refer to the "List File Attributes" chapter in the "File Management" section of the *VA FileMan Advanced User Manual*.

Assumptions About the Reader

This manual is written with the assumption that the reader is familiar with the **VISTA** computing environment.

No attempt is made to explain how the overall **V***ISTA* programming system is integrated and maintained. Such methods and procedures are documented elsewhere. We suggest you look at the various VA home pages on the World Wide Web (WWW) for a general orientation to **V***ISTA*. For example, check out the following web sites:

• VISTA Software Development Home Page: http://vaww.vista.med.va.gov/

Related Manuals and Other References

Readers who wish to learn more about VA FileMan should consult the following:

- VA FileMan V. 22.0 Release Notes (PDF format)
- VA FileMan V. 22.0 Installation Guide (PDF format)
- VA FileMan V. 22.0 Getting Started Manual (HTML format)
 http://www.va.gov/vdl/Infrastructure.asp?appID=5
- VA FileMan V. 22.0 Advanced User Manual (HTML format)

 http://www.va.gov/vdl/Infrastructure.asp?appID=5
- VA FileMan V. 22.0 Programmer Manual (HTML format)

 http://www.va.gov/vdl/Infrastructure.asp?appID=5

Readers who wish to learn more about VA FileMan should consult the VA FileMan Home Page at the following web address:

http://vista.med.va.gov/fileman/index.asp



This site contains additional information and documentation.

VA FileMan documentation is made available online (**HTML** format), on paper, and in Adobe Acrobat Portable Document Format (**.PDF**).

The **HTML** documents must be read using a web browser (e.g., Microsoft Explorer or Netscape Navigator, both of which are freely distributed). Using the web browser, open the "table of contents" page (i.e., INDEX.HTML). The distinguishing characteristic of manuals in this format are the *hypertext jumps* contained within the text. Clicking on a hypertext jump causes your browser to jump to the location or document described in the jump. The *VA FileMan Getting Started Manual*, the *VA FileMan Advanced User Manual*, and the *VA FileMan Programmer Manual* are all linked together.

The .PDF documents must be read using the Adobe Acrobat Reader (i.e., ACROREAD.EXE), which is also freely distributed by Adobe Systems Incorporated at the following web address:

http://www.adobe.com/

Introduction

VA FileMan is a database management system (DBMS) consisting of computer routines written in American National Standards Institute (ANSI) Standard M, along with associated files. Developed with portability as a goal, VA FileMan runs on all major implementations of ANSI M and on hardware platforms ranging from PCs to mainframes.

Programmers and non-programmers use VA FileMan alike. VA FileMan can be used as a stand-alone database or as a set of application utilities. In either mode, it is used to define, enter, and retrieve information from a set of computer-stored files, each of which is described by the data dictionary.

VA FileMan is a public domain software package and is widely used in clinical, administrative, and business settings in the United States and abroad.

Introduction

Implementation and Maintenance

VA FileMan is initialized with the DINIT routine, followed by an install using the Kernel Distribution and Installation system (KIDS) as directed in the *VA FileMan Installation Guide*. DINIT only needs to be run once; it is nondestructive to a system if run again. Stand-alone VA FileMan sites do not perform the KIDS install.

VA FileMan routines and globals occupy approximately 3.5 MB of memory. The size of the globals, particularly those that store file data, will increase when VA FileMan is used.

Since VA FileMan provides the DBMS upon which all files in **V***ISTA* are based, it must be present on all **V***ISTA* systems. The current version of VA FileMan is designed for complete backward compatibility; files and applications developed under prior versions will remain usable.

If used with Kernel, all or part of the VA FileMan options can be given to users. Those who are able to use programmer mode can also invoke the main menu from the M prompt. Of course, anyone can use applications developed with VA FileMan, whether or not direct access to VA FileMan itself is allowed.

For more information on programmer mode, please refer to the "^DI: Programmer Access" chapter in the Developer's Tools section of the VA FileMan Programmer Manual.

When used with Kernel, VA FileMan allows the user to print multiple copies. In order to do this, a temporary storage location must be allocated on the system with a corresponding DEVICE file entry that uses a sequential disk processor (SDP) device type.

The *Kernel Systems Manual* contains specific instructions on how to set up an SDP device for different operating systems.

The ^DISV global contains the most recent lookup value for files and subfiles; it is used to process <Spacebar Return> input. The ^DOSV global contains results of statistical operations. With time, these globals can grow to considerable size. They should be monitored. It is safe to periodically kill these globals. Users should not be

logged on to the system when the globals are killed in order to minimize inconvenience and avoid data corruption.

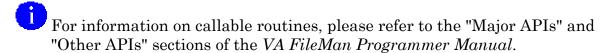
The site manager must monitor the proliferation of routines with names like ^DISZnnnn where "nnnn" is a four-digit number with leading zeros. These routines are created when compiled sorts are run. Ordinarily, they are deleted after the sort completes, but, if the system goes down or the job fails with an error, they may remain. When users are not on the system, the routine ENRLS^DIOZ can be run to clean up these routines and to release the "nnnn" numbers for reuse.

For more information on the ENRLS^DIOZ utility, please refer to the "COMPILED ROUTINE File Cleanup: ENRLS^DIOZ()" topic in the "System Management" chapter in the "Tools" section of the VA FileMan Advanced User Manual.

Routine Descriptions and Callable Routines (Supported Entry Points)

The routines that comprise VA FileMan are listed in this section. Brief descriptions are given in the "Routine Description" column below. Routines of VA FileMan should *not* be altered, per VHA Directive 10-93-142.

The callable entry points for those routines that can be invoked from applications are shown in the "Callable at" column. The callable routines, ScreenMan, and Database Server calls are described in detail (including their function, required variables, and any restrictions) in the VA FileMan Programmer Manual.



For information on ScreenMan, please refer to the "ScreenMan" section of the *VA FileMan Programmer Manual*.

For information on Database Server calls, please refer to the "Database Server (DBS)" chapter in the "Major APIs" section of the *VA FileMan Programmer Manual*.

The Direct mode utilities, which can only be called directly from M and ScreenManspecific utilities, are listed at the end of this section. Both are also described in the *VA FileMan Programmer Manual*.

Routine	Callable at	Routine Description
%DT		See DIDT for callable entry points and description.
%DTC		See DIDTC for callable entry points and description.
%RCR		See DIRCR for callable entry points and description.

Routine	Callable at	Routine Description
DDBR	EN^DDBR WP^DDBR BROWSE^ DDBR DOCLIST^ DDBR	Routines responsible for displaying ASCII text on a terminal screen, for viewing only.
DDBR0 DDBR1 DDBR2 DDBR3 DDBR4 DDBRAHT DDBRAHTE DDBRAHTE DDBRAHTJ DDBRAHTR	DDDK	
DDBRGE DDBRP DDBRS DDBRT	\$\$TEST^	
DDBRU DDBRU2 DDBRWB	DDBRT	
DDBRZIS	CLOSE^ DDBRZIS OPEN^ DDBRZIS POST^ DDBRZIS	
DDFIX		Routine that checks nodes in the data dictionary and the FILE file (#1).
DDGF DDGF0 DDGF1 DDGF2 DDGF3 DDGF4 DDGFADL DDGFAPC DDGFASUB		Routines used to create and edit ScreenMan forms.

<u>Routine</u>	Callable at	Routine Description
DDGFBK DDGFEL DDGFFLD DDGFFLDA DDGFFM DDGFFH DDGFHBK DDGFLOAD DDGFORD DDGFPG DDGFSV DDGFU DDGFUPDB DDGFUPDP		
DDGLIB0 DDGLIBH DDGLIBW DDGLIBW1		Routines that manage the screen for VA FileMan's screen-oriented utilities.
DDIOL	EN^DDIOL	Routine that either writes text to the screen, writes text in ScreenMan's Command Area, or loads text into an array, depending on the environment in which it is called.
DDMAP DDMAP1 DDMAP2		Routines that generate a graphic display of the pointer relationships among a specified group of package files to an output device.
DDMP DDMP1 DDMP2 DDMPSM DDMPSM1 DDMPU	FILE^DDMP	Routines used by the Import Tool.
DDR DDR0 DDR1 DDR2 DDR3 DDR4		Routines that contain the RPCs for the VA FileMan Delphi components.

Routine	Callable at	Routine Description
DDS DDS0 DDS01 DDS02 DDS1 DDS10 DDS11 DDS2 DDS3 DDS4 DDS4 DDS5 DDS6 DDS7 DDSBOX DDSCAP DDSCLONE DDSCLONE DDSCLONF DDSCOM DDSCOMP DDSDBLK DDSDEL DDSDFRM DDSDFRM DDSFO DDSIT DDSLIB DDSM DDSM1 DDSMSG DDSM7 DDSPRNT DDSPRNT1 DDSPRNT1 DDSPRNT1 DDSPRNT2 DDSPTR DDSR DDSR DDSR DDSR DDSR DDSR DDSR DD	DDS	Routines used to compile and run forms for data viewing and editing—ScreenMan.
DDSU		

8

Routine	Callable at	Routine Description
DDSUTL	MSG^ DDSUTL REFRESH^ DDSUTL REQ^ DDSUTL UNED^ DDSUTL	
DDSVAL	\$\$GET^ DDSVAL PUT^ DDSVAL	
DDSVALF	\$\$GET^ DDSVALF PUT^ DDSVALF	
DDSVALM DDSWP DDSZ DDSZ1 DDSZ2 DDSZ3	DDSVALF	
DDU DDUCHK DDUCHK1 DDUCHK2 DDUCHK3 DDUCHK4 DDUCHK5		Routines responsible for running the data dictionary checking utility.
DDW DDW1 DDW2 DDW3 DDW4 DDW5 DDW6 DDW7 DDW8 DDW9 DDWC DDWC1		Routines responsible for full screen text editing.

Routine	Callable at	Routine Description
DDWF DDWG DDWH DDWK DDWT1		
DDXP DDXP1 DDXP2 DDXP3 DDXP31 DDXP32 DDXP33 DDXP4 DDXP4 DDXP41 DDXP5 DDXPLIB		Routines responsible for the data export to a Foreign Format tool.
DI		Routine for direct entry into VA FileMan.
DIA DIA1 DIA2 DIA3		Routines responsible for gathering fields to be edited.
DIAC	DIAC	Routine that determines file access.
DIALOG	BLD^ DIALOG \$\$EZBLD^ DIALOG	Routines to build VA FileMan dialogues and their functions.
DIALOGU		
DIAR DIARA DIARB DIARCALC DIARR DIARR1 DIARR2 DIARR3 DIARR4 DIARR5		Routines responsible for VA FileMan archiving.

Routine	Callable at	Routine Description
DIARR6 DIARU DIARX		
DIAU		Routine used for auditing.
DIAX DIAXD DIAXERR DIAXF DIAXM DIAXM1 DIAXM2 DIAXM3 DIAXMS DIAXMS DIAXT DIAXT DIAXU	EN^DIAXU	Routines responsible for extracting data to a VA FileMan file.
DIB	EN^DIB	Routine that creates a new file.
DIBT DIBT1 DIBTEDT		Routine that stores a SORT template.
DIC0 DIC1 DIC11 DIC2 DIC3 DIC4	DIC FIND^DIC \$\$FIND1^DI C IX^DIC LIST^DIC MIX^DIC1 DO^DIC1	Routines that perform VA FileMan lookups or return an ordered list of records.
DICA1 DICA2 DICA3		Routines responsible for DBS Updater functions.

Routine	Callable at	Routine Description
DICATT DICATT0 DICATT1 DICATT2 DICATT22 DICATT3 DICATT4 DICATT5 DICATT6		Routines responsible for the Modify File Attributes option.
DICATTA		Routine responsible for data dictionary audits.
DICATTD DICATTD1 DICATTD1 DICATTD2 DICATTD3 DICATTD4 DICATTD5 DICATTD6 DICATTD6 DICATTD7 DICATTD7 DICATTD9 DICATTDD DICATTDE DICATTDE DICATTDK DICATTDM		Routines responsible for Modify File Attributes option in Screen oriented format.
DICD	WAIT^DICD	Routine for selecting, displaying, editing, or deleting a cross-reference.
DICE DICE0 DICE1 DICE2 DICE3 DICE4 DICE7		Routines responsible for creating cross-references.
DICF DICF0 DICF1 DICF2 DICF3		Routines responsible for DBS Finder functions.

Routine	Callable at	Routine Description
DICF4 DICF5 DICFIX DICFIX1		
DICL DICL1 DICL10 DICL2 DICL3 DICLIB DICLIX DICLIX DICLIX0 DICLIX1		Routines responsible for DBS Lister functions.
DICM DICM0 DICM1 DICM2 DICM3		Routines responsible for performing transforms on the lookup value to attempt to find a match on the lookup index(es). For example, transforms date to internal format.
DICN0 DICN1	FILE^DICN YN^DICN	Routines that allow adding a new entry to a file.
DICOMPO DICOMPO DICOMPV DICOMPW DICOMPX DICOMPY DICOMPY		Routines that evaluate computed field expressions.
DICQ DICQ1	DQ^DICQ	Routines responsible for help on lookups.
DICR		Routine responsible for recursive calls for cross-references on triggered fields.
DICRW DICRW1	DT^DICRW	Routines that select a file.

Routine	Callable at	Routine Description
DICU DICU1 DICU11 DICU2 DICUF DICUIX DICUIX1 DICUIX1		Routines containing utilities used during lookups.
DID	EN^DID FIELD^DID FIELDLST^ DID FILE^DID FILELST^ DID \$\$GET1^DID	Routines for data dictionary listings.
DID1 DID2 DIDC DIDG DIDH DIDH1 DIDX		Standard data dictionary listing. Modified data dictionary listing. Condensed data dictionary listing. Global Map data dictionary listing. Headers for the data dictionary listings. Brief data dictionary listing.
DIDT	%DT DD^%DT	Routine responsible for the Date/Time validation. Must be stored in the Manager Account as %DT.
DIDTC	%DTC C^%DTC NOW^%DTC H^%DTC DW^%DTC YMD^%DTC COMMA^ %DTC S^%DTC YX^%DTC HELP^%DTC	Routine responsible for the Date/Time operations. Must be stored in the Manager Account as %DTC.

Routine	Callable at	Routine Description
DIDU DIDU1 DIDU2		Routines responsible for data dictionary functions.
DIE0 DIE1 DIE17 DIE2 DIE3 DIE9 DIED DIEF DIEF1 DIEFU DIEFU DIEFW DIEH DIEH1 DIEKMSG DIEQ DIEQ1	DIE CHK^DIE FILE^DIE HELP^DIE \$\$KEYVAL^ DIE UPDATE^ DIE VAL^DIE VALS^DIE WP^DIE	Routines responsible for the Enter or Edit File Entries option and for DBS filing and Help retrieval functions.
DIENV DIENVSTP DIENVWRN		Environment check routines.
DIET DIETED		Routine that displays an INPUT template and performs VA FileMan auditing function.

Routine	Callable at	Routine Description
DIEV DIEV1 DIEVK DIEVK1 DIEVS		Routines responsible for data validation functions.
DIEZ DIEZ0 DIEZ1 DIEZ2 DIEZ3 DIEZ4	DIEZ EN^DIEZ	Routines that compile INPUT templates.
DIFG DIFG0 DIFG0A DIFG0B DIFG1 DIFG2 DIFG3 DIFG3A DIFG4 DIFG4 DIFG5 DIFG6 DIFG7 DIFGA DIFGA1 DIFGB DIFGG DIFGG2 DIFGG2 DIFGG4 DIFGGSB DIFGGSB1 DIFGGSB2 DIFGGSB2 DIFGGU DIFGGO DIFGGV	DIFG EN^DIFGG	Routines responsible for Filegrams.

Routine	Callable at	Routine Description
DIFROM DIFROM0 DIFROM1 DIFROM11 DIFROM12 DIFROM2 DIFROM3 DIFROM4 DIFROM41 DIFROM42 DIFROM5 DIFROM6 DIFROM7 DIFROMH DIFROMH1 DIFROMS1 DIFROMS2 DIFROMS2 DIFROMS3 DIFROMS4 DIFROMS5 DIFROMS5 DIFROMS5 DIFROMSB DIFROMSC	DIFROM	Routines responsible for generating init packages for export and supporting Kernel's KIDS functions.
DIG		Routine responsible for the Scattergram option on the Statistics submenu.
DIH		Routine responsible for the Histogram option on the Statistics submenu.

Routine	Callable at	Routine Description
DII DII1		Routines responsible for the main menu in stand-alone VA FileMan and for the Inquire to File Entries option.
DIIS DIISS		Routines responsible for device selection for stand-alone VA FileMan. Stored in the Manager Account as %ZIS and %ZISS.
DIK DIK1	DIK IXALL^DIK IX^DIK IX1^DIK ENALL^DIK ENALL^DIK EN^DIK EN1^DIK	Routines that perform file re-indexing and entry deletion.
DIKC DIKC1 DIKC2 DIKCDD DIKCFORM DIKCP DIKCP1 DIKCP2 DIKCP3 DIKCU DIKCU1 DIKCU1 DIKCU2 DIKCUTL DIKCUTL1 DIKCUTL1 DIKCUTL3		Routines responsible for defining, printing, and executing the logic for New-Style indices.
DIKK DIKK1 DIKK2 DIKKDD DIKKFORM DIKKFORM DIKKP DIKKUTL DIKKUTL1 DIKKUTL2		Routines responsible for defining, printing, and verifying the integrity of Keys.

Routine	Callable at	Routine Description
DIKKUTL3 DIKKUTL4		
DIKZ DIKZ0 DIKZ1 DIKZ11 DIKZ2	DIKZ EN^DIKZ	Routines responsible for VA FileMan's cross-reference compiler.
DIL DIL0 DIL1 DIL11 DIL2 DILL		Routines responsible for processing PRINT templates or fields.
DILFD	CLEAN^DILF \$\$CREF^ DILF DA^DILF DT^DILF FDA^DILF \$\$IENS^ DILF \$\$OREF^ DILF \$\$VALUE1^ DILF VALUES^ DILF \$\$EXTERNA L ^DILFD \$\$FLDNUM^ DILFD PRD^DILFD RECALL^ DILFD \$\$ROOT^ DILFD \$\$VFIELD^ DILFD \$\$VFIELD^ DILFD	Routine that contains VA FileMan's library of functions.

Routine	Callable at	Routine Description
DILIBF		
DIM DIM1 DIM2 DIM3 DIM4	DIM	Routines responsible for the M syntax checker.
DINIT DINIT*		Routines that initialize VA FileMan. Numerous routines starting with "DINIT" are used in the initialization process.
DINTEG		Routines used for integrity checking of VA
DINTEG*		FileMan routines. Several routines starting with "DINTEG" are used during integrity checking.
DINVDTM DINV1DTM DINVMSM DINVONT DINVVXD DINV1VXD		Routines that DINZMGR saves as %ZOSV and, for some operating systems, %ZOSV1, during a stand-alone VA FileMan installation.
DINZMGR DINZMGR1 DINZDTM DINZMSM DINZONT DINZVXD		Routines that rename routines in the Manager Account and set up ^%ZOSF nodes for standalone VA FileMan.
DIO DIO0 DIO1 DIO2 DIO3 DIO4 DIOS DIOS1	DT^DIO2	Routines responsible for building sort logic, executing the sort, and performing output functions.
DIOC		Routine responsible for checking code to check query conditions.

Routine	Callable at	Routine Description
DIOQ		Routine responsible for determining sort (query) optimization numbers.
DIOU		Routines responsible for generic VA FileMan code generation utilities.
DIOZ	^DIOZ	Routines responsible for compiling SORT templates.
DIP DIP0 DIP1 DIP10 DIP100 DIP11 DIP12 DIP2 DIP21 DIP22 DIP23 DIP23 DIP3 DIP3 DIP31 DIP4 DIP5	EN1^DIP	Routines that: process sorting specifications, edit SORT templates, process the FROM and TO sort range, edit PRINT templates, process PRINT templates, and initialize the printing process.
DIPKINIT DIPKI*		Routines that install a new data dictionary for the PACKAGE file. The data dictionary brings no data. There are numerous routines starting with "DIPKI" used in the PACKAGE file initialization. (During VA FileMan Installation, DINIT automatically installs the PACKAGE file at sites not running Kernel V. 8.0 or later.)
DIPT	DIPT DIBT^DIPT	Routine that displays PRINT and SORT templates.
DIPTED		Routine used for the ScreenMan-based PRINT template editor.

Routine	Callable at	Routine Description
DIPZ0 DIPZ1 DIPZ2	DIPZ EN^DIPZ	Routines that compile PRINT templates.
DIQ1 DIQG DIQGDD DIQGDDF DIQGDDT DIQGDDU DIQGQ DIQGQ DIQGU DIQGU	EN^DIQ Y^DIQ D^DIQ DT^DIQ \$\$GET1^DIQ GETS^DIQ EN^DIQ1	Routines that retrieve data and support DBS Retriever and DD Retriever functions.
DIQQ DIQQ1 DIQQQ		Routines that provide Help on various subjects.
DIR DIR0 DIR01 DIR02 DIR03 DIR0H DIR0K DIR0W DIR1 DIR2 DIR3 DIRQ	DIR	Routines responsible for the standard reader used in VA FileMan.
DIRCR	XY^%RCR	Routine that moves arrays. Must be stored in the Manager Account as %RCR.

Routine	Callable at	Routine Description
DIS0 DIS1 DIS2 DIS3	EN^DIS	Routines responsible for the Search File Entries option.
DISZ*		Temporary routines compiled for SORT templates and deleted after use (<i>not</i> exported with VA FileMan routines).
DIT DIT0 DIT1 DIT2 DIT3 DITP DITR DITR1		Routines responsible for the Transfer Entries option. Also used by the Compare/Merge option and by DIFROM.
DITC DITC0 DITC1 DITC2 DITC3		Routines responsible for allowing a user to select data values during the compare/merge process.
DITM DITM1 DITM2 DITMGM1 DITMGM2 DITMGM2A DITMGM2B DITMGM2C DITMGMRG DITMGMRG DITMGMRI DITMU1 DITMU2 DITMU3 DITMU4		Routines used to compare/merge two records located within a single file.
DITP		Routine responsible for transferring pointers.

Routine	Callable at	Routine Description
DIU DIU0 DIU1 DIU2 DIU20 DIU21 DIU3 DIU31 DIU4 DIU5	EN^DIU2	Routines responsible for the Utility Functions option.
DIUTL		General utility routines used internally by VA FileMan.
DIV DIVC DIVR DIVR1 DIVU		Routines that verify field data.
DIVRE DIVRE1		Routine that checks for required field data.
DIWE1 DIWE11 DIWE12 DIWE2 DIWE3 DIWE4 DIWE5	EN^DIWE	Routines responsible for VA FileMan's Line Editor and display of word processing output. They also provide for use of Alternate Editors.
DIWF	DIWF EN1^DIWF EN2^DIWF	Routine used for printing forms.
DIWP DIWW	DIWP DIWW	Routines responsible for display of word processing output.

Routine	Callable at	Routine Description
DIX DIXC		Routines used for the Statistics option. Routine used for the Descriptive Statistics option.
DMSQ DMSQD DMSQE DMSQF DMSQF1 DMSQF2 DMSQP DMSQP1 DMSQP2 DMSQP3 DMSQP4 DMSQP5 DMSQP6 DMSQF6 DMSQS DMSQT DMSQT1 DMSQU		Routines used to build and maintain an SQL mapping to VA FileMan data. Allows access to VA FileMan data using an SQL interface.

Routine Descriptions and Callable Routines

Direct Mode Utilities

In addition to the callable entry points shown in the previous section, there are a few other entry points into VA FileMan routines. Unlike the callable entry points, these entries **cannot be used within application programs**. Only users with programmer access can invoke the following direct mode utilities from the M prompt:

C^DI D^DI P^DI Q^DI

For more information on these direct mode utilities, please refer to the "^DI: Programmer Access" chapter in the "Developer Tools" section of the VA FileMan Programmer Manual.

ScreenMan-Specific Utilities

The following are ScreenMan-specific utilities:

^DDGF CLONE^DDS PRINT^DDS RESET^DDS

For more information on these ScreenMan-specific utilities, please refer to the "Prog. Mode Utilities" topic in the "ScreenMan Forms" chapter in the "ScreenMan" section of the VA FileMan Programmer Manual.

Routine Descriptions and Callable Routines

File List

This section lists all the VA FileMan files with their file numbers, shows their global location, and gives a brief description. Data exported with stand-alone VA FileMan is shown. VA FileMan uses files numbered between 0 and 2. VA FileMan files should not be altered, per VHA Directive 10-93-142.

.11 INDEX Global Location: ^DD("IX",

The INDEX file stores information about New-Style cross-references defined on a file. Whereas Traditional cross-references are stored under the 1 nodes of the ^DD for a particular field, New-Style cross-references are stored in this file and can consist of one field (simple cross-references), as well as more than one field (compound cross-references).

.2 DESTINATION Global Location: ^DIC(.2

The DESTINATION file documents the location where data is used.

.31 KEY Global Location: ^DD("KEY",

The KEY file stores information about keys on a file or subfile. A key is a set of one or more fields that uniquely identifies a record in a file. If more than one set of fields can uniquely identify a record, one of those sets should be designated the primary key; all others should be designated secondary keys. The primary key is the principal means of identifying records in the file. To allow VA FileMan to enforce key uniqueness, the database designer must define a regular index that consists of all the fields that make up the key. This index is called the uniqueness index. All key fields must have values. They cannot be null.

.4 PRINT TEMPLATE Global Location: ^DIPT(

The PRINT TEMPLATE file stores VA FileMan PRINT templates. Exported PRINT templates include: CAPTIONED, FILE SECURITY CODES, DI-PKG-DEFAULT-DEFINITION, DDXP FORMAT DOC, and DDXP FORMAT DOC HDR.

.401 SORT TEMPLATE

Global Location: ^DIBT(

The SORT TEMPLATE file stores VA FileMan SORT, SEARCH, and INQUIRE templates.

.402 INPUT TEMPLATE

Global Location: ^DIE(

The INPUT TEMPLATE file stores VA FileMan INPUT templates.

.403 FORM

Global Location: ^DIST(.403

The FORM file stores forms used by VA FileMan to display screens. The DDXP FF FORM1 and various forms used by ScreenMan's Form Editor utility are exported.

.404 BLOCK

Global Location: ^DIST(.404

The BLOCK file stores blocks used to build forms for screen display. Blocks are exported for use with the forms sent with VA FileMan.

.44 FOREIGN FORMAT

Global Location: ^DIST(.44

The FOREIGN FORMAT file holds specifications for sending data to an application outside of M. Several Foreign Formats are exported.

.46 IMPORT TEMPLATE

Global Location ^DIST(.46,

The IMPORT TEMPLATE file holds specifications for importing information from an application outside of M into a VA FileMan file.

.5 FUNCTION

Global Location: ^DD("FUNC"

The FUNCTION file stores the computed functions available in VA FileMan. The functions described in the *VA FileMan Advanced User Manual* are exported.

0

For more information on functions, please refer to the "VA FileMan Functions" chapter in the "Tools" section of the *VA FileMan Advanced User Manual*.

.6 DD AUDIT Global Location: ^DDA(

The DD AUDIT file stores the changes made to data dictionaries.

.7 MUMPS OPERATING SYSTEM

Global Location: ^DD("OS"

Global Location: ^DI(.81

The MUMPS OPERATING SYSTEM file stores the operating systems recognized by VA FileMan along with operating system-specific data. This data is exported.

.81 DATA TYPE

The DATA TYPE file stores information about the DATA TYPEs known to VA FileMan. Several DATA TYPEs are exported.

.83 COMPILED ROUTINE Global Location: ^DI(.83

The COMPILED ROUTINE file contains a list of numbers (to be used to create compiled Sort routines) and a flag to indicate whether a number is currently in use.

.84 DIALOG Global Location: ^DI(.84

The DIALOG file contains text used to "talk" to the user (error messages, help text, prompts). Entries under IEN 10,000 are exported by VA FileMan and are used in VA FileMan routines.

.85 LANGUAGE Global Location: ^DI(.85

The LANGUAGE file is used to reference subentries in the DIALOG file for user dialogue in foreign languages and contains M code used to perform data transformations for such things as dates and numbers to non-English formats.

1 FILE Global Location: ^DIC(

The FILE file stores the name, number, global name or location, package name, security access, and developer of VA FileMan created files. Data for the VA FileMan files is exported.

1.1 AUDIT Global Location: ^DIA(

The AUDIT file stores the date and time, user's name, and old and new data values of changes made to audited fields.

1.11 ARCHIVAL ACTIVITY Global Location: ^DIAR(1.11

The ARCHIVAL ACTIVITY file stores information about and status of archiving and extract activities.

1.12 FILEGRAM HISTORY Global Location: ^DIAR(1.12

The FILEGRAM HISTORY file stores information and status of Filegrams.

1.13 FILEGRAM ERROR LOG Global Location: ^DIAR(1.13

The FILEGRAM ERROR LOG file stores information about Filegram errors and the text of the affected Filegram.

1.2 ALTERNATE EDITOR Global Location: ^DIST(1.2

The ALTERNATE EDITOR file stores information about the editors that can be used to edit VA FileMan's WORD-PROCESSING-type fields. Data for the Line Editor and the Screen Editor is exported.

1.521 SQLI_SCHEMA Global Location: ^DMSQ("S",

The SQLI_SCHEMA file stores a set of tables and domains; a subset of catalog and environment.

1.52101 SQLI_KEY_WORD Global Location: ^DMSQ("K",

The SQLI_KEY_WORD file stores the SQL identifiers that *cannot* be used for column and table names. SQL, ODBC, and vendors all have lists of restricted words, which should be put in this table before SQLI table generation.

1.5211 SQLI_DATA_TYPE Global Location: ^DMSQ("DT",

The SQLI_DATA_TYPE file stores a set of values from which all domains of that type can be drawn:

- PRIMARY_KEY—The set of all primary keys (in SQLI_TABLE_ELEMENT file, type P).
- CHARACTER—The set of all character strings of length less than 256.
- INTEGER—The set of all cardinal numbers.
- NUMERIC—The set of all real numbers.
- DATE—The set of all date valued tokens.
- TIME—The set of all time valued tokens.
- MOMENT—The set of all tokens which have both a date and a time value.
- BOOLEAN—The set of all tokens which evaluate to true or false only.
- MEMO—The set of all character strings of length greater than 255.

1.5212 SQLI_DOMAIN Global Location: ^DMSQ("DM",

The SQLI_DOMAIN file stores the set from which all objects of that domain must be drawn. In SQLI, all table elements (SQLI_TABLE_ELEMENT file) have a domain that restricts them to their domain set. For each DATA TYPE there is a domain of the same name, representing the same set. Other domains have different set membership restrictions.

Each domain has a DATA TYPE, which determines the rules for comparing values from different domains, and the operators that can be used on them.

The PRIMARY_KEY DATA TYPE and domain is unique to SQLI. It is used to relate primary keys to foreign keys unambiguously.

For information on table elements, see the SQLI_TABLE_ELEMENT file below.

1.5213 SQLI_KEY_FORMAT Global Location: ^DMSQ("KF",

The SQLI_KEY_FORMAT file stores strategies for converting base values into key values. Soundex and uppercase conversion are common examples. This implies that comparisons of key values with base values must be preceded by conversion of the base value to a key value. Key formats are frequently lossy; they can't be converted uniquely back to base format.

1.5214 SQLI_OUTPUT_FORMAT Global Location: ^DMSQ("OF",

The SQLI_OUTPUT_FORMAT file stores strategies for converting base values to external values. In VA FileMan, they are used to convert references to pointers to their text values. They are also used for the SET OF CODES type.

SQLI projects POINTER TO A FILE and SET OF CODES as calls to \$\$GET1^DIQ, VARIABLE-POINTERs into calls to \$\$EXTERNAL^DILFD.

Vendors and other users of SQLI can implement their own conversions to improve performance.

1.5215 SQLI_TABLE Global Location: ^DMSQ("T",

The SQLI_TABLE file stores the descriptor of a set of table elements: includes name and file number (see the SQLI_TABLE_ELEMENT file below). Each ^DD(DA) represents a table in a relational model of VA FileMan. Further, each index represents a table.

Each schema contains multiple tables. Each table contains just one primary key, but multiple columns, foreign keys and indices.

1.5216 SQLI_TABLE_ELEMENT Global Location: ^DMSQ("E",

The SQLI_TABLE_ELEMENT file contains the names and domains of primary keys, columns, and foreign keys. Each represents the relational concept of an attribute, whose essential characteristics are a name (unique by relation) and a domain.

For more information, see the SQLI_PRIMARY_KEY, SQLI_COLUMN, and SQLI_FOREIGN KEY files.

1.5217 SQLI_COLUMN

Global Location: ^DMSQ("C",

The SQLI_COLUMN file stores a set of formatting and physical structure specifications. Each column specification has a column type table element (SQLI_TABLE_ELEMENT file) that contains the relational specifications, name, and domain. The column specification contains those attributes required to locate the value in the global structure and to project the value to the user.



For information on table elements, see the SQLI_TABLE_ELEMENT file above.

1.5218 SQLI PRIMARY KEY Global Location: ^DMSQ("P",

The SQLI_PRIMARY_KEY file stores a chosen set of columns that uniquely identify a table. In the relational model (as in set theory) the columns of a primary key are not ordered. In SQLI, they must be, in order to map to the quasi-hierarchical model of M globals.

VA FileMan subfiles (multiples) have a primary key element for each parent plus one for the subfile. Each contains a pointer to its primary key table element (SQLI_TABLE-ELEMENT file), a sequence, and a column in the local base table (SQLI_COLUMN file).



For information, see the SQLI_TABLE_ELEMENT and SQLI_COLUMN files above.

1.5219 SQLI_FOREIGN_KEY Global Location: ^DMSQ("F",

The SQLI_FOREIGN_KEY file stores a set of columns in a table that match the primary key of another table. They represent an explicit join of the two tables. Each foreign key element points to its table element (SQLI_TABLE_ELEMENT file), a column in the local table (SQLI_COLUMN file), and a primary key element of a foreign table (SQLI_PRIMARY_KEY file). The primary key table element of the foreign table has the domain of that table, which makes the connection.



For more information, see the SQLI_TABLE_ELEMENT, SQLI_COLUMN, and SQLI_PRIMARY_KEY files.

1.52191 SQLI_ERROR_TEXT Global Location: ^DMSQ("ET",

The SQLI_ERROR_TEXT file stores a numbered list of error messages, autogenerated by ERR^DMSQU.

1.52192 SQLI_ERROR_LOG Global Location: ^DMSQ("EX",

The SQLI_ERROR_LOG file stores a log of all errors encountered while compiling SQLI. It generates the error text table (SQLI_ERROR_TEXT file) on a LAYGO basis; errors are added only when they occur. If DBS errors triggered the error, the DIALOG file reference is also saved.

For more information, see the SQLI_ERROR_TEXT and DIALOG files above.

The DINIT routines install the files listed above.

Another set of init routines (DIPKINIT), called by DINIT during installation, is sent with each release of VA FileMan. These routines will install the PACKAGE file (#9.4), if you are running a version of Kernel prior to Version 8.0 or if you are running stand-alone VA FileMan without Kernel. The PACKAGE file is necessary to build inits using DIFROM. A single entry for DIPK is created in the PACKAGE file by the DIPKINITs.

For more information on DIFROM, please refer to the "DIFROM" chapter in the "Developer's Tools" section of the VA FileMan Programmer Manual.

The Kernel Installation and Distribution System (KIDS) has replaced the use of DIFROM as the method of exporting software packages in the VA. The version of DIFROM released with VA FileMan V. 22.0 does *not* transport the new Key and Index structures and should *not* be used to transport any file making use of these new features.

Exported Options

Stand-alone VA FileMan

The exported menu structure of VA FileMan is displayed below. The options are the ones provided to stand-alone VA FileMan users.

ENTER OR EDIT FILE ENTRIES

PRINT FILE ENTRIES

SEARCH FILE ENTRIES

MODIFY FILE ATTRIBUTES

INQUIRE TO FILE ENTRIES

UTILITY FUNCTIONS

VERIFY FIELDS
CROSS-REFERENCE A FIELD OR FILE
IDENTIFIER
RE-INDEX FILE
INPUT TRANSFORM (SYNTAX)
EDIT FILE
OUTPUT TRANSFORM
TEMPLATE EDIT
UNEDITABLE DATA
MANDATORY/REQUIRED FIELD
CHECK
KEY DEFINITION

OTHER FILEGRAMS
OPTIONS

CREATE/EDIT FILEGRAM TEMPLATE DISPLAY FILEGRAM TEMPLATE GENERATE FILEGRAM VIEW FILEGRAM SPECIFIERS INSTALL/VERIFY FILEGRAM

ARCHIVING

SELECT ENTRIES TO ARCHIVE
ADD/DELETE SELECTED ENTRIES
PRINT SELECTED ENTRIES
CREATE FILEGRAM ARCHIVING
TEMPLATE
WRITE ENTRIES TO TEMPORARY
STORAGE
MOVE ARCHIVED DATA TO
PERMANENT STORAGE
PURGE STORED ENTRIES
CANCEL ARCHIVAL SELECTION
FIND ARCHIVED ENTRIES

AUDITING

FIELDS BEING AUDITED
DATA DICTIONARIES BEING AUDITED
PURGE DATA AUDITS
PURGE DD AUDITS
TURN DATA AUDIT ON/OFF

SCREENMAN

EDIT/CREATE A FORM RUN A FORM DELETE A FORM PURGE UNUSED BLOCKS

STATISTICS

DESCRIPTIVE STATISTICS SCATTERGRAM HISTOGRAM

38

EXTRACT DATA TO FILEMAN FILE

SELECT ENTRIES TO EXTRACT
ADD/DELETE SELECTED ENTRIES
PRINT SELECTED ENTRIES
MODIFY DESTINATION FILE
CREATE EXTRACT TEMPLATE
UPDATE DESTINATION FILE
PURGE EXTRACTED ENTRIES
CANCEL EXTRACT SELECTION
VALIDATE EXTRACT TEMPLATE

DATA EXPORT TO FOREIGN FORMAT

DEFINE FOREIGN FILE FORMAT SELECT FIELDS FOR EXPORT CREATE EXPORT TEMPLATE EXPORT DATA PRINT FORMAT DOCUMENTATION

IMPORT DATA

BROWSER

DATA DICTIONARY UTILITIES

LIST FILE ATTRIBUTES MAP POINTER RELATIONS CHECK/FIX DD STRUCTURE

TRANSFER ENTRIES

TRANSFER FILE ENTRIES COMPARE/MERGE FILE ENTRIES

VA FileMan with Kernel

VA FileMan exports the options presented in the charts that follow. They are installed if Kernel exists on your system. The top-level VA FileMan menu option, DIUSER, can be found on Kernel's EVE menu. The top-level menu option, DMSQ MENU, will *not* be attached to any other existing menu; it is stand-alone, and can be assigned as needed.

VA Fileman (DIUSER)	
	Enter or Edit File Entries [DIEDIT]
	Print File Entries [DIPRINT]
	Search File Entries [DISEARCH]
	Modify File Attributes [DIMODIFY]
	Inquire to File Entries [DIINQUIRE]
Utility Functions [DIUTILITY]	Verify Fields [DIVERIFY]
	Cross-Reference A Field [DIXREF]
	Identifier [DIIDENT]
	Re-Index File [DIRDEX]
	Input Transform (Syntax) [DIITRAN]
	Edit File [DIEDFILE]
	Output Transform [DIOTRAN]
	Template Edit [DITEMP]
	Uneditable Data [DIUNEDIT]
	Mandatory/Required Field Check [DIFIELD CHECK]
	Key Definition [DIKEY]

	ca Dictionary	Utilities		List File Attributes [DILIST]
				Map Pointer Relations [DI DDMAP]
				Check/Fix DD Structure [DI DDUCHK]
 	 			Transfer Entries [DITRANSFER]
	ner Options [OTHER] 	[DIF	G]	Create/Edit Filegram Template [DIFG CREATE] **LOCKED: XUFILEGRAM**
			 	Display Filegram Template [DIFG DISPLAY] **LOCKED: XUFILEGRAM**
				Generate Filegram [DIFG GENERATE] **LOCKED: XUFILEGRAM**
				View Filegram [DIFG VIEW]
				Specifiers [DIFG SPECIFIERS] **LOCKED: XUFILEGRAM**
				<pre>Install/Verify Filegram [DIFG INSTALL] **LOCKED: XUFILEGRAM**</pre>
		[DIA	t Menu UDIT] CKED: XUAUDITING**	Fields Being Audited [DIAUDITED FIELDS]
			 	Data Dictionaries Being Audited [DIAUDIT DD]
			 	Purge Data Audits [DIAUDIT PURGE DATA]
				Purge DD Audits [DIAUDIT PURGE DD]
				Turn Data Audit On/Off [DIAUDIT TURN ON/OFF]
	į.			

	ScreenMan [DDS SCREEN MENU] **LOCKED: XUSCREENMAN**	Edit Create A Form [DDS EDIT/CREATE A FORM]
		Run a Form [DDSRUN A FORM]
		Delete a Form [DDS DELETE A FORM]
		Purge Unused Blocks [DDS PURGE UNUSED BLOCKS]
		Statistics [DISTATISTICS]
	VA FileMan Management [DI MGMT MENU] **LOCKED: XUMGR**	Data Dictionary Cross-reference Compile/Uncompile [DI DD COMPILE]
		Input Template Compile/Uncompile [DI INPUT COMPILE]
		Print Template Compile/Uncompile [DI PRINT COMPILE]
		Sort Template Compile/Uncompile [DI SORT COMPILE]
		Re-Initialize VA FileMan [DI REINITIALIZE]
		Set Type of Mumps Operating System [DI SET MUMPS OS]
		Forms Print [DIWF]
	Data Export to Foreign Format [DDXP EXPORT MENU]	Define Foreign File Format [DDXP DEFINE FORMAT] **LOCKED: DDXP-DEFINE**
		Select Fields for Export [DDXP SELECT EXPORT FIELDS]
		Create Export Template [DDXP CREATE EXPORT TEMPLATE]
		Export Data [DDXP EXPORT DATA]
		Print Format Documentation [DDXP FORMAT DOCUMENTATION]

	Filer [DIA	man File	Select Entries to Extract [DIAX SELECT] **LOCKED: DIEXTRACT**
			Add/Delete Selected Entries [DIAX ADD/DELETE] **LOCKED: DIEXTRACT**
			Print Selected Entries [DIAX PRINT] **LOCKED: DIEXTRACT**
		 	Modify Destination File [DIAX MODIFY] **LOCKED: DIEXTRACT**
		 	Create Extract Template [DIAX CREATE] **LOCKED: DIEXTRACT**
			Update Destination File [DIAX UPDATE] **LOCKED: DIEXTRACT**
			Cancel Extract Selection [DIAX CANCEL] **LOCKED: DIEXTRACT**
			Purge Extracted Entries [DIAX PURGE] **LOCKED: DIEXTRACT**
			Validate Extract Template [DIAX VALIDATE] **LOCKED: DIEXTRACT**
			-Import Data [DDMP IMPORT]
			Browser [DDBROWSER]

SÇ I	QLI (VA FileMan) (DMSQ MENU)		
-		RUN	Regenerate SQLI Projection [DMSQ PROJECT] **LOCKED: XUPROGMODE**
-		WНY	Find Out SQLI Status [DMSQ DIAGNOSTICS]
-		ERR	Print Errors from Last Projection [DMSQ PRINT ERRORS]
-		Х	Purge SQLI Data [DMSQ PURGE] **LOCKED: XUPROGMODE**
-	DD Table Statistics Reports [DMSQTS MENU]	DD1	Field Listing by File (Brief) [DMSQ TS FIELDS BRIEF]
		DD2	Field Listing by File (Full) [DMSQ TS FIELDS FULL]
		IN1	List Subfile Links (Brief) [DMSQ TS SUBFILE BRIEF]
		IN2	List Incoming Pointer/Subfile Links (Full) [DMSQ TS PTR SUBFILE FULL]
		OUT1	List Pointer and Parent Links (Brief) [DMSQ TS PTR PARENT BRIEF]
		OUT2	List Pointer and Parent Links (Full) [DMSQ TS PTR PARENT FULL]
		CNT1	Pointer Statistics by Individual Table [DMSQ TS PTR STATS]
 		CNT2	Pointer Statistics (Summary) [DMSQ TS PTR STATS SUMMARY]
		NAME	Table Name Listing (VA FileMan vs. SQLI) [DMSQ TS NAMES]

	Site Statistics Reports QPS MENU]	TBL	Table Total (Excluding Index Tables) [DMSQ PS TOTAL TABLES]
		1C	Column Total (All Tables) [DMSQ PS TOTAL COLUMNS]
		INDX	<pre>Index Table Total [DMSQ PS TOTAL INDEXES]</pre>
		ELEM	Table Element Totals, By Type [DMSQ PS TOTAL TABLE ELEMENTS]
		2C	Column Totals, by Table [DMSQ PS TOTAL TABLE COLS]
		3C	Column Totals, by Table (Ordered by # of Columns) [DMSQ PS TOTAL TABLE COLS A]
		4C	Columns in Regular Tables Total [DMSQ PS TOTAL COLUMNS REG]
		FLDS	Columns in Regular Tables, Excluding ID Columns [DMSQ PS COLUMNS REG NOID]
		DOM	Columns by Domain [DMSQ PS COLUMNS BY DOMAIN]
İ	 	GRP	Suggest Table Groupings [DMSQ SUGGEST TABLE GROUPINGS]

Exported Options

Cross-references

This section contains a description of the MUMPS-type cross-references that exist on fields in VA FileMan files. There are no bulletin or trigger cross-references in these files. All other cross-references are regular ones used for lookup or sorting, or both.

The cross-references are grouped by file. The field affected is identified along with the cross-reference's name (or subscript location if there is no name) and a brief description. Many of these cross-references are described in more detail in the data dictionaries.

PRINT TEMPLATE File (#.4)

Field	X-Ref ID	Description
NAME	F_file#	This cross-reference is used to quickly find all PRINT templates associated with a particular file.
	AF	This cross-reference sets up an "AF" cross- reference node for each field in a compiled PRINT template. The cross-reference has the form:
		^DIPT("AF",file#,field#,print template#)=""
FILE	F_file#	This cross-reference is used to quickly find all PRINT templates associated with a particular file.
TEMPLATE TYPE	FG	This cross-reference is used to do a quick lookup of FILEGRAM-type of PRINT templates.
	EX	This cross-reference is used to do a quick lookup of EXTRACT-type PRINT templates.

Table 2: PRINT TEMPLATE file Cross-references

SORT TEMPLATE File (#.401)

Field	X-Ref ID	Description
NAME	F_file#	This cross-reference is used to quickly find all SORT templates associated with a particular file.
FILE	F_file#	This cross-reference is used to quickly find all SORT templates associated with a particular file.

Table 3: SORT TEMPLATE file Cross-references

INPUT TEMPLATE File (#.402)

Field	X-Ref ID	Description
NAME	F_file#	This cross-reference is used to quickly find all INPUT templates associated with a particular file.
	AF	This cross-reference sets up an "AF" cross- reference node for each field in a compiled INPUT template. The cross-reference has the form:
		^DIE("AF",file#,field#,input template#)=""
FILE	F_file#	This cross-reference is used to quickly find all INPUT templates associated with a particular file.

Table 4: INPUT TEMPLATE file Cross-references

FORM File (#.403)

Field	X-Ref ID	Description
NAME	F1	This cross-reference is used to quickly find all ScreenMan forms associated with a particular file.
	AY	This cross-reference merely documents the existence of data stored under ^DIST(.403,form IEN,"AY"). This is where the compiled data for a form is stored.
PAGE NAME (subfield of PAGE multiple)	С	This cross-reference stores the PAGE NAME converted to uppercase characters.
PRIMARY FILE	F	This cross-reference is used to quickly find all ScreenMan forms associated with a particular file.
IS THIS A POP UP PAGE? (subfield of PAGE multiple)	AC	This cross-reference ensures that no header block, next page, or previous page is associated with a pop up page.

Table 5: FORM file Cross-references

BLOCK File (#.404)

Field	X-Ref ID	Description
CAPTION (subfield of FIELD multiple)	С	This cross-reference is used for lookup of fields by CAPTION. It is also used for ^-jumping.
UNIQUE NAME (subfield of FIELD multiple)	D	This cross-reference stores the UNIQUE NAME converted to uppercase characters.

Table 6: BLOCK file Cross-references

IMPORT TEMPLATE File (#.46)

Field	X-Ref ID	Description
NAME	F1	Creates an index under F_file# that is used for lookup when the file number is known.
PRIMARY FILE	F	Same as F1.

Table 7: IMPORT TEMPLATE file Cross-references

FILE of Files (#1)

Field	X-Ref ID	Description
NAME	AD	This cross-reference sets and kills the "GL" node for the file. This node has the form:
		^DIC(file#,0,"GL")=file's global location
	AE	This cross-reference sets and kills the "NM" node for the file. This node has the form:
		^DIC(file#,0,"NM")=file's name

Table 8: FILE of files Cross-references

SQLI_TABLE_ELEMENT File (#1.5216)

Field	X-Ref ID	Description
E_TABLE	G	Table element by table, by name.
E_TYPE	F	Table element by table, by type.

Table 9: SQLI_TABLE_ELEMENT file Cross-references

$SQLI_COLUMN$ File (#1.5217)

Field	X-Ref ID	Description
C_FIELD	D	Column by VA FileMan file number, by field number.

Table 10: SQLI_COLUMN file Cross-references

SQLI_PRIMARY_KEY File (#1.5218)

Field	X-Ref ID	Description
P_SEQUENCE	С	Primary key by table, by sequence.

Table 11: SQLI_PRIMARY_KEY file Cross-references

Cross-references

Archiving and Purging

Archiving

There are no package-specific archiving procedures in VA FileMan.

The generic archiving tool for **V***ISTA* is a part of VA FileMan. It is described in the *VA FileMan Advanced User Manual*.

For more information on archiving, please refer to the "Archiving" section of the VA FileMan Advanced User Manual.

The Extract Tool provides a means of archiving data into a VA FileMan file. It is also described in the *VA FileMan Advanced User Manual*.

For more information on the Extract Tool, please refer to the "Extract Tool" chapter in the "Archiving" section of the VA FileMan Advanced User Manual.

Purging

Within VA FileMan, the only files that might grow large enough to require purging of data are the audit files. The AUDIT (#1.1) and DD AUDIT (#.6) files capture information about changes to data and to data dictionaries, respectively. These audits are started and stopped by using the options on the Auditing submenu. The amount of data accumulated is dependent both on the scope of the audit and its duration. Options are available to purge the AUDIT file (Purge Data Audits) and the DD AUDIT file (Purge DD Audits). Purging the audit files is optional. Decisions to purge must be made based on the size of the files and any need to retain the audit data.

For instructions on the use of the Auditing options, please refer to the "Auditing" section of the VA FileMan Advanced User Manual.

Archiving and Purging

Purge Stored Entries is an option on the Archiving submenu. This option removes the data archived from the primary file and from the ARCHIVAL ACTIVITY file when the archiving process is complete. The Purge Stored Entries option should be run when each archiving action is finished in order to remove the archived data and clean up the files.

On the Extract Tool submenu, the Purge Extracted Entries option removes extracted data from the primary file and from the ARCHIVAL ACTIVITY file when the extract process is complete. This option should be run when using the Extract Tool for archiving purposes to remove extracted data.

External Relations

VA FileMan is designed to function as a stand-alone database management system. It can accomplish most of the activities described in the Programmer and User Manuals without relying on other software (except, of course, an implementation of ANSI Standard M on which to run).

When installing VA FileMan, you identify the current M operating system. An entry in the MUMPS OPERATING SYSTEM file is selected. The information in this file allows things to be accomplished that are done differently by various implementations of M. In addition, when the DINZMGR routine is run during a stand-alone installation, %ZOSF global nodes are set in the Manager Account. These nodes contain additional implementation-specific information that allows for expanded functionality.



For details of installing stand-alone VA FileMan, please refer to the "Stand-alone VA FileMan Installation" topic in the VA FileMan Installation Guide.

By attending to at least minimal operating system concerns, VA FileMan can be installed without the remaining parts of Kernel except for the PACKAGE file (see below). However, the capability of VA FileMan is enhanced when it is installed with Kernel and MailMan.

Specifically, VA FileMan V. 22.0 is designed to work with Kernel V. 8.0 or later. For example, user security (via the NEW PERSON file [#200]), control of file access, more sophisticated menu presentation, device control, and queuing are all made possible. Bulletins, one of VA FileMan's cross-references, become operational when MailMan is installed to deliver the messages. The Filegram options also require MailMan.

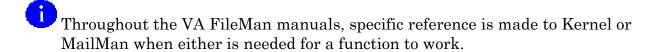
Kernel allows networking two CPUs with different operating systems (e.g., DSM for OpenVMS and MSM). Kernel provides this ability by retrieving the type of operating system from ^("OS"). This global does not have to be replicated or translated; thus, a separate copy of the global can be stored on each CPU. When running stand-alone VA FileMan, the type of operating system is retrieved either from the second piece of ^%ZOSF("OS"), if the DINZMGR was run, or from ^DD("OS"). ^DD("OS") is the global location of the MUMPS OPERATING SYSTEM file (#.7). The global ^DD must always be either replicated or translated across systems. In any case, the local variable DISYS is used by VA FileMan to store the value of the current operating system. VA FileMan finds some operating system-

specific code in nodes descending from ^DD("OS",DISYS); other code is found in ^%ZOSF nodes.

The PACKAGE file (#9.4) is not a VA FileMan file; however, it is shipped with VA FileMan, and is installed automatically during the installation of VA FileMan, if either Kernel is not present or if a version of Kernel prior to V 8.0 is present. The PACKAGE file must be present on your system to use the DIFROM routines to export software packages.

The Kernel Installation and Distribution System (KIDS) has replaced the use of DIFROM as the method of exporting software packages in the VA. The version of DIFROM released with VA FileMan V. 22.0 does *not* transport the new Key and Index structures and should *not* be used to transport any file making use of these new features.

VA FileMan exports options and security keys with the DI and DD namespace for use by Kernel.



DBA Approvals and Database Integration Agreements (DBIAS)

To obtain the current list of active DBIAs of which VA FileMan is a custodian:

- 1. Sign on to the **FORUM** system.
- 2. Select the **DBA menu**.
- 3. Select the Integration Agreements Menu.
- 4. Select the Custodial Package Menu.
- 5. Choose the ACTIVE by Custodial Package option.
- 6. When this option prompts you for a package, enter **VA FILEMAN**.
- 7. All current DBIAs for which the VA FileMan package is custodian are listed.

To obtain detailed information on a specific integration agreement:

- 1. Sign on to the **FORUM** system.
- 2. Select the **DBA menu**.
- 3. Select the Integration Agreements Menu.
- 4. Choose the **Inquire option**.
- 5. When prompted with "Select INTEGRATION REFERENCES:", enter the integration agreement number of the DBIA you would like to display.
- 6. The full text of the requested DBIA will be displayed.

To obtain the current list of DBIAs that VA FileMan is a subscriber to:

- 1. Sign on to the **FORUM** system.
- 2. Select the **DBA menu**.
- 3. Select the Integration Agreements Menu.
- 4. Select the Subscriber Package Menu.
- 5. Choose the **Print ACTIVE by Subscribing Package option**.
- 6. When prompted with "START WITH SUBSCRIBING PACKAGE: FIRST//", enter VA FILEMAN (in uppercase). Then, when prompted with "GO TO SUBSCRIBING PACKAGE: LAST//", enter VA FILEMAN (in uppercase).
- 7. All current DBIAs to which the VA FileMan package is a subscriber are listed.

Internal Relations

All options can be independently invoked. None of the options require any special setup in order to run successfully.

Internal Relations

Package-wide Variables

VA FileMan package-wide or key variables that can be assumed to be defined at all times are the following:

DUZ The internal entry number from the NEW PERSON file (#200).

DUZ(0) The variable defining the user's access.

DUZ("LANG") If running Kernel V. 8.0 or later, this variable refers to the

language of the current user.

DT The current date in VA FileMan internal format.

DTIME The integer value of the number of seconds the user has to

respond to a timed read.

U The up-arrow.

In addition, the following variable has a special meaning for VA FileMan although it will not always be defined:

DISYS The current M operating system—pointer to the MUMPS

OPERATING SYSTEM file contained in the first piece of ^DD("OS") and, if using Kernel, in the second piece of

^%ZOSF("OS").

Standards and Conventions (SAC) Exemptions

Beginning January 1, 1995, VA FileMan V. 22.0 has been granted exemptions from the following standards by the Programming Standards and Conventions Committee.

■ STANDARD SECTION: 4B Package-wide variables

Beginning December 22, 1994, VA FileMan is exempted from killing the listed variables in the following calls:

Supported Reference	Variables
DIC	DA
FILE^DICN	DA
DIE	%,D,D0,DI,DQ,X,D1,%X,%Y
DIK	%,DA,DIC, X, Y
EN1^DIP	X
EN^DIQ1	%,D0,I,J,X,Y,C

■ STANDARD SECTION: 6D FM compatibility

• The following globals are exempt from VA FileMan compatibility:

^DISV ^DOSV

• VA FileMan may set a non-VA FileMan compatible node [e.g., ^XXX(File#, IEN,-9)] to record information about archival activity and may set non-VA FileMan compatible nodes ^(3) and ^(2) to store old and new values of any audited field.

Pointer Map

The following pages contain a diagram of the pointer relationships between fields in VA FileMan's files. The map reflects the relationships that will exist in a VA FileMan environment that runs Kernel V. 8.0. As files are added to a system, new pointer relationships can be created; thus, the actual map for an operational system may differ.

This diagram was created using the Map Pointer Relations option on the Data Dictionary Utilities submenu.

For more information about creating and reading this map, please refer to the "Map Pointer Relations option" topic in the "List File Attributes" chapter in the "File Management" section of the VA FileMan Advanced Users Manual.

```
File/Package:
                                       Date: SEP 8,1994
                        POINTER
TYPE
 FILE (#)
                                         (#) FILE
  POINTER FIELD
                                       POINTER FIELD FILE POINTED TO
        L=Laygo S=File not in set N=Normal Ref.
*=Truncated m=Multiple v=Variable Po
                                                         C=Xref.
                                         v=Variable Pointer
 KEY (#.31)
      UNIQUENESS INDEX ..... (N )-> 11 INDEX
  CHIVAL ACTIVITY (#1.11)
PRINT TEMPLATE ...... (N )-> | .4 PRINT TEMPLA*
ARCHIVAL ACTIVITY (#1.11)
FILEGRAM HISTORY (#1.12)
  .401 SORT TEMPL*
 ARCHIVAL ACTIVITY (#1.11)
   SEARCH TEMPLATE ..... (N L)->
 KERNEL SITE PARAMETE (#4.3)
 USER CHARACTERISTICS T* (N S )-> .402 INPUT TEMP*
KERNEL SYSTEM PARAME (#8989.3)
   USER CHARACTERISTICS T* (N S )-> FILE
                                                      -> FILE
```

FORM (#.4031) PAGE:HEADER BLOCK PAGE:BLOCK:BLOCK NAME		.404 BLOCK	-
PRINT TEMPLATE (#.4) EXPORT FORMAT	(N)->	.44 FOREIGN FOR*	- -
		.46 IMPORT TEMP* PRIMARY FILE CREATOR IMPORT:FILE*	1
		.6 DD AUDIT USER	- -> NEW PERSON -
SORT TEMPLATE (#.4014) SORT FIEL:DATA TYPE F* PRINT TEMPLATE (#.42) EXPORT FIELD:DATA TYPE	,	.81 DATA TYPE	- - -
SQLI_ERROR_LOG (#1.52192) FILEMAN_ERROR		.84 DIALOG PACKAGE	- -> PACKAGE
DIALOG (#.847) TRANSLATION:LANGUAGE . NEW PERSON (#200) LANGUAGE	(N S)->	.85 LANGUAGE	

File/Package(Cont):		Date: SEP 8,1994	
FILE (#) POINTER FIELD	POINTER TYPE	(#) FILE POINTER FIELD	FILE POINTED TO
L=Laygo S=Fi *=Truncated	le not in set m=Multiple	N=Normal Ref. v=Variable N	
VARIABLE-POINTER (#.12)	- !	 	- - !
PRINT TEMPLATE (#.4) FILE		1 FILE	
DESTINATION FILE SORT TEMPLATE (#.401)		DEVELOPER	-> NEW PERSON
FILE	(N)->	DEVELOPER	-> NEW PERSON
FILE	(N)->		
PRIMARY FILE IMPORT FIELDS:FILE	(N)->		
ARCHIVAL ACTIVITY (#1.11) FILE	(N)->		
DESTINATION FILE FILEGRAM HISTORY (#1.12) FILE	(N)->		
PACKAGE (#9.402) AFFECTS R:FILE AFFECT*			
FILE *PRINT TEMPLATE:FILE	(N S)->		
*INPUT TEMPLATE:FILE *SORT TEMPLATE:FILE	(NS)->		
SCREEN TE:FILE BUILD (#9.64)			
FILEBUILD COM:BUILD COMPO* BUILD:ENTRIES:FILE*	(NS)->		
INSTALL (#9.714) FILE	İ		
BUILD COM:BUILD COMPO* DUPLICATE RESOLUTION (#15	(N S C)-> 5.1)		
FILE TO BE CHECKED DUPLICATE:FILE FOR IN*	(N S C)->		
DINUM FIL:DINUM FILE * NEW PERSON (#200.032) ACCESSIBLE FILE	(N S C)-> (N S C)->		
LOCAL KEYWORD (#8984.1) ASSOCIATED FILE	(N S C)->		
LOCAL SYNONYM (#8984.3) ASSOCIATED FILE	(N S C)->		
LOCAL LOOKUP (#8984.4) NAME	(N S C)->	 	
	-		
		1.1 AUDIT USER	-> NEW PERSON
		MENU OPTION US* v PROTOCOL or OP*	-> OPTION
	 -	 	-> PROTOCOL

File/Package(Cont):		Date: SEP 8,1994	
FILE (#) POINTER FIELD		(#) FILE POINTER FIELD	FILE POINTED TO
L=Laygo S *=Truncated	=File not in set m=Multiple	N=Normal Ref. v=Variable F	C=Xref. Pointer
		1.11 ARCHIVAL A* FILE ARCHIVER SELECTOR PURGER USER PERFORMIN* DESTINATION FI*	-> FILE -> NEW PERSON -> NEW PERSON -> NEW PERSON -> NEW PERSON
	 -	1.12 FILEGRAM H* FILE MESSAGE	· ·
NEW PERSON (#200) PREFERRED EDITOR	. (N S) ->	1.2 ALTERNATE E*	
SQLI_TABLE (#1.5215) T_SCHEMA	(N L)->	1.521 SQLI_SCHE*	
SQLI_DOMAIN (#1.5212) DM_DATA_TYPE SQLI_KEY_FORMAT (#1.52 KF_DATA_TYPE SQLI_OUTPUT_FORMAT (#1 OF_DATA_TYPE	(N C)-> 5214)	1.5211 SQLI_DAT* D_OUTPUT_FORMAT	 ->SQLI_OUTPUT_FO*
SQLI_TABLE_ELEMENT (#1 E_DOMAIN		1.5212 SQLI_DOM* DM_DATA_TYPE DM_TABLE DM_OUTPUT_FORM*	 -> SQLI_DATA_TYPE -> SQLI_TABLE ->SQLI_OUTPUT_FO*
SQLI_PRIMARY_KEY (#1.5 P_KEY_FORMAT		1.5213 SQLI_KEY* KF_DATA_TYPE	 -> SQLI_DATA_TYPE
SQLI_DATA_TYPE (#1.521 D_OUTPUT_FORMAT SQLI_DOMAIN (#1.5212) DM_OUTPUT_FORMAT SQLI_COLUMN (#1.5217) C_OUTPUT_FORMAT	(N)->	1.5214 SQLI_OUT* OF_DATA_TYPE	-> SQLI_DATA_TYPE

```
SQLI_DOMAIN (#1.5212)
 DM_TABLE .... (N C )->
                                     1.5215 SQLI_TAB*
SQLI_TABLE (#1.5215)
 T_MASTER_TABLE ...... (N C )->
                                                     -> SQLI_SCHEMA
                                      T_SCHEMA
SQLI_TABLE_ELEMENT (#1.5216)
 E_TABLE ..... (N C )->
                                    T_MASTER_TABLE |-> SQLI_TABLE
SQLI_COLUMN (#1.5217)
 C_TABLE_ELEMENT ..... (N C )->
                                     1.5216 SQLI_TAB*
SQLI_PRIMARY_KEY (#1.5218)
                                      E_DOMAIN -> SQLI_DOMAIN
 P_TBL_ELEMENT ..... (N C )->
SQLI_FOREIGN_KEY (#1.5219)
                                    E_TABLE -> SQLI_TABLE
 F_TBL_ELEMENT ..... (N C )->
SQLI_COLUMN (#1.5217)
 C_PARENT ..... (N C )-> | 1.5217 SQLI_COL*
SQLI_PRIMARY_KEY (#1.5218)
 P_COLUMN ..... (N C )->
                                      C_TABLE_ELEMENT | -> SQLI_TABLE_ELE*
SQLI_FOREIGN_KEY (#1.5219)
 F_CLM_ELEMENT .... (N )->
                                      C PARENT
                                                       -> SQLI_COLUMN
                                      C_OUTPUT_FORMAT | ->SQLI_OUTPUT_FO*
SQLI_FOREIGN_KEY (#1.5219)
 F_PK_ELEMENT .... (N )->
                                    1.5218 SQLI_PRI*
                                      P_TBL_ELEMENT |->SQLI_TABLE_ELE*
P_COLUMN |-> SQLI_COLUMN
P_KEY_FORMAT |->SQLI_KEY_FORMAT
                                     1.5219 SQLI_FOR* |
                                      F_TBL_ELEMENT |->SQLI_TABLE_ELE*
F_PK_ELEMENT |->SQLI_PRIMARY_K*
F_CLM_ELEMENT |-> SQLI_COLUMN
                                     ______
SQLI_ERROR_LOG (#1.52192)
                                    | 1.52191 SQLI_ER*
 ERROR ..... (N C L)->
                                     1.52192 SQLI_ER* |
                                    ERROR -> SQLI_ERROR_TE*
```

Pointer Map

Globals

VA FileMan's globals are listed below:

- $^{\text{DD}}$
- ^DDA
- $^{\text{DI}}$
- ^DIA
- ^DIAR
- ^DIBT
- ^DIC
- $^{\text{DIE}}$
- ^DIPT
- ^DIST
- ^DISV
- ^DIZ
- ^DMSQ
- ^DOPT
- ^DOSV
- $^{\text{TMP}}$
- ^UTILITY
- ^%ZOSF

The ^UTILITYand ^TMP globals are temporary globals used and then killed by many VA FileMan options. The ^%ZOSF global is used by the Screen Editor and ScreenMan. If VA FileMan is used with Kernel, nodes in ^%ZOSF are set up during Kernel's installation.



For details about setting up the ^%ZOSF nodes at stand-alone sites, please refer to the VA FileMan Installation Guide.

There is a supported entry point to the ^DD global: ^DD("DD"). Its use is explained in the "X ^DD("DD")—Another Way to Convert Dates" topic in the "Date/Time Utilities" section found in the "Classic FileMan" chapter (listed by category) in the "Major APIs" section of the *VA FileMan Programmer Manual*.



For specific information on ^%DT, please refer to the "^%DT" topic in the "Classic FileMan API" chapter in the "Major APIs" section of the *VA FileMan Programmer Manual*.

 $^{\wedge}\mathrm{DD}("VERSION")$ can be read to get the version number of the VA FileMan package that exists in the system.

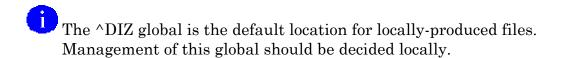
Global Journaling, Translation, and Replication

This section contains recommendations for journaling, translating, and replicating VA FileMan globals. Translation is called "impliciting" when running M/SQL. Sites using MSM should see VA's "486 Cookbook" for current recommendations; do *not* use the information here.

Journaling

Journaling is recommended for the following globals:

- $^{\text{DD}}$
- DI
- ^DIBT
- ^DIC
- ^DIE
- ^DIPT
- ^DIST
- ^DIZ





 $oldsymbol{\Delta}$ Do not journal (translation is optional) the ^DISV global.

Translation

Translation is recommended for the following globals:

- ^DDA
- ^DIA
- ^DIBT
- ^DIC
- $^{\text{DIZ}}$



The ^DIZ global is the default location for locally-produced files. Management of this global should be decided locally.

Replication

Replication is recommended for the following globals:

- $^{\text{DD}}$
- ^DI
- ^DIAR
- ^DIE
- ^DIPT
- ^DIST
- ^DMSQ
- ^DOPT

Mapping Routines (DSM for OpenVMS)

Routine mapping is at the discretion of the systems manager. The RTHIST routines provide a method for each site to determine the extent to which certain routines are utilized.

The following list is provided as a recommendation only:

In the MGR Account:

```
%DT, %DTC, %RCR
```

In the **VAH Account**:

```
DDBR*
DDIOL
DDS, DDS0*, DDS1*, DDSCOM, DDSR*, DDSU
DDW4, DDW5, DDW6, DDWT1
DIAC, DIALOG*
DIC, DIC0, DIC1*, DIC2, DIC3
DICA, DICA1, DICA2, DICA3
DICD
DICF*
DICL*
DICM*
DICN*
DICQ*
DICR, DICRW
DICU*
DIE, DIE0, DIE1, DIE2, DIE3, DIE9, DIE17
DIED
DIEF*
DIEH*
DIEQ*
DIEV*
DIK, DIK1, DIKC, DIKC1, DIKC2, DIKCU, DIKCU1, DIKCU2
DIL*
DIO*
DIP, DIP0, DIP1*, DIP2, DIP21, DIP22, DIP3*, DIP4, DIP5
DIQG, DIQGQ, DIQGU*
DIW*
DIR, DIR0, DIR01, DIR1, DIR2, DIR3, DIRQ
```



A DIEZ*, DIFRO*, DIKZ*, DIOZ*, DIPZ* must *not* be mapped.

Software Product Security

VA FileMan is the database management system for VISTA. As such, it provides security on a file, field, and template level. This security is based on a string of characters stored in the local variable DUZ(0). You can find the details of the data security system imposed by VA FileMan in the VA FileMan Advanced User Manual. The security mechanisms described there apply to the files and data sent with the VA FileMan package as well as to the files created by other application packages and by users.

For specific information on VA FileMan's data security, please refer to the "Data Security" chapter in the "Security" section of the VA FileMan Advanced User Manual.

When used with Kernel, other types of access control are available. Kernel's Signon/Security component is described in the *Kernel Systems Manual*. If Kernel's File Access Security system has been implemented on your system, you can use it to control user access to files.

When you use VA FileMan within the Kernel's menu system, you are subject to the Kernel's security requirements:

- You must enter correct Access and Verify Codes.
- You can only use menus and options to which you have been granted access.
- You must have the proper keys to use certain locked options.

The VA FileMan menus are found on the DIUSER option. This option is usually located on the EVE menu option distributed with Kernel.

To see a diagram of the complete menu tree for VA FileMan, please refer to the "Exported Options" section in this manual.

Security Management

There are *no special legal requirements* involved in the use of the VA FileMan product, nor does VA FileMan relieve users of any legal requirements.

Mail Groups and Alerts

VA FileMan does *not* make use of mail groups or alerts.

Remote Systems

VA FileMan does *not* transmit data to any remote system, facility, or database.

Interfacing

No non-VA products are embedded in or required by VA FileMan, other than those provided by the underlying operating systems.

Electronic Signatures

Electronic signatures are *not* used within VA FileMan.

Security Keys

VA FileMan options are locked with the security keys described below. The keys in the XU namespace are distributed by Kernel; however, they lock VA FileMan options. The two remaining keys are distributed by VA FileMan and are installed when DINIT is run:

XUAUDITING	This key is needed to access the Auditing menu or to run

any of the Auditing options.

XUFILEGRAM This key is needed to access the Filegram menu or to run

any of the Filegram options except the View Filegram

option, for which no key is required.

XUMGR This key is for users who act as site management staff. It

is required in order to access the VA FileMan

Management menu. It is also needed to access many

Kernel options.

XUPROGMODE This key is needed to access the SQLI Regenerate SQLI

Projection and Purge SQLI Data options.

XUSCREENMAN This key is needed to access the ScreenMan menu.

DDXP-DEFINE This key is needed to access the Export Tool's Define

Foreign File Format option.

DIEXTRACT This key is needed to access the Extract Data to FileMan

File menu.

File Security

Files with numbers less than two (2) belong to VA FileMan. In general, these files *cannot* be directly accessed. You can access them only through the menu options. Those users who are granted programmer access (DUZ(0)="@") can directly read and manipulate data in VA FileMan files. However, it is *strongly recommended* that changes to data in such files only be made through documented VA FileMan utilities.

References

The following directive specifies that VA FileMan routines and files should *not* be altered:

VHA Directive 10-93-142

Official Policies

Modification of any part of the VA FileMan software is *not permitted* as per VHA Directive 10-93-142.

Distribution of the VA FileMan software is unrestricted.

Software Product Security

Glossary

ANSI Standard MUMPS American National Standards Institute (ANSI) computer language used by VA FileMan. Also called M. The acronym MUMPS stands for Massachusetts General Hospital Utility

Multiprogramming System.

Archiving The storing of historical or little used data offline (often on

tape).

Auditing The monitoring and recording of computer use. VA FileMan

audits can log changes to data values in files and to the

structure of the file itself.

Browser An interactive application in VA FileMan that displays

ASCII text on a terminal that supports a scroll region. The

text can be in the form of a VA FileMan WORD-

PROCESSING-type field or sequential local or global array. The user is allowed to navigate freely within the document.

Callable Entry
Points

Places in a VA FileMan routine that can be called from an

application program.

Checksum Value A number computed for each routine in a package. The

number is used to verify that the routine is uncorrupted and unchanged. Any coding change to a routine will change its

checksum value.

Cross-reference In VA FileMan, an attribute of a field that identifies an

action to take place when the value of the field is changed. Often, the action is the placement of the field's value into an index. In Version 22.0 of VA FileMan, the INDEX file allows creation of indexes that contain more than one data field. Thus, they become an attribute of the file, rather than of a single field. The action described in the INDEX file entry

happens when any of the involved fields is changed.

Data Dictionary A data dictionary (DD) contains the definitions of a file's

elements (fields or data attributes), relationships to other

files, and structure or design.

Database Management System A collection of software that handles the storage, retrieval and updating of records in a database.

DBS Database Server: an Application Programmer Interface

(API) for VA FileMan that updates the database in a noninteractive mode. VA FileMan passes information that needs to be displayed to the user to the calling routine in arrays.

DBMS Database Management System.

Device A terminal, printer, modem or other type of hardware or

equipment associated with a computer. A Host file of an underlying operating system may be treated like a device in

that it can be written to (e.g., for spooling).

DHCP The Decentralized Hospital Computer Program, see

"V*IST***A**."

Direct Mode Utility An entry point into a routine that can only be called from

programmer mode, see "Callable Entry Points."

DSM for OpenVMS

The current name for VAX DSM(V6). One of the M operating

systems supported by VA FileMan.

Entry For VA FileMan, an instance of a file; a set of logically

related data in a file; a record.

Field In an entry, a specified area used for the value of a data

attribute. The data specifications of each VA FileMan field

are documented in the file's data dictionary.

File A set of related records (or entries) treated as a unit.

Filegrams A VA FileMan feature that stores file information in a

sequential format in preparation for archiving or for sending

it to a corresponding database in another computing

location.

Global In M, global may refer to a variable stored on disk ("global

variable") or the array to which the global variable may

belong ("global array").

Help Frames Online screens of documentation made possible by the

Kernel's Help Processor.

Impliciting Term used by M/SQL operating system for global

translation.

Init A step in the installation process that builds VA FileMan

files from a set of routines (the "init routines"). Shortened

form for "initialization."

Index A part of the data global whose subscripts are one or more

fields from a single record in the file, along with the internal

entry number (or numbers) that locate the record. An

ordered list of all or a subset of the records in the file used to

facilitate lookup and sorting.

INDEX File This file was introduced with Version 22.0 of VA FileMan.

Contains the information that describes an index on a file. Old-style index information is stored descendent from the description of the indexed field in the data dictionary. The INDEX file allows the creation of more complex indexes.

Journaling The capturing of changes to files in order to facilitate the

restoring of files from a known prior state.

Kernel A set of **V***IST***A** software utilities that function as an

intermediary between the host operating system and **V***IST***A** application packages (e.g., Laboratory, Pharmacy, IFCAP, etc.). Kernel provides a standard and consistent user and programmer interface between application packages and the

underlying M implementation.

Key A group of one or more fields that together uniquely

identifies a record in a file. Each key field must have a value,

and fields that make up a key must in combination be unique for all records in the file. VA FileMan enforces key

integrity.

Key Variable See "Package-wide Variable" below.

LAYGO Access A user's authorization to create a new entry when editing a

computer file. Learn As You GO: the ability to create new

entries.

MailMan

An electronic mail system (e-mail) that allows you to send messages to and receive them from other users via the computer. It is part of **V***IST***A**.

Mapping

See "Routine Mapping."

Operating System

A basic program that runs on the computer, controls the peripherals, allocates computing time to each user, and communicates with terminals. Some M implementations take over the functions of an operating system completely; others run on top of another host operating system.

Package

The set of programs, files, documentation, online Help, and installation procedures required for a given software application package identified by a unique namespace. Elements include routines, files, and file entries from the OPTION, KEY, HELP FRAME, BULLETIN, FUNCTION, SORT TEMPLATE, PRINT TEMPLATE, INPUT TEMPLATE, FORM, and BLOCK files. Packages are transported using VA FileMan's DIFROM routine, which creates initialization (init) routines to bundle the files and entries for export.

Package-wide Variable

For **V***ISTA*, a variable that, for a particular application package, has a standard and documented meaning. Some package-wide variables may need to be defined at all times during package use. Also called Key Variable.

Pointer Relationships

In VA FileMan, links between files that are created by use of the POINTER TO A FILE or VARIABLE-POINTER DATA TYPEs.

Programmer Access

The ability to utilize VA FileMan features that are reserved for application developers. Referred to as "having the at-sign (@)" because "@" is the DUZ(0) value that grants programmer access.

Programmer Mode

Entry into VA FileMan directly from the M prompt instead of from Kernel's menu system (e.g., by entering **D P^DI** at the M prompt).

Replication (of globals)

The practice of keeping and maintaining identical copies of the same global in different physical locations. Routine

A program or a sequence of instructions called by a program that may have some general or frequent use. M routines are groups of program lines that are saved, loaded, and called as a single unit via a specific name.

Routine Mapping

The placement of routines into main memory. Frequently used routines are mapped to reduce disk access and thereby increase efficiency.

SAC Exemption

An exception specifically granted by the Standards and Conventions Committee of the Programming Standards and Conventions requirements.

ScreenMan

A VA FileMan screen-oriented utility that supports creation, alteration, and presentation of screens for data editing and data display.

SDP space

Sequential **D**isk **P**rocessor space is an area on disk set aside for temporary storage of data during copying of the data. SDP is implemented by some M systems (e.g., DSM for OpenVMS).

Spacebar Return

The use of the key combination <SPACE><RET> at a prompt. VA FileMan retrieves the user's last response to that prompt.

Stand-alone

Referring to VA FileMan, the use of VA FileMan without the complete Kernel. The rest of Kernel adds functionality; however, VA FileMan can be used alone.

Template

A means of storing report formats, data entry formats, and sorted entry sequences. A template is a permanent place to store selected field specifications for use at a later time.

Translation (of globals)

The pointing to a physical disk storage location in another UCI for location of a global. Allows the same globals to be accessed from multiple UCIs.

VIST**A**

The Veterans Health Information Systems and Technology Architecture, within the Department of Veterans Affairs, is the component of the Veterans Health Administration that develops software and installs, maintains, and updates compatible computer systems in VA medical facilities. (Previously known as the Decentralized Hospital Computer Program [DHCP].)

Glossary

Index

Α

ALTERNATE EDITOR file, 32 ARCHIVAL ACTIVITY file, 32, 54 Archiving, 53 Assumptions About the Reader, ix AUDIT file, 32, 53

В

BLOCK file, 30, 49 BOOLEAN, SQLI DATA TYPE, 33 BROWSER, 39, 43

\mathbf{C}

Callable Entry Points, 5 CHARACTER, SQLI DATA TYPE, 33 COMPILED ROUTINE file, 31 Cross-references, 47

\mathbf{D}

Data Dictionary Listings, ix DATA TYPE file, 31 Database Integration Agreements, 57 Database Server, 5 DATE, SQLI DATA TYPE, 33 DBA Approvals and DBIAs, 57 DD AUDIT file, 31, 53 ^DD Global, 69 $^{\text{DD("OS")}}$, 55 DDXP-DEFINE, Security Key, 77 DESCRIPTION field, viii DESTINATION file, 29 DEVICE file, 3 DIALOG file, 31, 36 DIEXTRACT, Security Key, 77 DIFROM, 36 DINIT, 3, 36 DINZMGR, 55 DIPKINIT, 36 Direct Mode Utilities, 27

^DISV, 3 DISYS, 55, 61 DIUSER, 40 ^DIZ, 71, 72 Documentation Symbols, vii ^DOSV, 3 DSM for OpenVMS, 73 DTIME, 61 DUZ, 61 DUZ("LANG"), 61 DUZ(0), 61, 75

\mathbf{E}

Electronic Signatures, 76
Enter or Edit File Entries option, 15
Entry Points, 5
EXECUTABLE HELP field, viii
Export Tool, 77
Exported Options, 37
Exported PRINT templates, 29
External Relations, 55
Extract Tool, 53, 54

\mathbf{F}

File Description, 29
FILE file, 6, 31, 50
File List, 29
File Location, 29
File Security, 77
Filegram, 55
FILEGRAM ERROR LOG file, 32
FILEGRAM HISTORY file, 32
FOREIGN FORMAT file, 30
FORM file, 30, 49
FUNCTION file, 30

G

Global Journaling, 71 Global Location, 29 Global Replicating, 71 Global Replication, 72 Global Translation, 71, 72 Globals, 69 Glossary, 79

Η

Help at Prompts, viii
Help Online, viii
HELP PROMPT field, viii
Home Page, VA FileMan Home Page
Web Address, x
How To
Use this Manual, vii
How to Generate Technical
Information Online, viii

T

Impliciting, 71, 72
IMPORT TEMPLATE file, 30, 50
INDEX file, 29
Initialization, 3
INPUT TEMPLATE file, 30, 48
Inquire to File Entries Option, 18
Installation, vii
Installing Stand-alone VA FileMan, 55
INTEGER, SQLI DATA TYPE, 33
Interfacing, 76

J

Journaling, 71

K

Kernel, 55 KEY file, 29 Key Variables, 61

\mathbf{L}

LANGUAGE file, 31 List File Attributes option, viii, ix

M

Mail Groups and Alerts, 76 MailMan, 55 Manuals (related), ix
Mapping, Routine, 73
MEMO, SQLI DATA TYPE, 33
Menu Structure, 37
Modify File Attributes option, 12
MOMENT, SQLI DATA TYPE, 33
MUMPS OPERATING SYSTEM file, 31, 55, 61
MUMPS-type Cross-references, 47

N

NEW PERSON file, 55, 61 New-Style Cross-references, 29 NUMERIC, SQLI DATA TYPE, 33

0

Official Policies, 77
Online Documentation, viii
Online Technical Information, How to
Generate, viii
Options with Stand-alone VA
FileMan, 37
Orientation for VA FileMan Technical
Manual, vii

P

PACKAGE file, 21, 36, 55, 56 Package-wide Variables, 61 Pointer Map, 63 Pointer Relationships, 63 Preface, iii PRIMARY_KEY, SQLI DATA TYPE, 33 PRINT TEMPLATE file, 29, 47 Purging, 53

R

Reader, Assumptions About the, ix References, 77 Remote Systems, 76 Replicating, 71 Replication, 72

Routine Descriptions and Callable Routines, 5	Symbols Found in the Documentation vii	
Routine Mapping, 73		
RTHIST, 73	${f T}$	
S	TECHNICAL DESCRIPTION field, viii	
SAC Exemptions, 62	TIME, SQLI DATA TYPE, 33	
ScreenMan-specific Utilities, 27	^TMP, 69	
Search File Entries Option, 23	Translating, 71, 72	
Security, 75		
Security Keys, 76	U	
Security Management, 75	U, 61	
Software Product Security, 75	Use this Manual, How to, vii	
SORT TEMPLATE file, 30, 48	^UTILITY, 69	
SQLI DATA TYPE	011L111, 09	
BOOLEAN, 33	V	
CHARACTER, 33		
DATE, 33	VA FileMan Home Page Web Address	
INTEGER, 33	X	
MEMO, 33	VA FileMan with Kernel, 40	
MOMENT, 33	Variables, Key, 61	
NUMERIC, 33	Variables, Package-wide, 61	
PRIMARY_KEY, 33	VHA Directive 10-93-142, 5, 29, 77	
TIME, 33		
SQLI_COLUMN file, 35, 51	\mathbf{W}	
SQLI_DATA_TYPE file, 33	Web Page, VA FileMan Home Page	
SQLI_DOMAIN file, 33	Web Address, x	
SQLI_ERROR_LOG file, 36	Web Haarest, A	
SQLI_ERROR_TEXT file, 36	X	
SQLI_FOREIGN_KEY file, 35		
SQLI_KEY_FORMAT file, 34	XUAUDITING, Security Key, 76	
SQLI_KEY_WORD file, 32	XUFILEGRAM, Security Key, 76	
SQLI_OUTPUT_FORMAT file, 34	XUMGR, Security Key, 76	
SQLI_PRIMARY_KEY file, 35, 51	XUPROGMODE, Security Key, 76	
SQLI_SCHEMA file, 32	XUSCREENMAN, Security Key, 77	
SQLI_TABLE file, 34	77	
SQLI_TABLE_ELEMENT file, 33, 34,	${f Z}$	
35, 50	^%ZOSF, 55, 56, 69	
SQLI_TABLE-ELEMENT file, 35	%ZOSV, 20	
Stand-alone VA FileMan, 37	%ZOSV1, 20	

Index