FY 2018 GPRA/GPRAMA IDCS National Results

INDIAN HEALTH SERVICE (IHS) GPRA PERFORMANCE RESULTS

Introduction

Beginning with FY 2018, IHS clinical GPRA results are calculated from the Integrated Data Collection System(IDCS), a data mart within the National Data Warehouse (NDW) General Data Mart. Service unit/health program data is exported to the NDW by reporting sites for inclusion in GPRA results.

The measure logic is programmed centrally within the IDCS data mart and mimics the CRS measure logic, which is located here

Each clinical measure has two graphs:

- IHS national performance result and historical data
- IHS Area graphs comparing the current reporting year to the previous year for each of IHS's twelve Area Offices.
- FY 2018 National results include data from IHS, Tribal, and Urban Indian health programs (prior to FY 2018 urban results were posted separately).
- FY 2017 IDCS data is shown for informational use only. These are NOT the official 2017 results. Official 2017 data was reported via the Clinical Reporting System and are not shown in these charts.

Area Abbreviations

Abbreviation	Area
ALA	Alaska
ALB	Albuquerque
BEM	Bemidji
BIL	Billings
CAL	California
GPA	Great Plains
NAS	Nashville
NAV	Navajo
OKL	Oklahoma
PHO	Phoenix
POR	Portland
TUC	Tucson

Acronym Definitions

Acronym	Definition
NPIRS	National Patient Information Registrations System
NDW	National Data Warehouse
IDCS	Integrated Data Collection System
AI/AN	American Indian/Alaska Native
A1c	Hemoglobin A1c
BMI	Body Mass Index
ВР	Blood Pressure
CHD	Coronary Heart Disease
CVD	Cardiovascular Disease
DV/IPV	Domestic Violence/Intimate Partner Violence
НР	Healthy People
IHD	Ischemic Heart Disease
LDL	Low Density Lipoprotein
MH	Million Hearts
HIV	Human Immunodeficiency Virus
SBIRT	Screening, Brief Intervention, & Referral to Treatment

GPRA 2018 Results Summary

Of the 26 measures that IHS/Tribal/Urban programs reported in FY 2018:

- 21 measures met or exceeded FY 2018 targets
- 4 measures did not meet FY 2018 targets
- 1 measure was new in FY 2018 and had a baseline target
- The IPV/DV GPRAMA measure did not meet the 2018

FY 2018 IHS/Tribal/Urban Results

Met (22 Measures)

 Diabetes: Controlled BP <140/90 	 Mammography
Diabetes: Statin Therapy	Universal Alcohol Screening
Diabetes: Nephropathy Assessed	• SBIRT
Diabetes Good Glycemic Control	 Depression Screening 18+
Dental: General Access	 Depression Screening 12-17 yrs*
Dental: Sealants	Controlling High Blood Pressure (MH)
Dental: Topical Fluorides	Childhood Weight Control
 Influenza Vaccinations 6mo – 17yrs 	CVD Statin Therapy
Influenza Vaccinations 18+	HIV Screen Ever
 Adult Immunizations (Baseline target) 	Breastfeeding Rates
Cervical Cancer (Pap) Screening	Tobacco Cessation

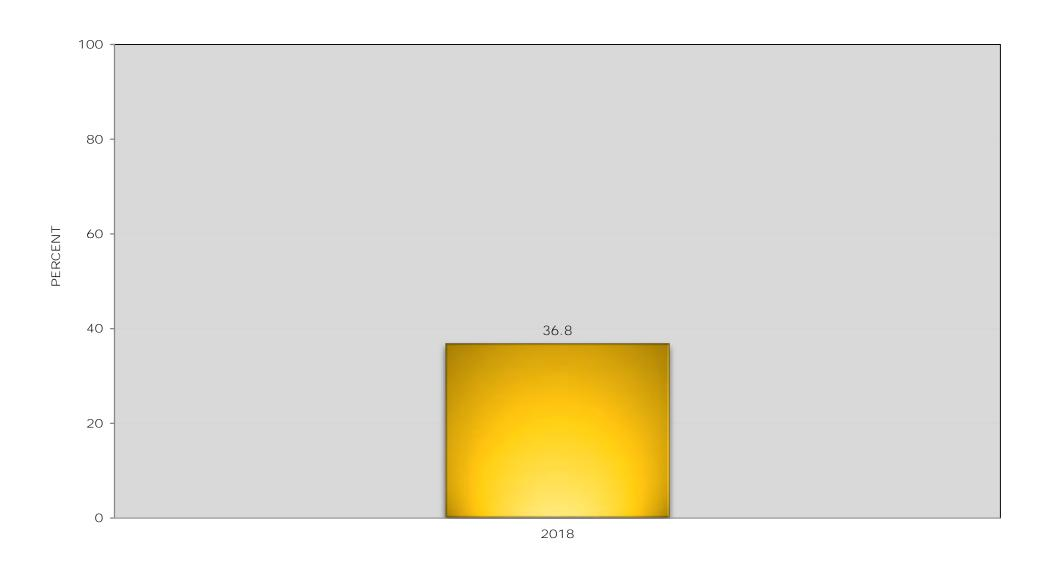
FY 2018 IHS/Tribal Results

Not Met (4 measures):

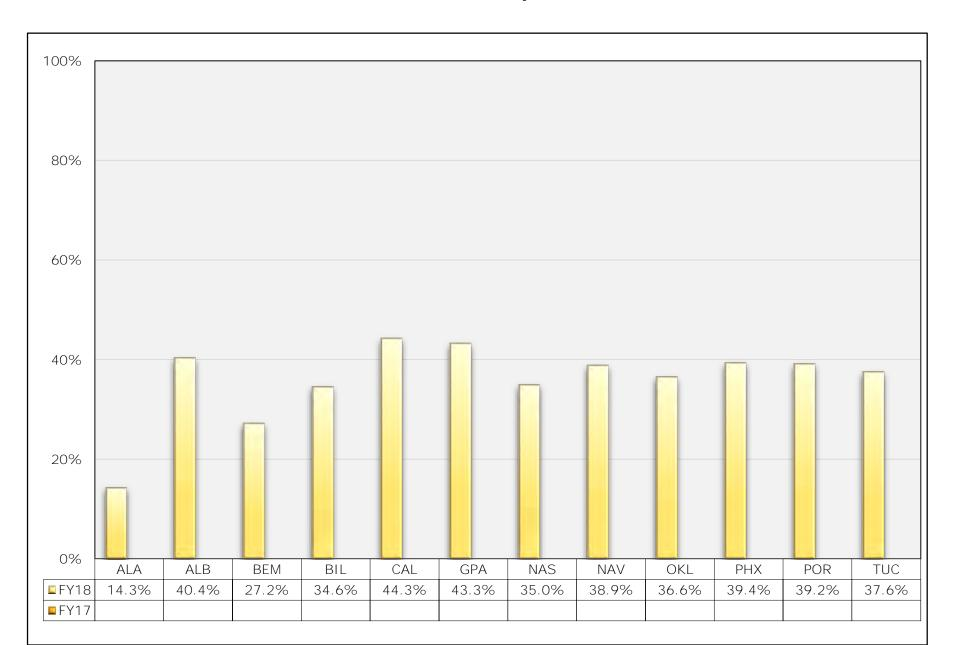
- Diabetes: Retinopathy Exam
- Childhood Immunizations
- Colorectal Cancer Screening
- IPV/DV Screening

Diabetes: Good Glycemic Control

AI/AN patients with diabetes who have maintained Good A1c control (<8) during the past year.

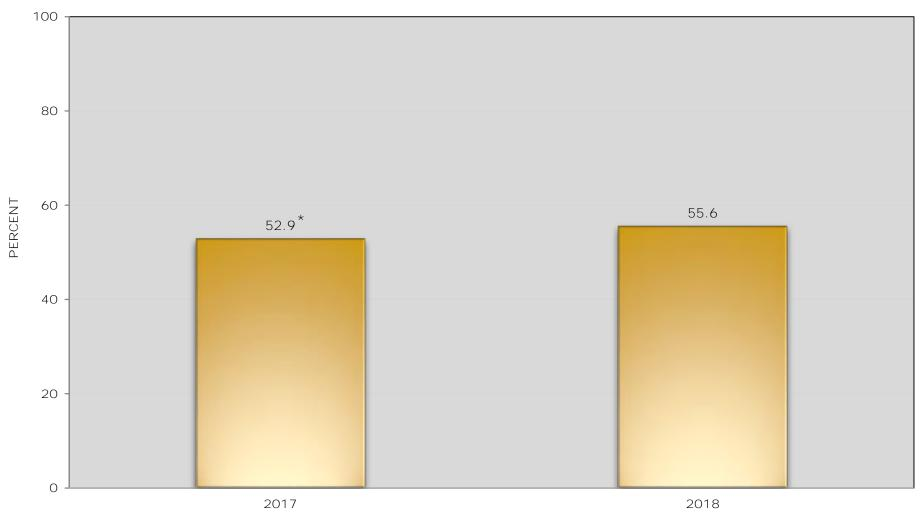


Diabetes: Good Glycemic Control



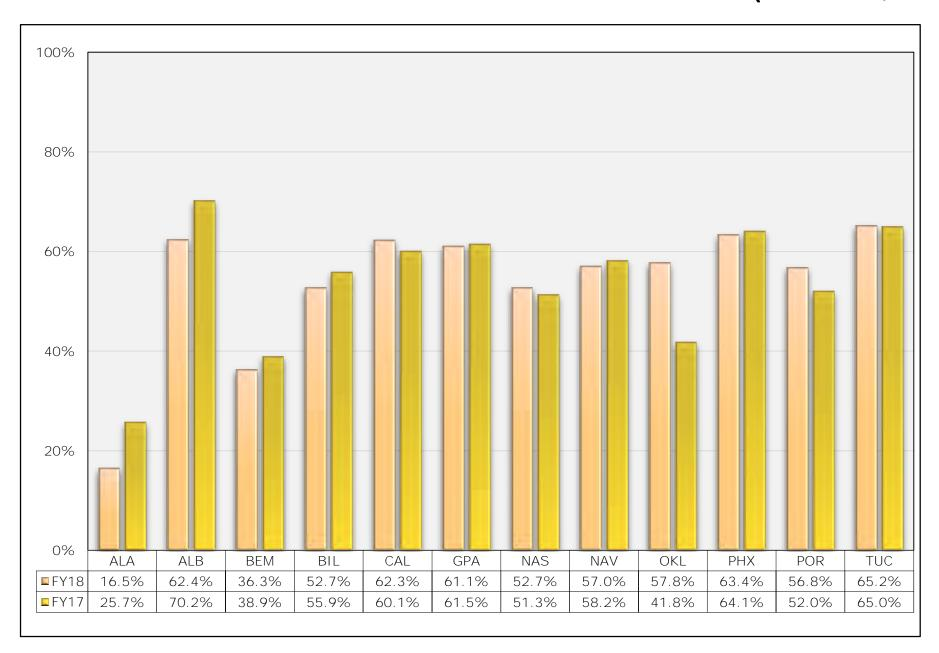
Diabetes: Blood Pressure Control

AI/AN patients with diabetes who have maintained BP control (<140/90) during the past year.



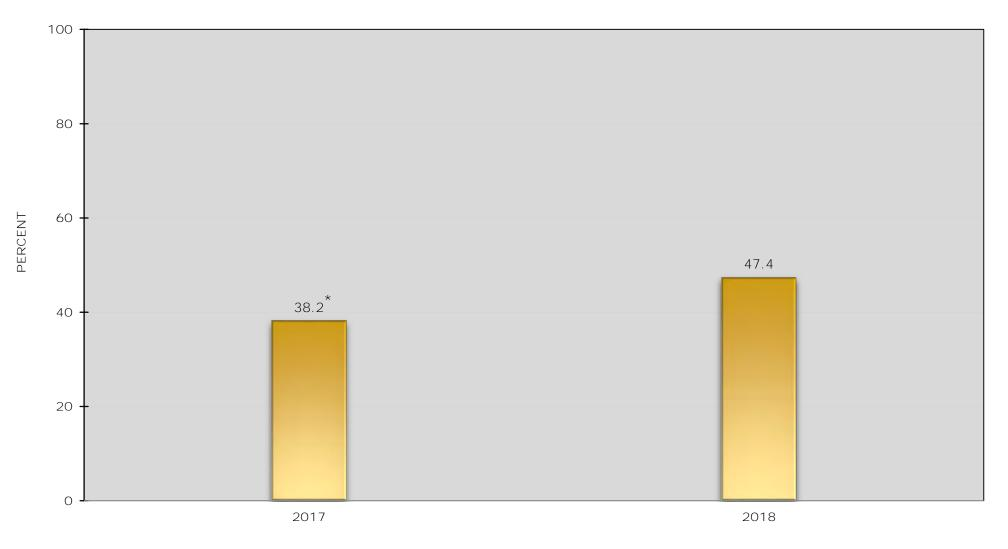
*FY 2017 IDCS result is for informational use only. Official FY 2017 results were reported through CRS and are not shown here.

Diabetes: Blood Pressure Control (<140/90)



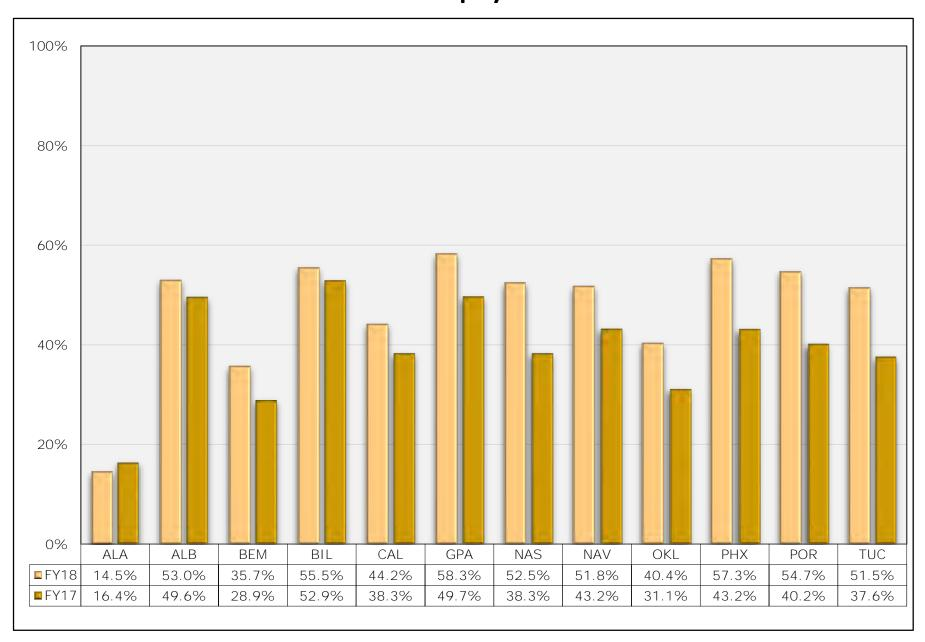
Diabetes: Statin Therapy to Prevent Cardiovascular Disease Risk

AI/AN patients with diabetes who are statin therapy users or receive a prescription for statin therapy during the report period.



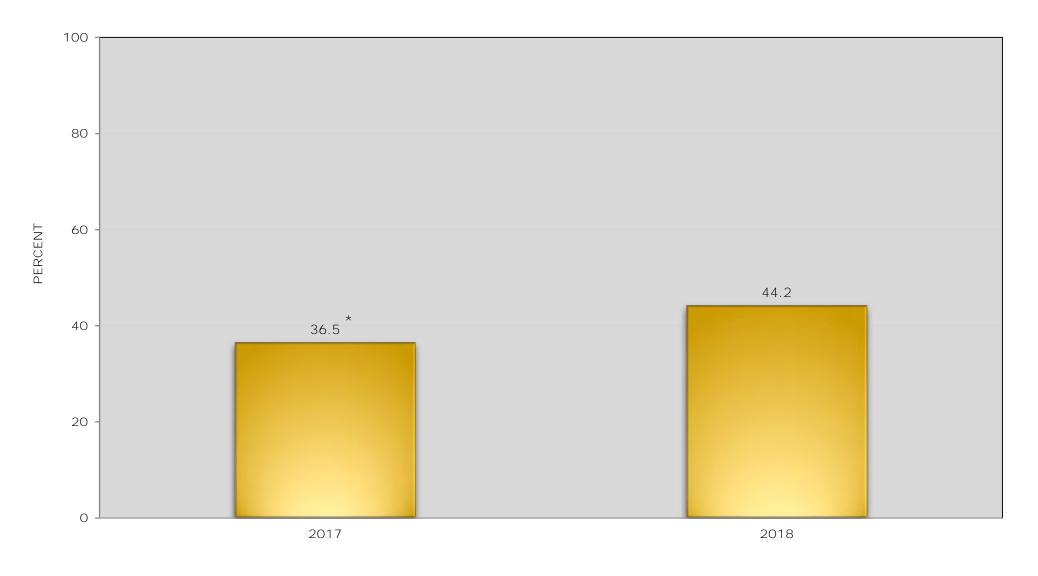
*FY 2017 IDCS result is for informational use only. Official FY 2017 results were reported through CRS and are not shown here.

Diabetes: Statin Therapy to Prevent CVD Risk



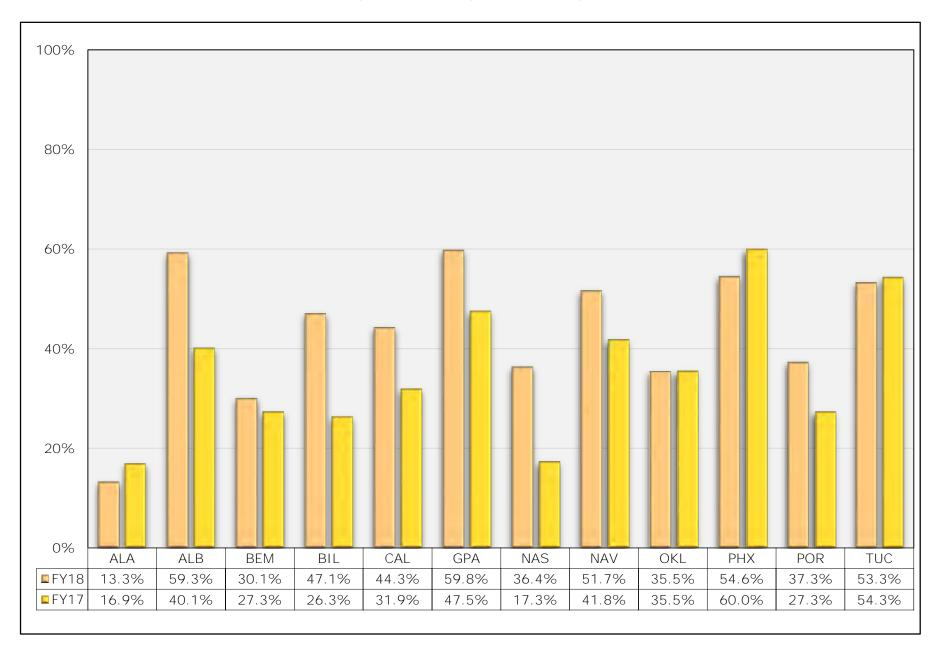
Diabetes: Nephropathy Assessment

AI/AN patients with diabetes who have been assessed for nephropathy within the past year.

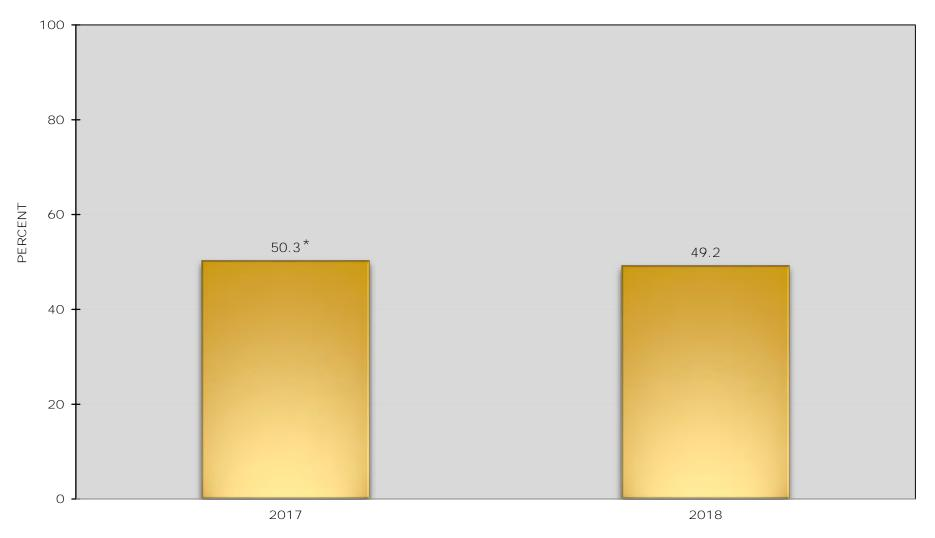


*FY 2017 IDCS result is for informational use only. Official FY 2017 results were reported through CRS and are not shown here.

Diabetes: Nephropathy Assessment

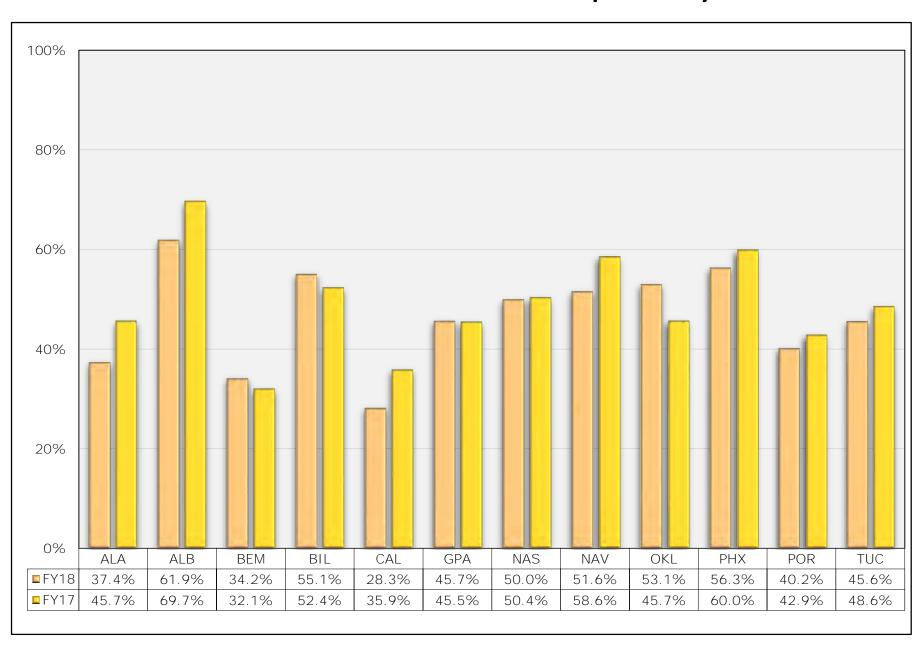


Diabetes: Retinopathy
AI/AN patients with diabetes who have been assessed for retinopathy within the past year.



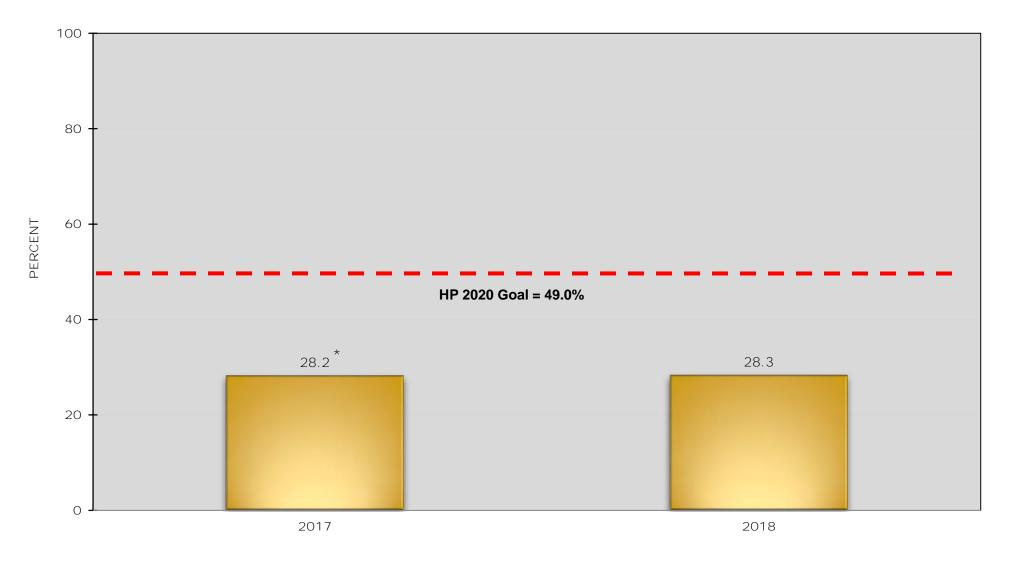
*FY 2017 IDCS result is for informational use only. Official FY 2017 results were reported through CRS and are not shown here.

Diabetes: Retinopathy



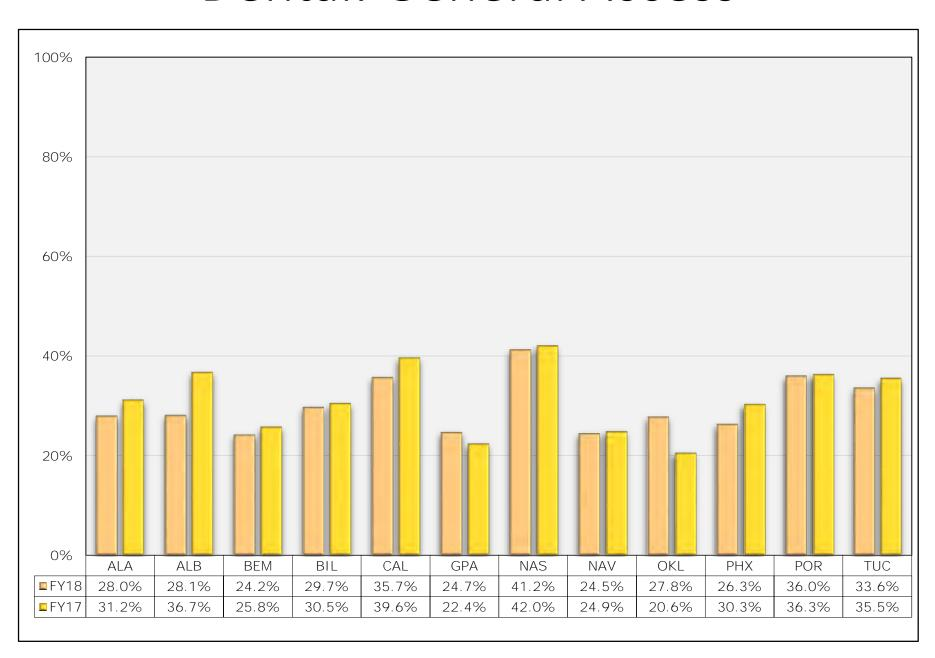
Dental: General Access

Al/AN patients who have received dental services within the past year.



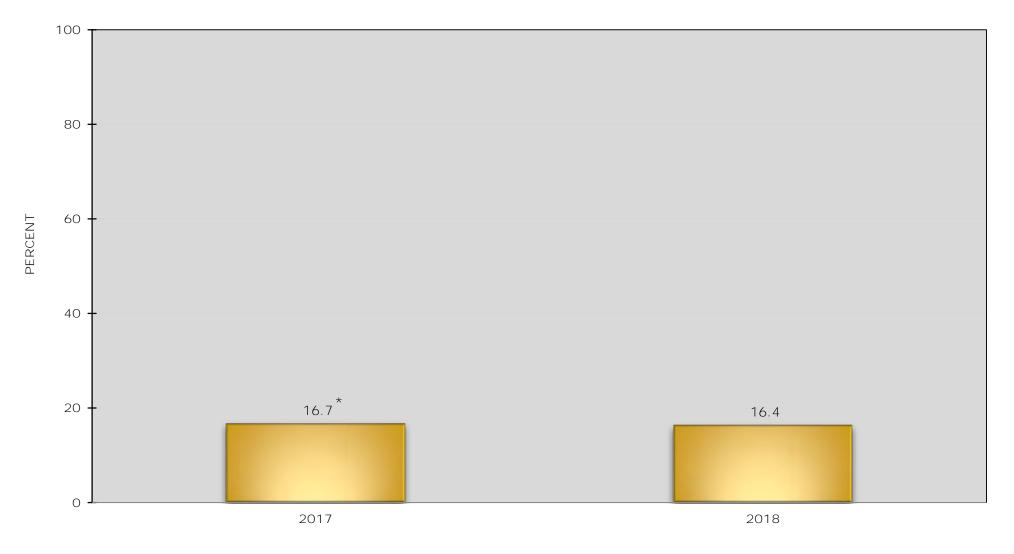
^{*}FY 2017 IDCS result is for informational use only. Official FY 2017 results were reported through CRS and are not shown here.

Dental: General Access



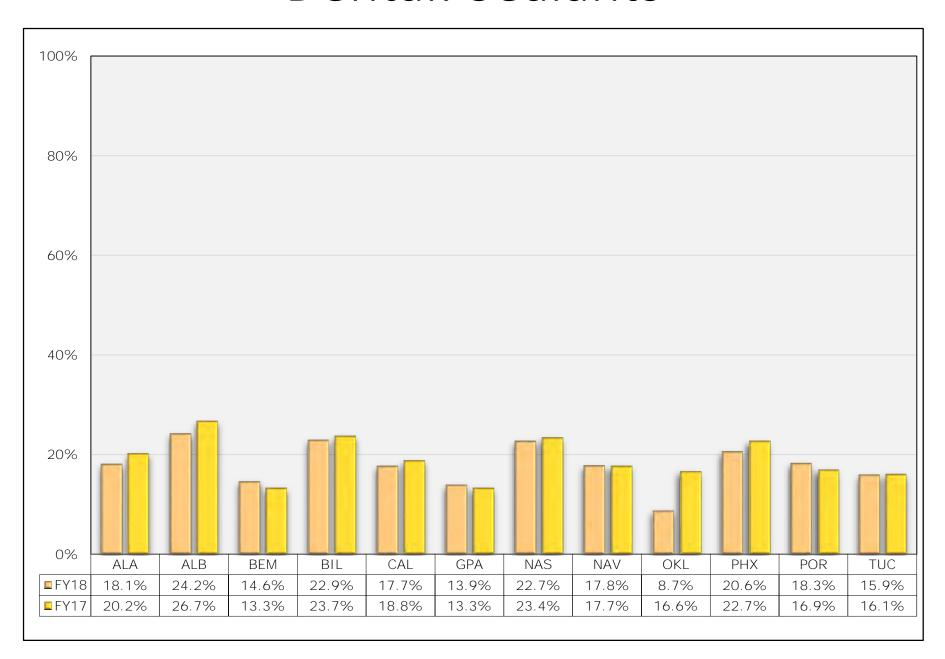
Dental: Sealants

Al/AN children with intact dental sealants.



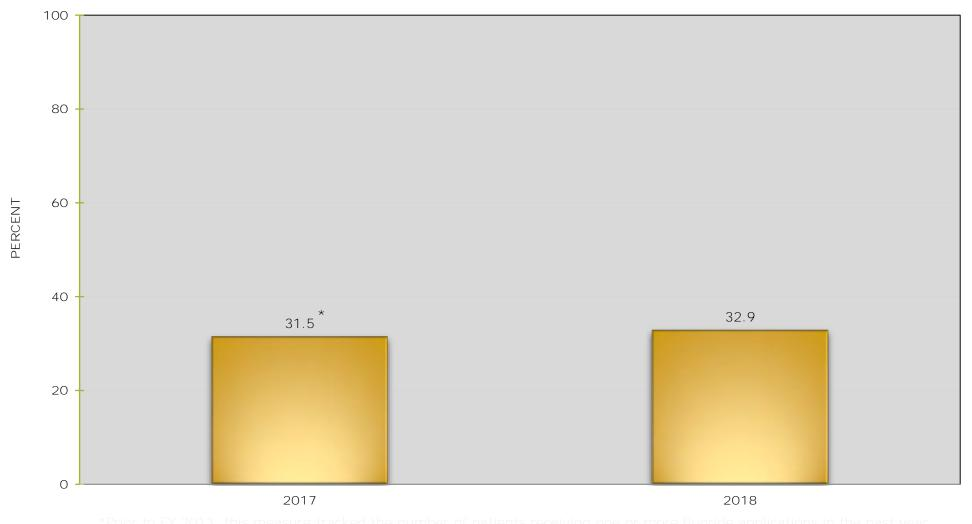
*FY 2017 IDCS result is for informational use only. Official FY 2017 results were reported through CRS and are not shown here.

Dental: Sealants



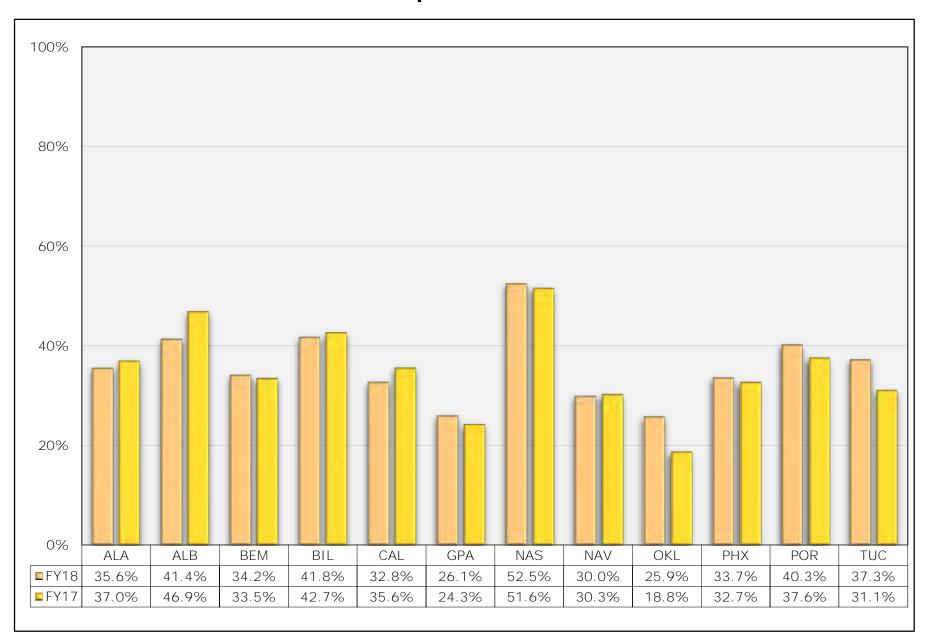
Dental: Topical Fluorides

Al/AN children with at least one topical fluoride treatment within the past year.



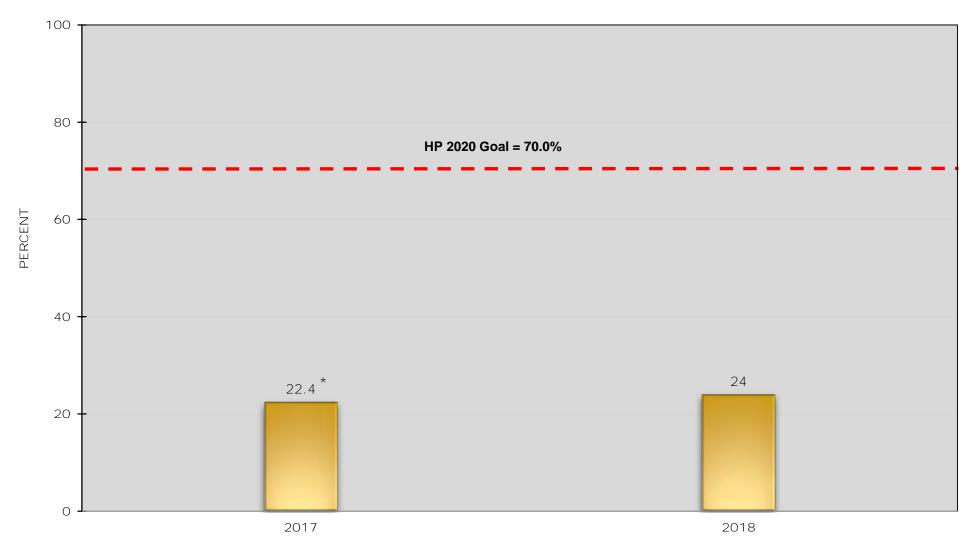
*FY 2017 IDCS result is for informational use only. Official FY 2017 results were reported through CRS and are not shown here.

Dental: Topical Fluorides



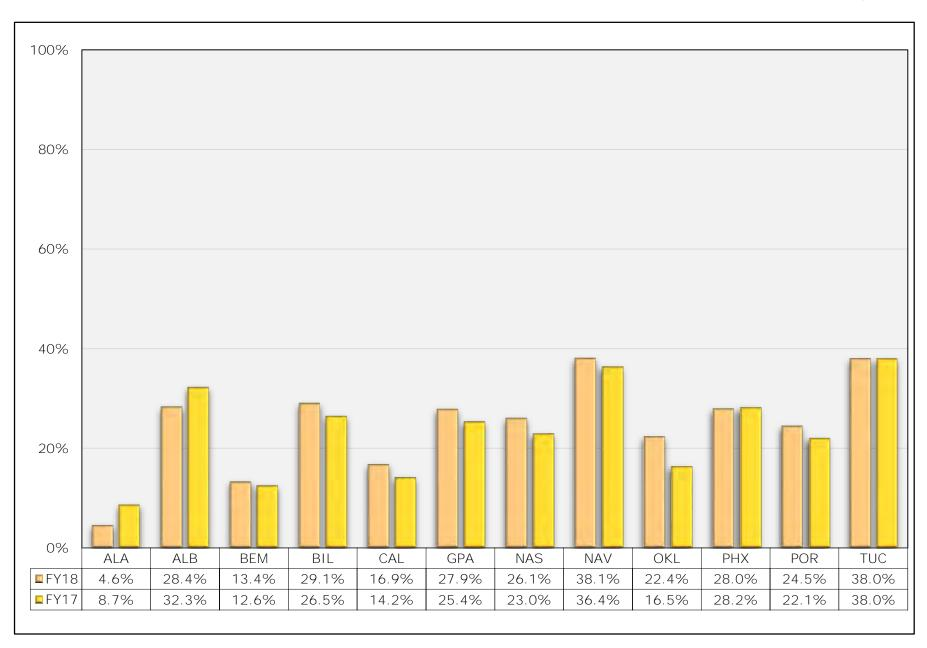
Immunizations: Influenza 6mo - 17yrs

Al/AN patients (ages 6 months to 17 years) who have received the influenza vaccine within the past year.



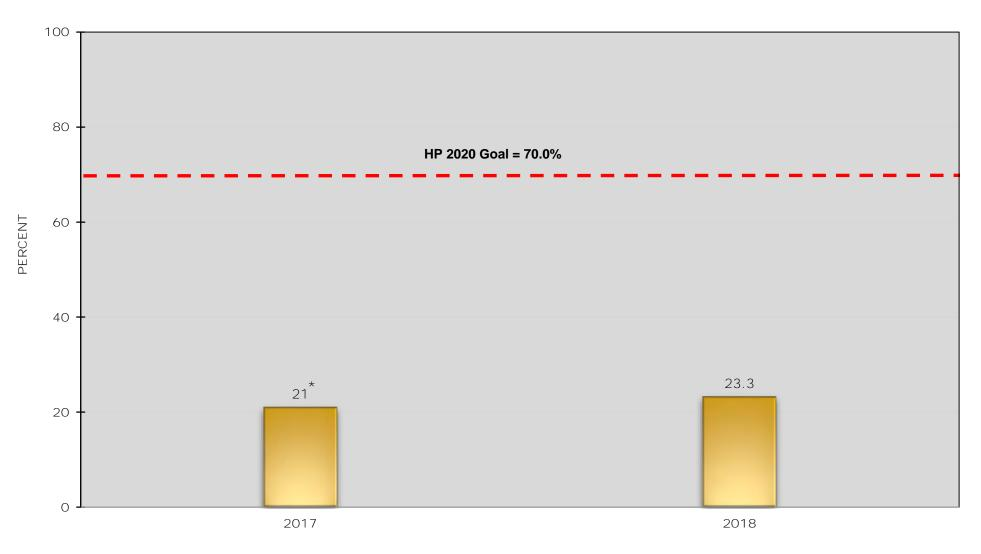
^{*}FY 2017 IDCS result is for informational use only. Official FY 2017 results were reported through CRS and are not shown here.

Immunizations: Influenza 6mo – 17yr



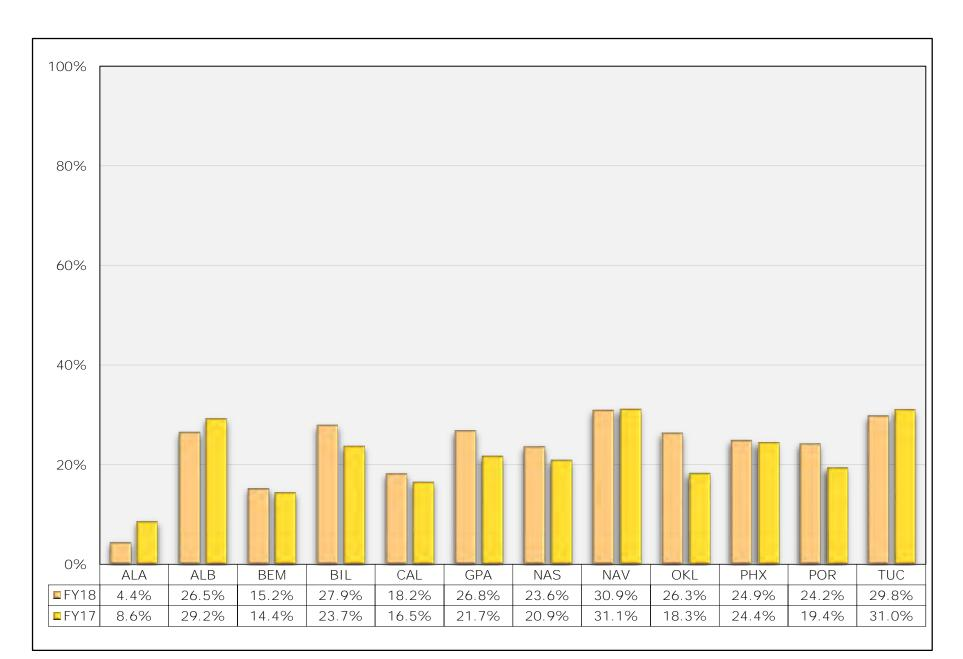
Immunizations: Influenza 18+

AI/AN patients (ages 18+) who have received the influenza vaccine within the past year.



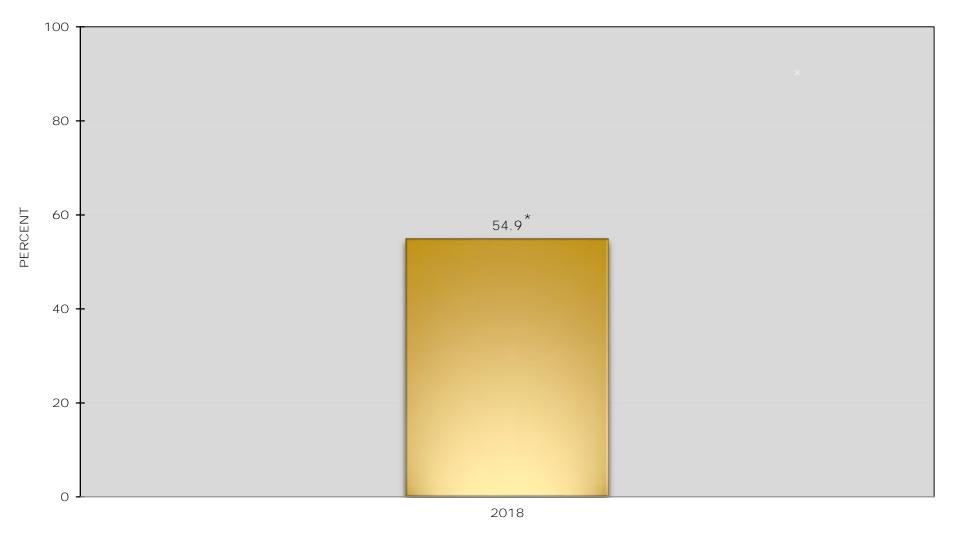
*FY 2017 IDCS result is for informational use only. Official FY 2017 results were reported through CRS and are not shown here.

Immunizations: Influenza 18+

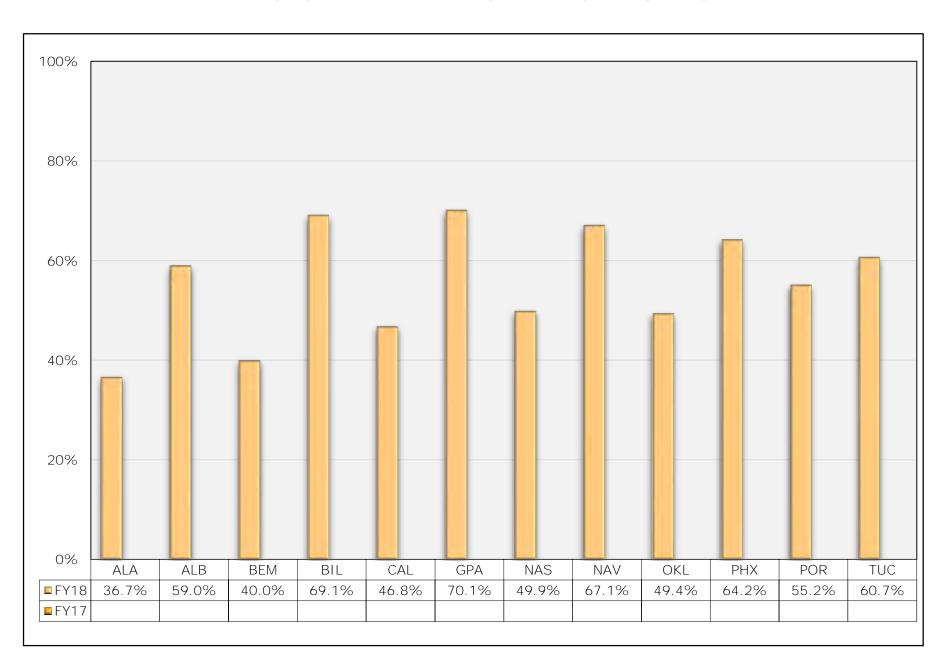


Immunizations: Adult Immunizations

AI/AN patients (age 19+) who have received all age-appropriate immunization combinations.

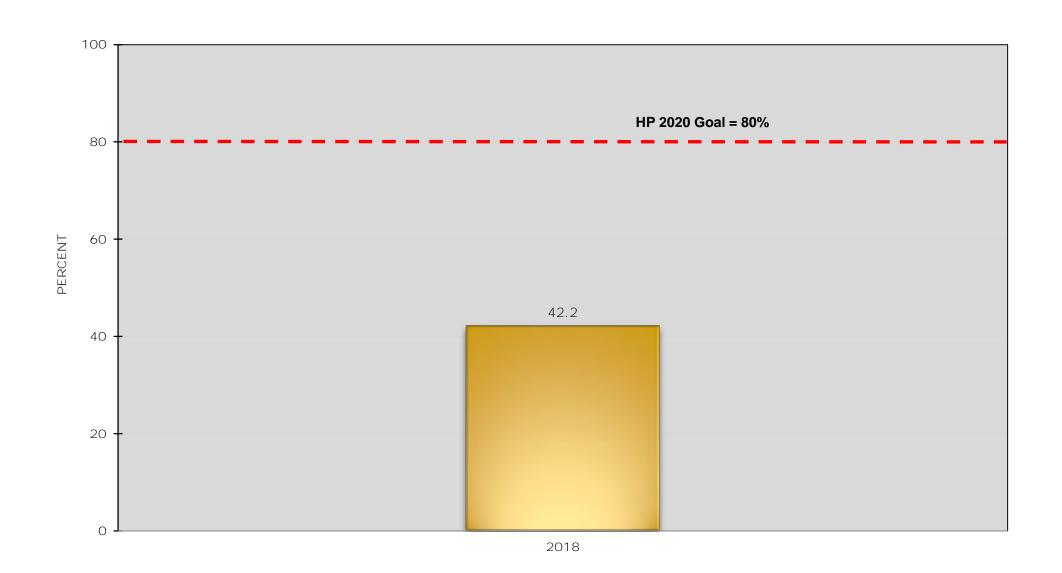


Adult Immunizations

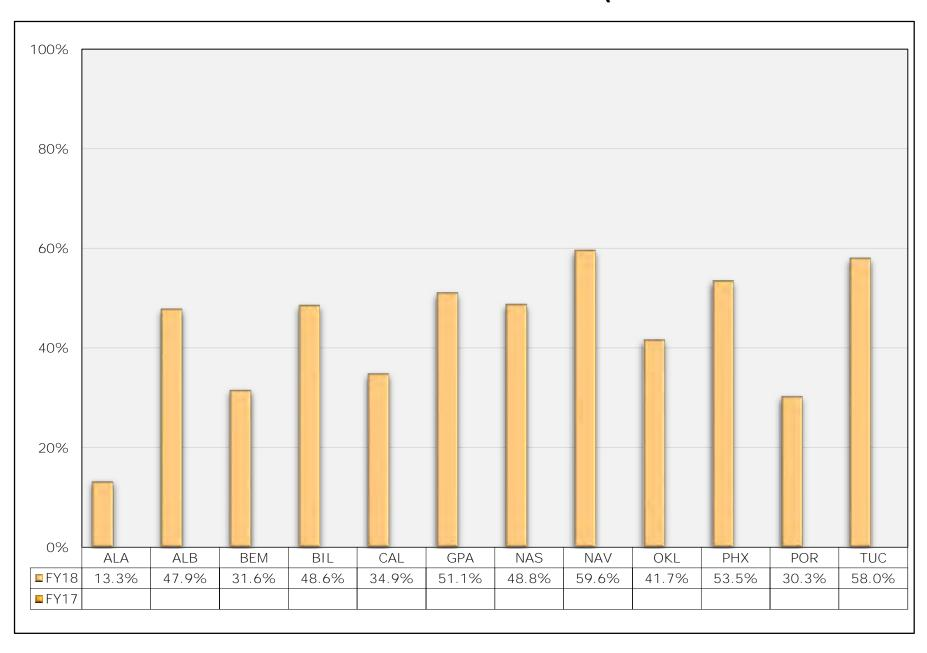


Immunizations: Childhood (19-35 months)

AI/AN patients (age 19-35 months) who have received the combined childhood vaccination series (4:3:1:3*:3:1:4).

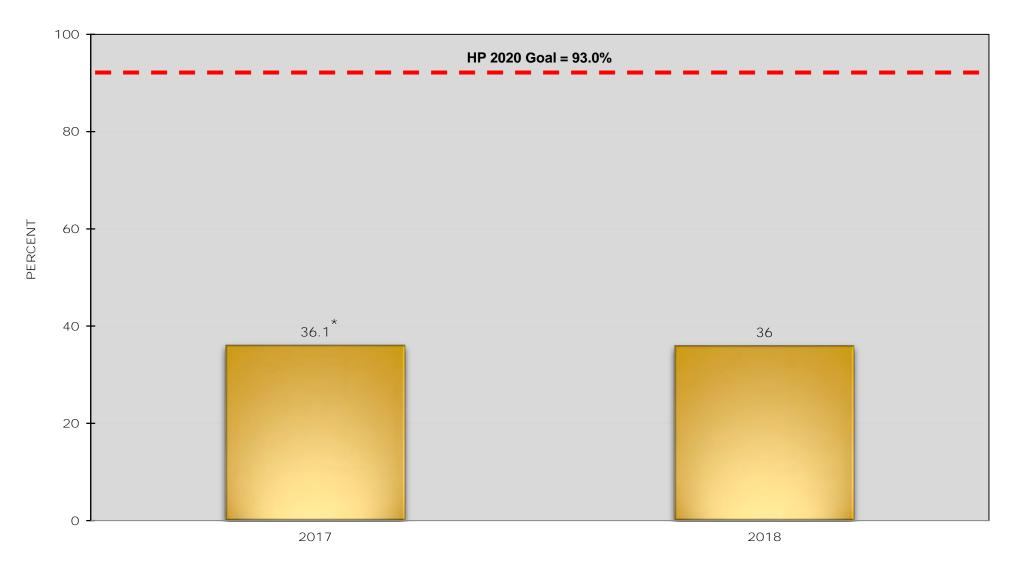


Immunizations: Childhood (19-35 months)



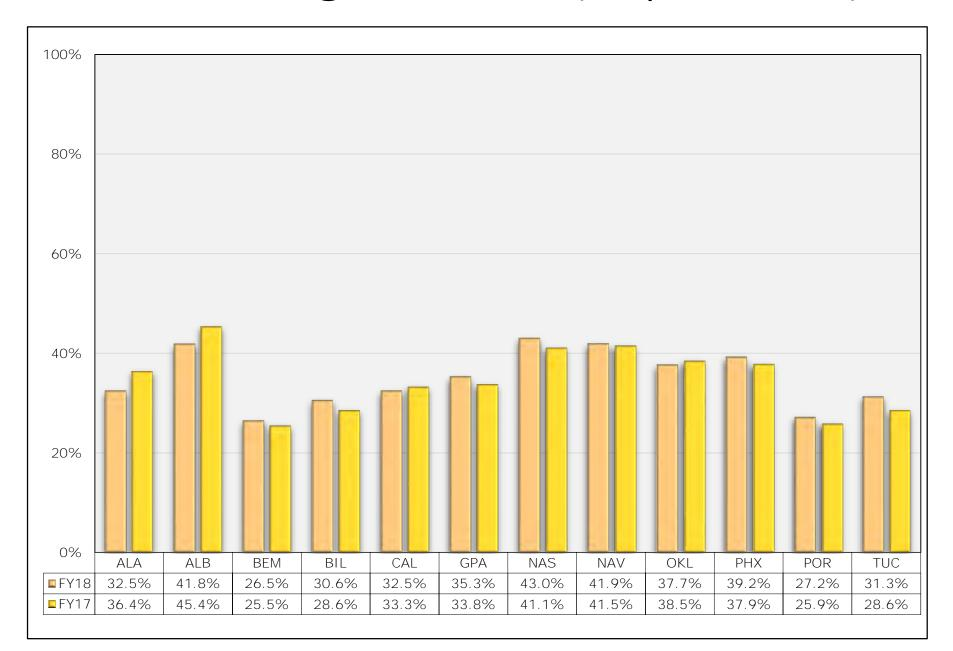
Cancer Screening: Cervical (Pap Screen)

AI/AN women age 24-64 who have received a Pap screen within the previous three years, or age 30-64 years with a Pap screen in the past three years or a Pap Screen and an HPV DNA in the past five years.



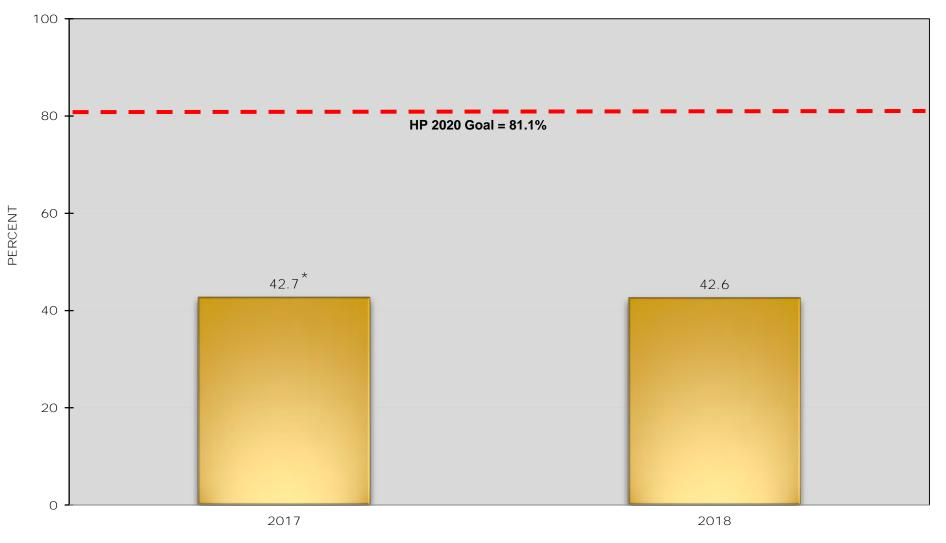
*FY 2017 IDCS result is for informational use only. Official FY 2017 results were reported through CRS and are not shown here.

Cancer Screening: Cervical (Pap Screen)



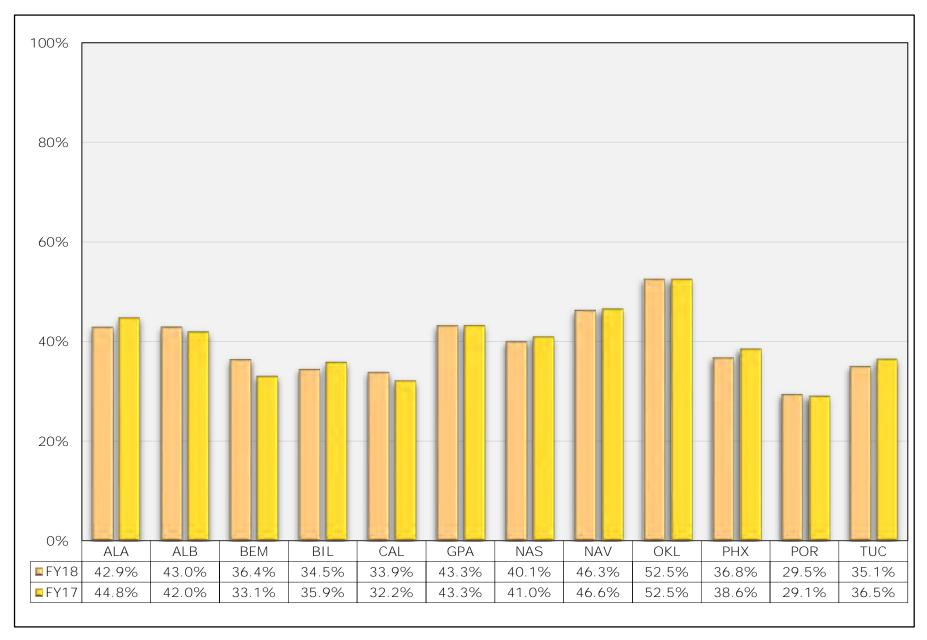
Cancer Screening: Breast (Mammography)

AI/AN women (age 52-64) who have received mammography screening within the previous two years.



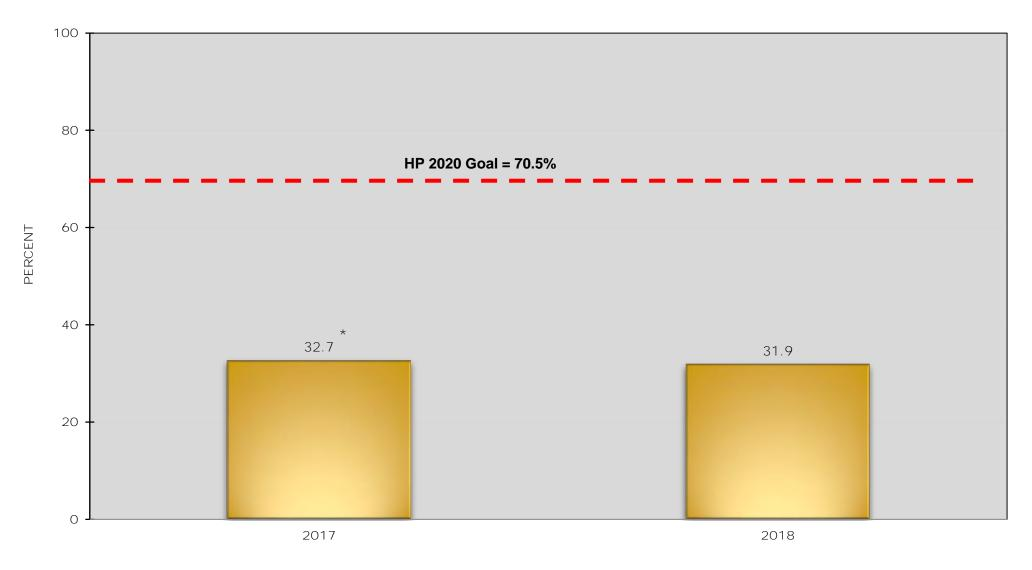
*FY 2017 IDCS result is for informational use only. Official FY 2017 results were reported through CRS and are not shown here.

Cancer Screening: Breast (Mammography)



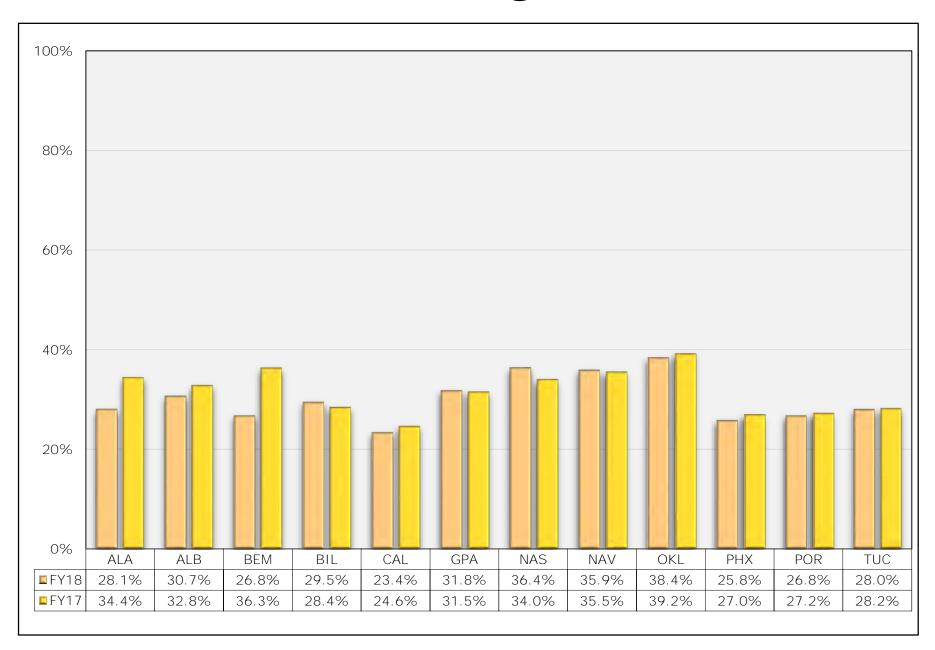
Cancer Screening: Colorectal

AI/AN patients ages 50-75 who have received appropriate Colorectal Cancer Screening.



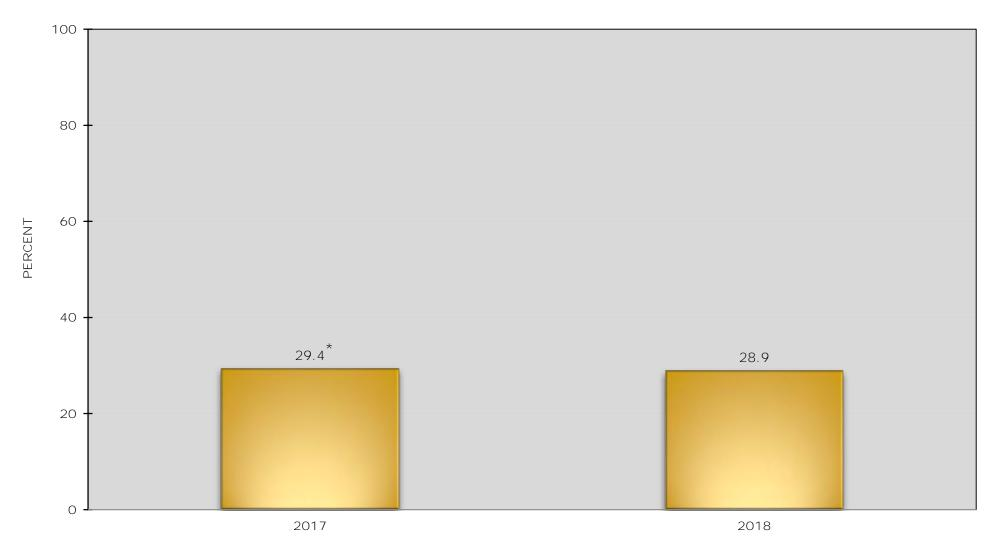
*FY 2017 IDCS result is for informational use only. Official FY 2017 results were reported through CRS and are not shown here.

Cancer Screening: Colorectal



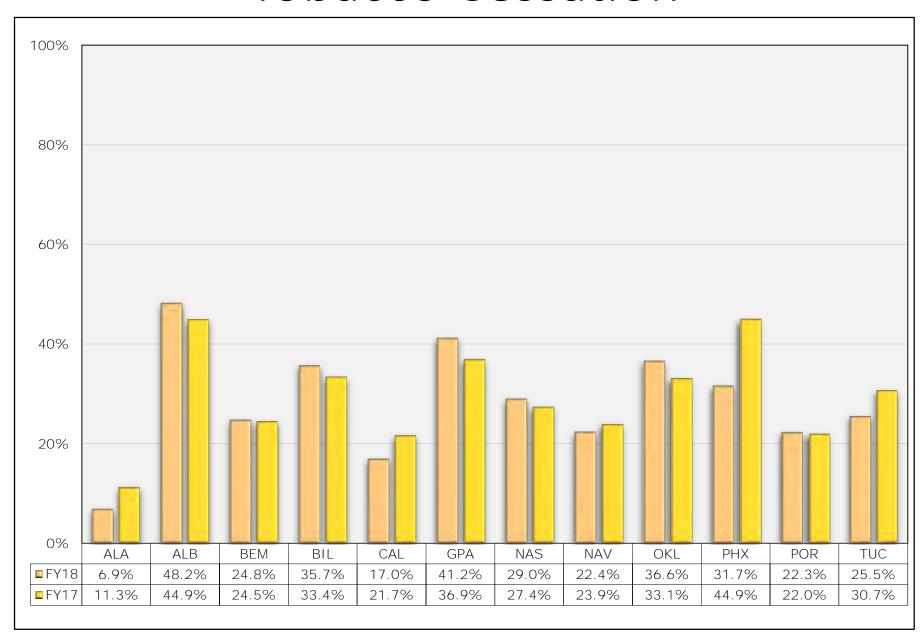
Tobacco Cessation

AI/AN tobacco-using patients who have received tobacco cessation intervention within the past year or quit their tobacco use within the past year.

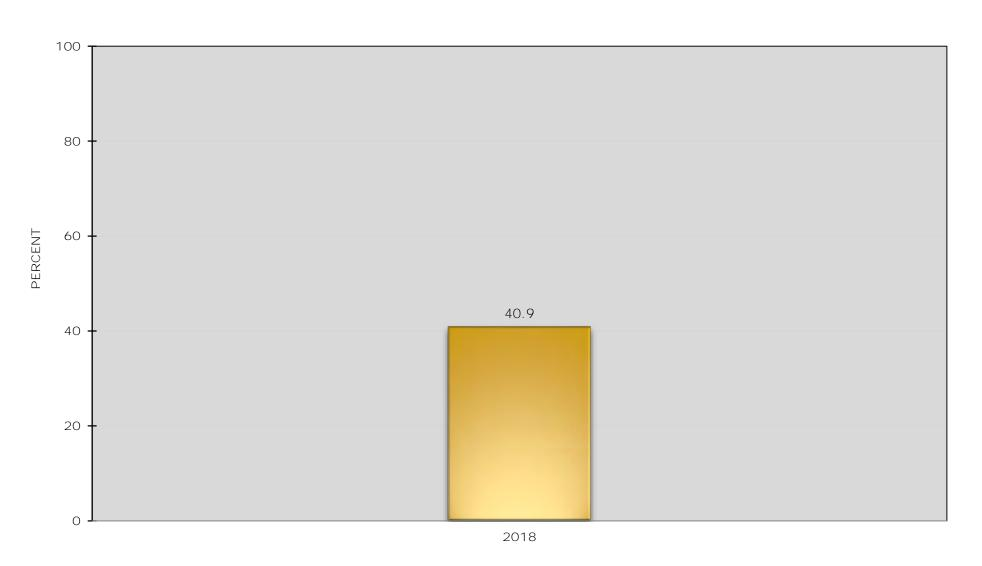


^{*}FY 2017 IDCS result is for informational use only. Official FY 2017 results were reported through CRS and are not shown here.

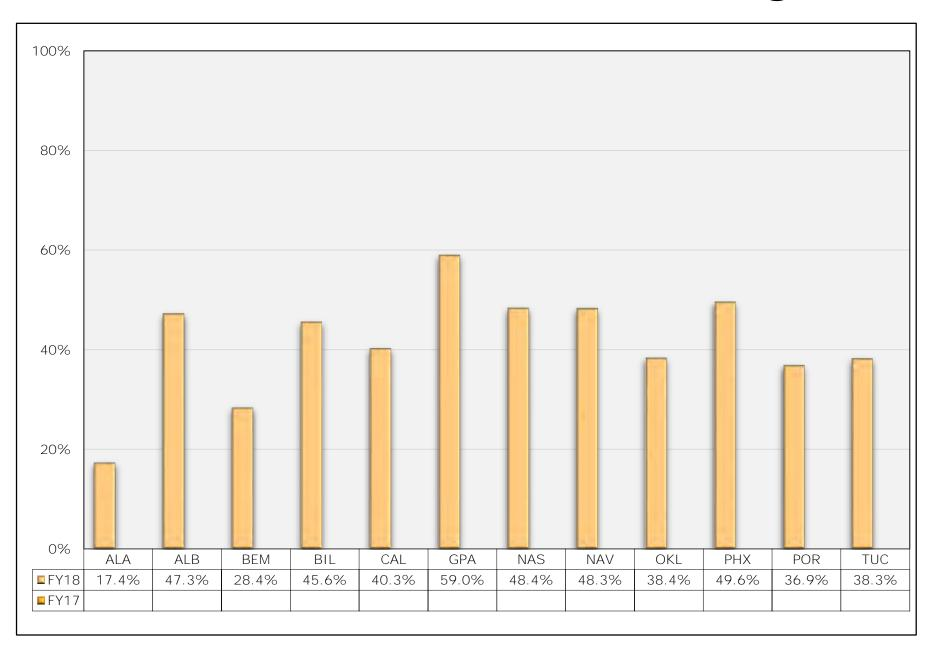
Tobacco Cessation



Universal Alcohol Screening
Al/AN patients ages 9-75 who have been screened for alcohol use within the past year.

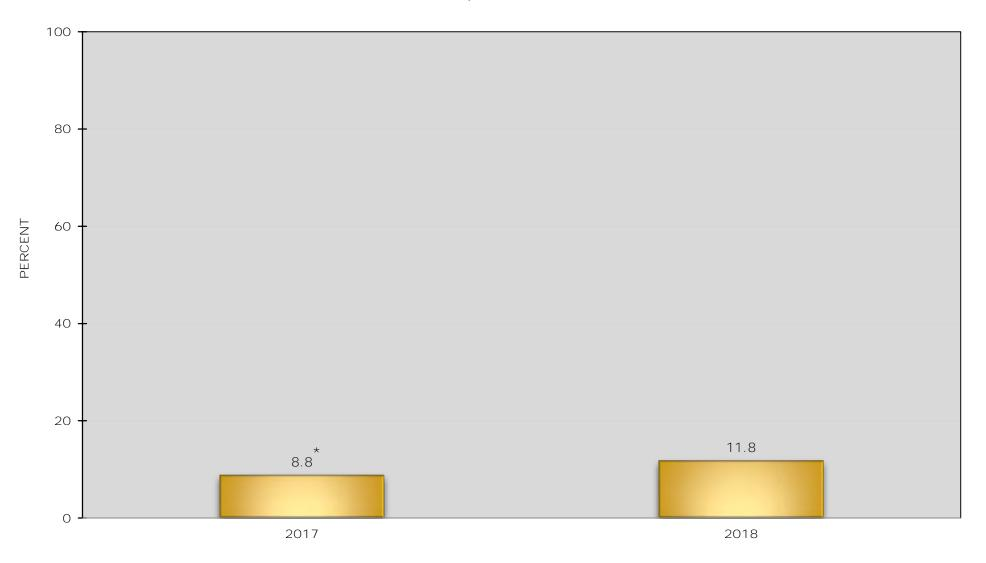


Universal Alcohol Screening



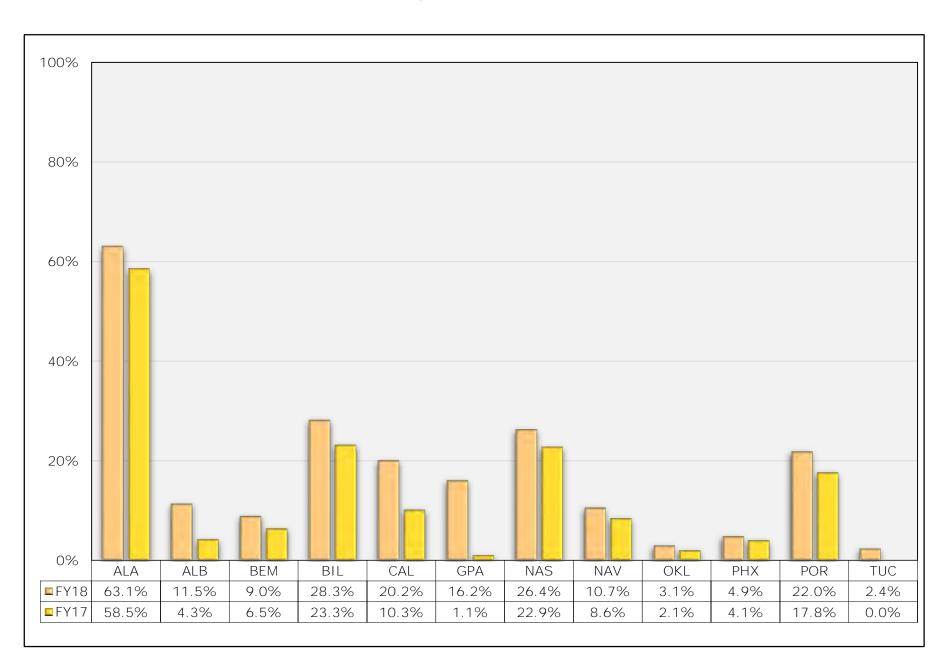
Screening, Brief Intervention, Referral to Treatment (SBIRT)

AI/AN patients ages 9-75 who screened positive for alcohol use and were provided a brief intervention or brief negotiated interview within seven days of the positive screen




*FY 2017 IDCS result is for informational use only. Official FY 2017 results were reported through CRS and are not shown here.

SBIRT

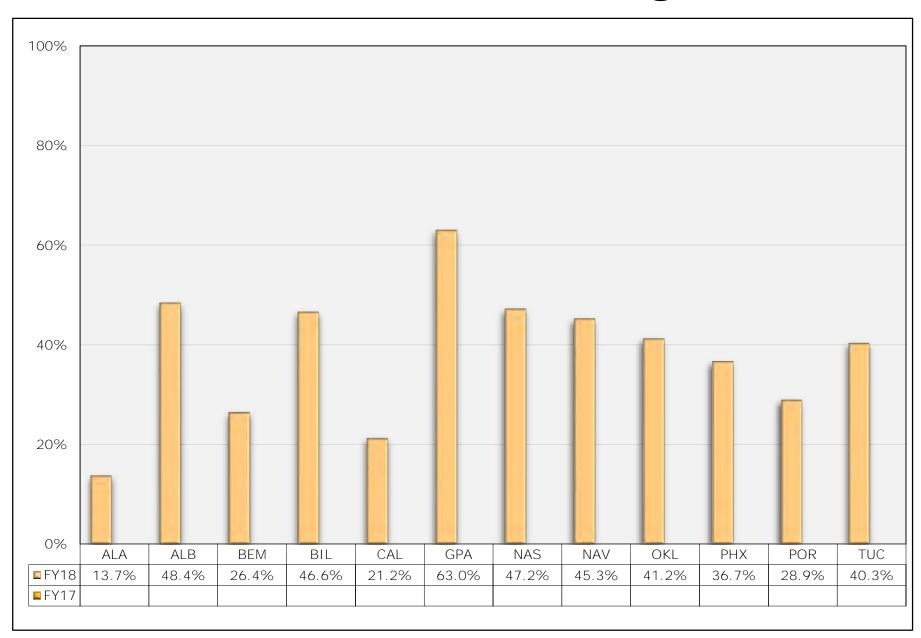


Domestic Violence/Intimate Partner Violence Screening: AI/AN women (age 14-46) who were screened for domestic violence /intimate

partner violence within the past year.

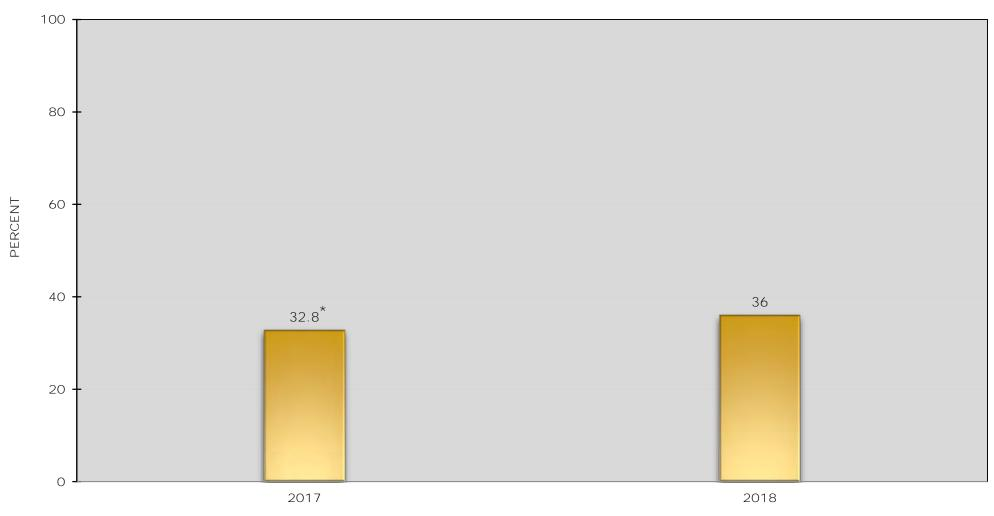


DV/IPV Screening



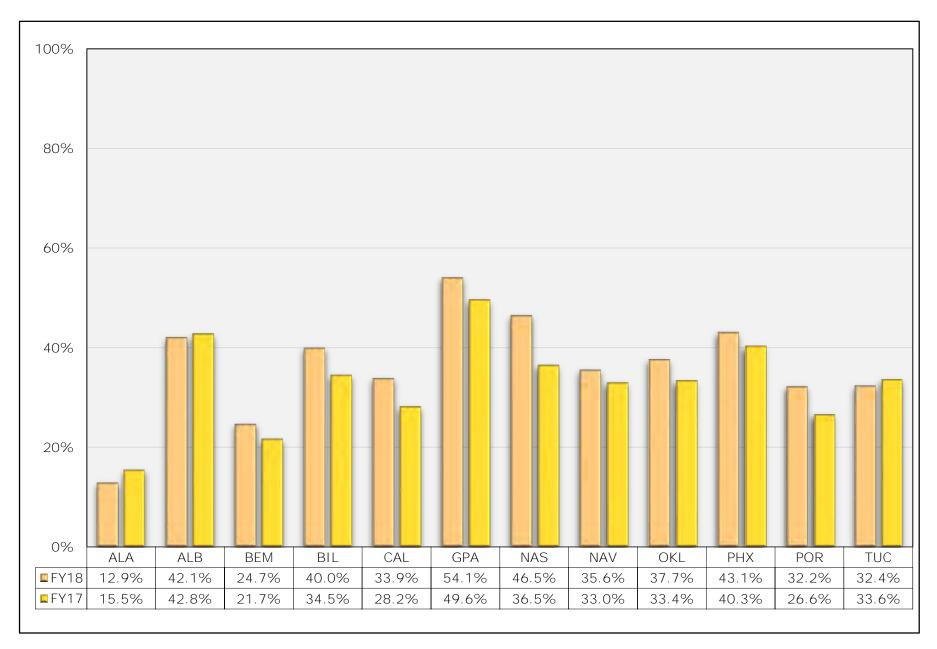
Depression Screening 12-17

AI/AN patients ages 12-17 who have been screened for depression or diagnosed with a mood disorder within the past year.



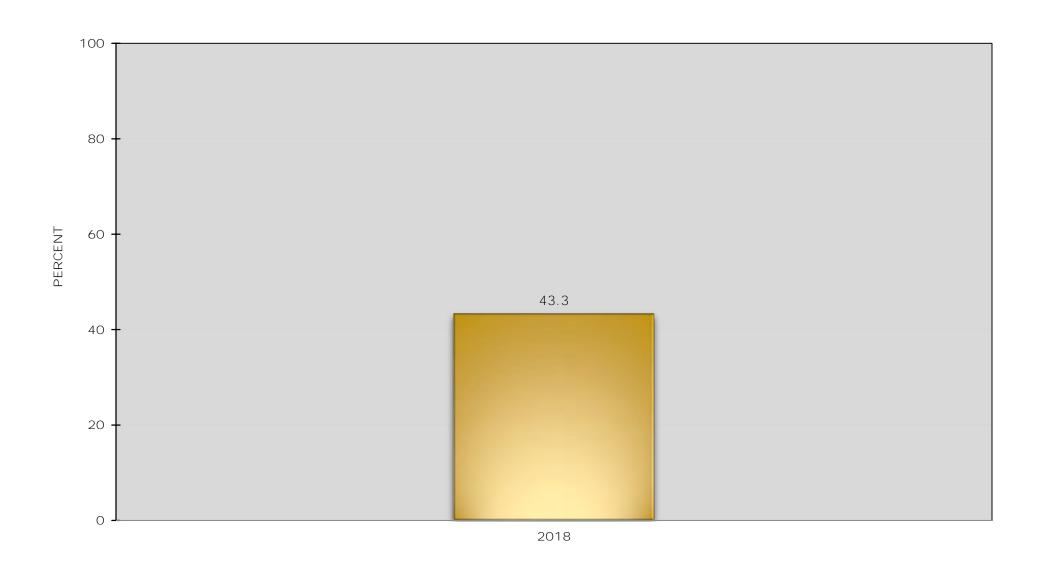
*FY 2017 IDCS result is for informational use only. Official FY 2017 results were reported through CRS and are not shown here.

Depression Screening 12 – 17 years

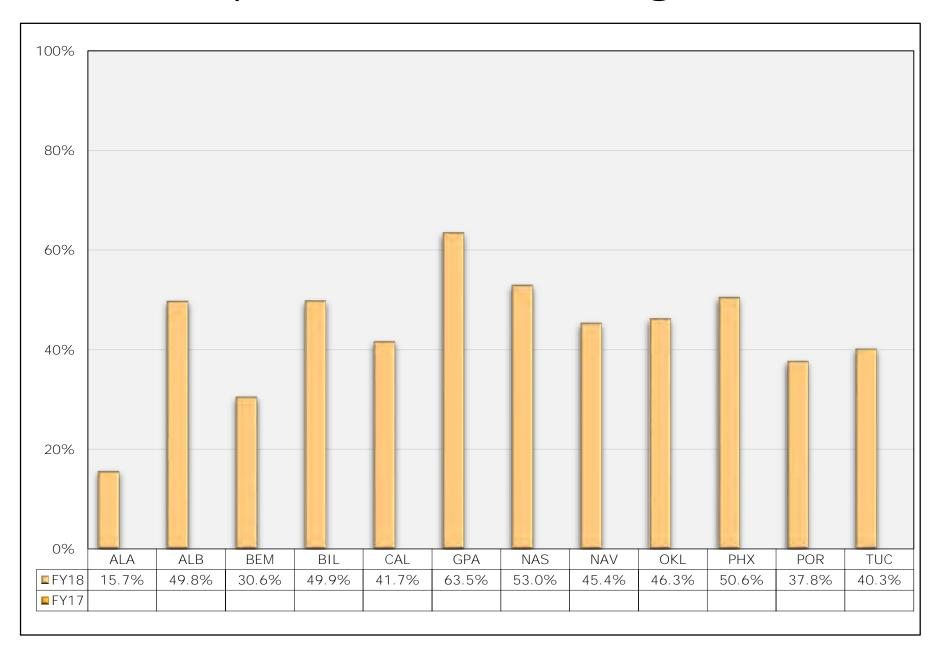


Depression Screening 18+

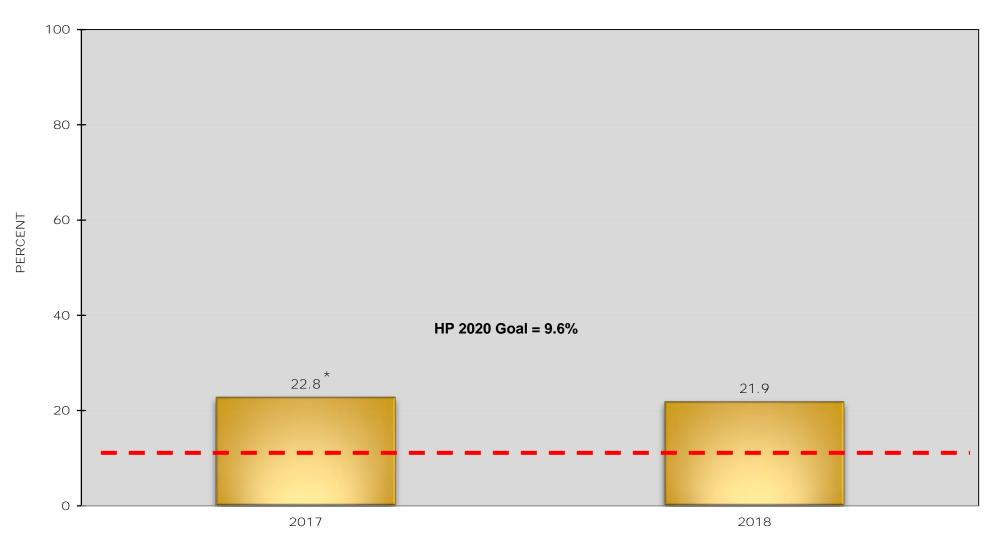
AI/AN patients ages 18 and older who have been screened for depression or diagnosed with a mood disorder within the past year.



Depression Screening 18+

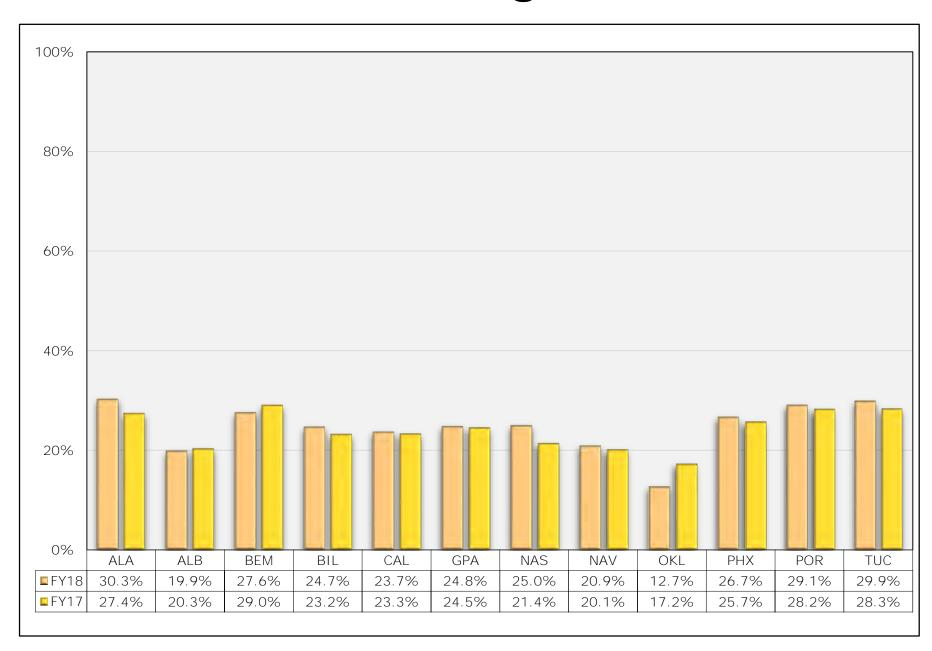


Childhood Weight Control (CWC)
Al/AN children ages 2-5 years with a BMI at or above 95th percentile.

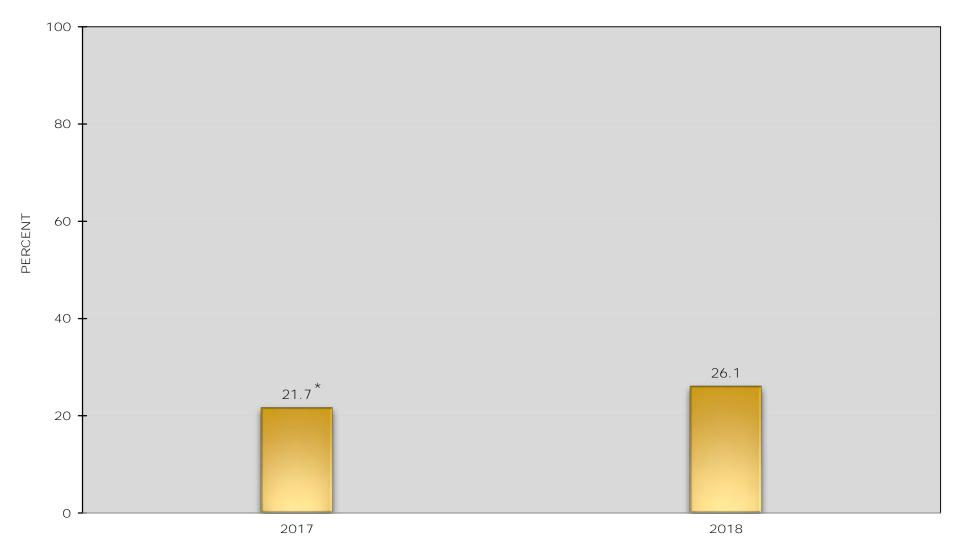


*FY 2017 IDCS result is for informational use only. Official FY 2017 results were reported through CRS and are not shown here.

Childhood Weight Control

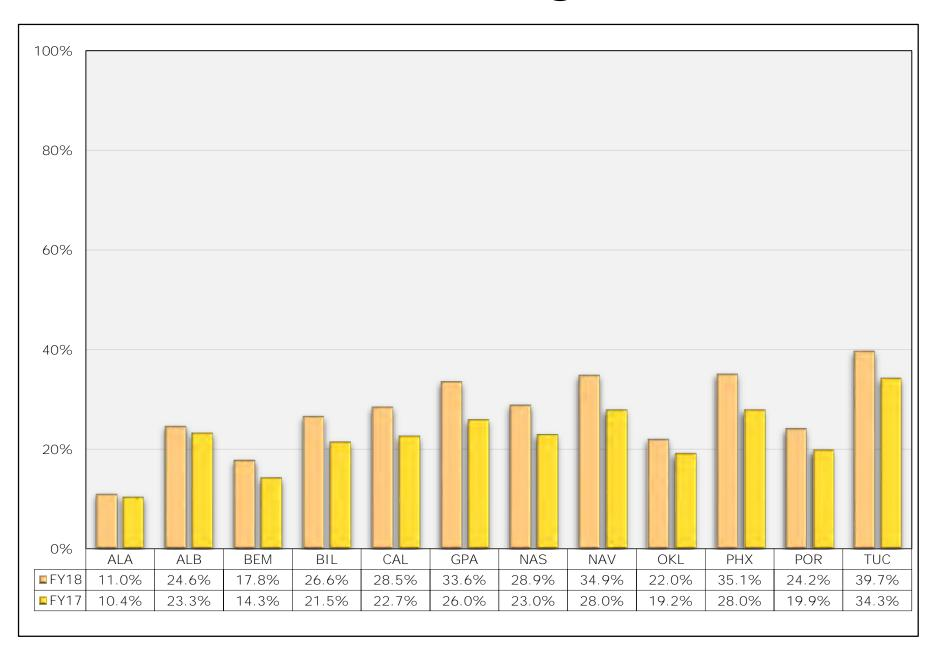


HIV Screening Ever AI/AN patients who have ever received screening for HIV.



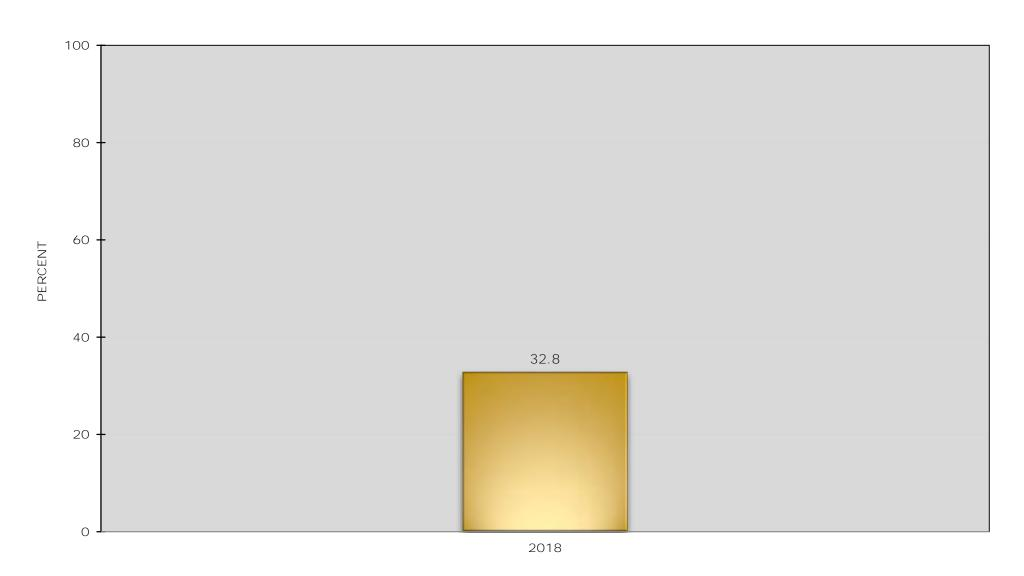
*FY 2017 IDCS result is for informational use only. Official FY 2017 results were reported through CRS and are not shown here.

HIV Screening Ever

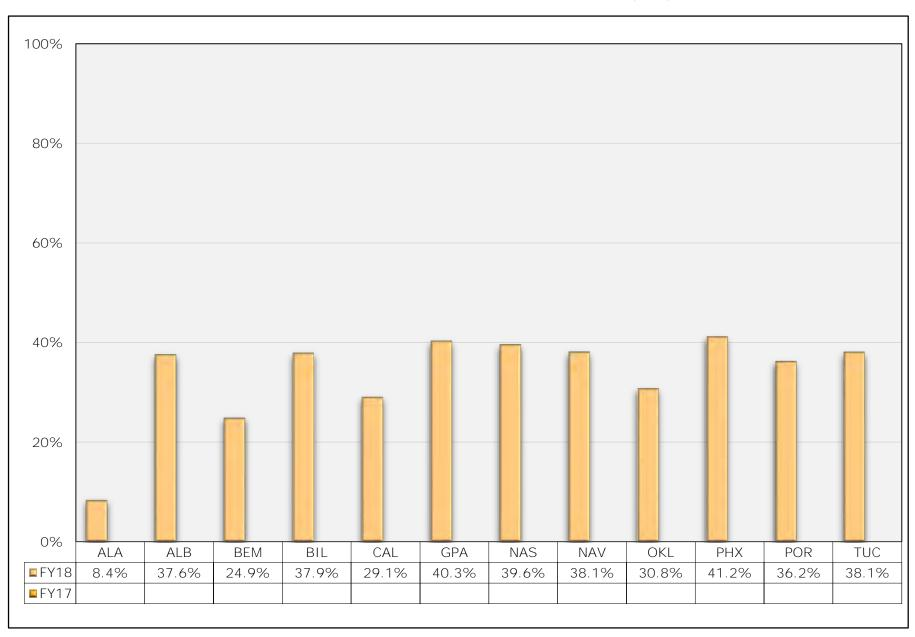


CVD Statin Therapy

Patients age 40 to 75 with diabetes, or age 21 and older with documented CVD or an LDL greater than or equal to 190 who are statin therapy users or receive a prescription for statin therapy

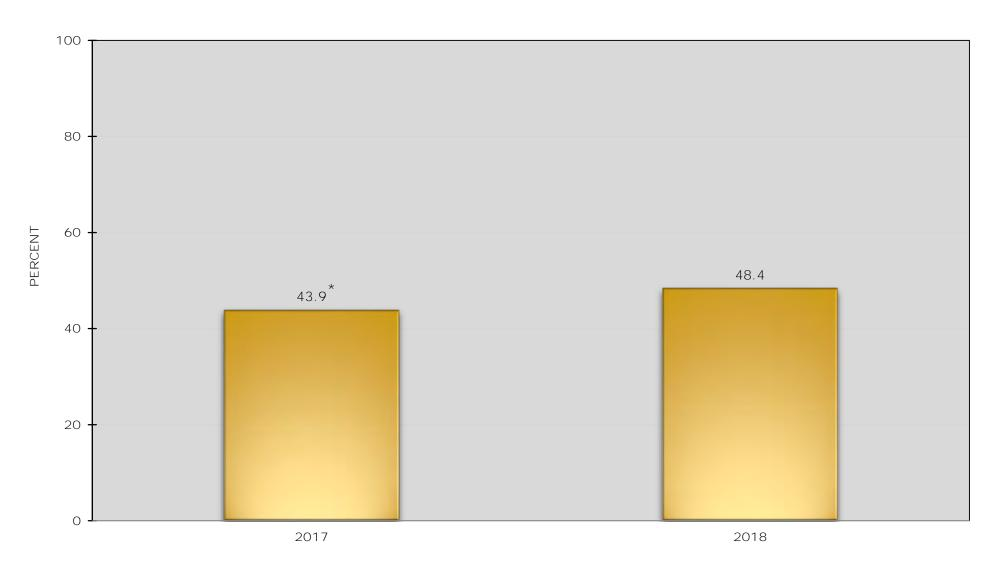


CVD Statin Therapy



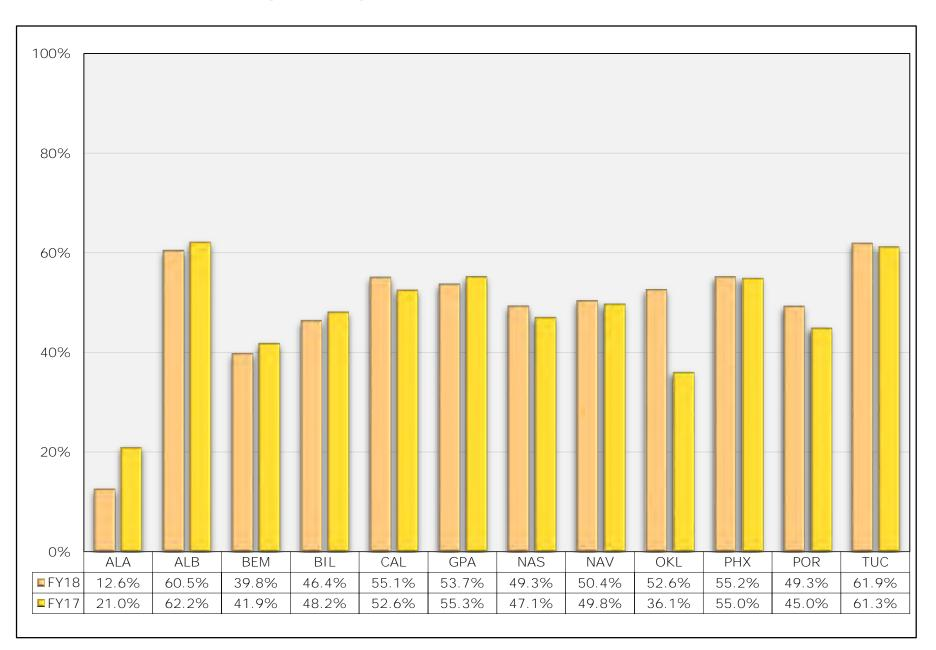
Controlling High Blood Pressure (MH)

AI/AN patients with diagnosed hypertension who have achieved blood pressure control (<140/90).



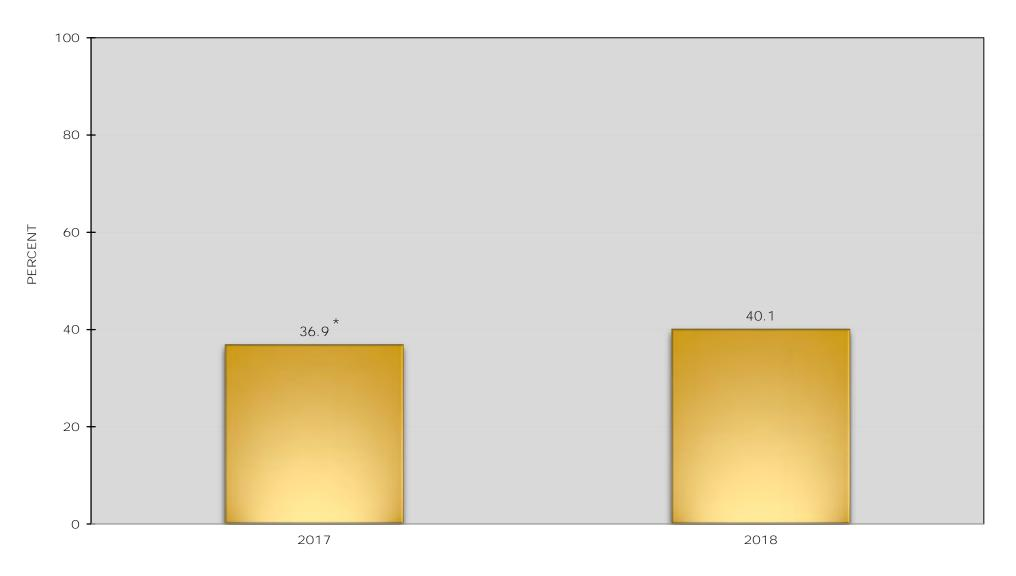
*FY 2017 IDCS result is for informational use only. Official FY 2017 results were reported through CRS and are not shown here.

Controlling High Blood Pressure (MH)



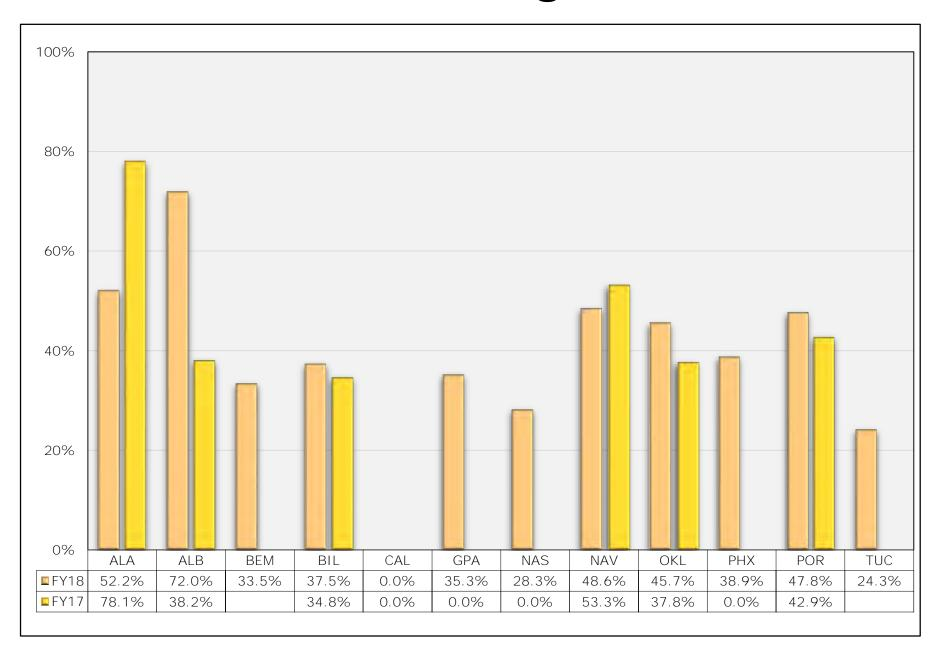
Breastfeeding Rates

AI/AN patients who, at the age of two months, were either exclusively or mostly breastfed.



*FY 2017 IDCS result is for informational use only. Official FY 2017 results were reported through CRS and are not shown here.

Breastfeeding Rates



2018 Final National Dashboard (IHS/Tribal/Urban)					
DIABETES	2018 Target	2018 Final	2018 Final Results		
Good Glycemic Control	36.2%	36.8%	Met		
Controlled BP <140/90	52.3%	55.6%	Met		
Statin Therapy	37.5%	47.4%	Met		
Nephropathy Assessed	34.0%	44.2%	Met		
Retinopathy Exam	49.7%	49.2%	Not Met		
DENTAL					
Dental: General Access	27.2%	28.3%	Met		
Sealants	16.0%	16.4%	Met		
Topical Fluoride	30.0%	32.9%	Met		
IMMUNIZATIONS					
Influenza Vaccination 6mo - 17yrs	20.6%	24.0%	Met		
Influenza Vaccination 18+	18.8%	23.3%	Met		
Adult Immunizations	Baseline	54.9%	Met		
Childhood IZ	45.6%	42.2%	Not Met		
PREVENTION					
(Cervical) Pap Screening	35.9%	36.0%	Met		
Mammography Screening	42.0%	42.6%	Met		
Colorectal Cancer Screening	32.6%	31.9%	Not Met		
Tobacco Cessation	27.5%	28.9%	Met		
Universal Alcohol Screening ^a	37.0%	40.9%	Met		
SBIRT ^a	8.9%	11.8%	Met		
IPV/DV Screening	41.6%	38.1%	Not Met		
Depression Screening 12 - 17 years ^a	27.6%	36.0%	Met		
Depression Screening 18+	42.2%	43.3%	Met		
Childhood Weight Control ^b	22.6%	21.9%	Met		
Controlling High Blood Pressure (MH)	42.3%	48.4%	Met		
CVD Statin Therapy ^a	26.6%	32.8%	Met		
HIV Screen Ever	17.3%	26.1%	Met		
Breastfeeding Rates	39.0%	40.1%	Met		
aNew measure as of FY 2017			Measures Met: 22		
^b Long-term measure; next reported in FY 2019		n	Measures Not Met: 4		
, , ,					

Measures in red are GPRAMA measures

Final FY 2018 National GPRA IDCS Dashboard

Depression Screening or Mood Disorder 18 years and older

Tobacco Cessation Counseling, Cessation Aid, or Quit Tobacco

Exclusive/Mostly Breastfeeding at Age of 2 Months

HIV Screening Ever

IPV/DV Screening

SBIRT

Mammography Screening

Universal Alcohol Screening

DENTAL

Measure

<u>Sealants</u>

Dental: General Access

	TOTOTO	3.0070	10.7070		10.0070	141 - 1
Topical Fluoride	NATIONAL	29.90%	31.46%	30.00%	32.89%	MET
DIADETEC						
DIABETES						
Measure	Administrative Area	2017 Target	2017 Final	2018 Target	2018 Final	2018 Result
Controlled BP	NATIONAL	63.80%	<u>52.92%</u>	52.30%	55.58%	MET
Good Glycemic Control	NATIONAL	N/A	N/A	36.20%	36.84%	MET
Nephropathy Assessed	NATIONAL	63.30%	<u>36.47%</u>	34.00%	44.19%	MET
Retinopathy Exam	NATIONAL	63.10%	<u>50.28%</u>	49.70%	<u>49.23%</u>	NOT MET
Statin Therapy	NATIONAL	61.90%	<u>38.17%</u>	37.50%	47.43%	MET
IMMUNIZATIONS						
Measure	Administrative Area	2017 Target	2017 Final	2018 Target	2018 Final	2018 Result
Adult IZ - All Age-appropriate IZ	NATIONAL	N/A	N/A	BASELINE	54.89%	BASELINE
Childhood IZ	NATIONAL	N/A	N/A	45.60%	<u>42.22%</u>	NOT MET
Influenza Vaccination 18+	NATIONAL	38.70%	<u>20.95%</u>	18.80%	23.33%	MET
Influenza Vaccination 6mo - 17 yrs	NATIONAL	37.10%	<u>22.40%</u>	20.60%	24.03%	MET
PREVENTION						
Measure	Administrative Area	2017 Target	2017 Final	2018 Target	2018 Final	2018 Result
(Cervical) Pap Screening	NATIONAL	56.10%	<u>36.13%</u>	35.90%	36.02%	MET
Childhood Weight Control	NATIONAL	N/A	22.77%	22.60%	21.89%	MET
Colorectal Cancer Screening	NATIONAL	40.20%	32.70%	32.60%	<u>31.85%</u>	NOT MET
Controlling High Blood Pressure (MH)	NATIONAL	59.70%	43.87%	42.30%	48.35%	MET
CVD Statin Therapy	NATIONAL	N/A	N/A	26.60%	32.79%	MET
Depression Screening or Mood Disorder 12 - 17 years old	NATIONAL	BASELINE	32.76%	27.60%	36.02%	MET
				+	+	

Administrative Area

NATIONAL

2017 Target

29.70%

16.60%

N/A

36.40%

41.90%

N/A

56.70%

BASELINE

53.20%

N/A

2017 Final

28.24%

16.70%

N/A

36.87%

21.69%

N/A

42.66%

8.77%

29.40%

N/A

2018 Target

27.20%

16.00%

42.20%

39.00%

17.30%

41.60%

42.00%

8.90%

27.50%

37.00%

2018 Final

28.34%

16.35%

43.29%

40.06%

26.11%

38.06%

42.59%

11.80%

28.89%

40.87%

2018 Result

MET

MET

MET

MET

MET

NOT MET

MET

MET

MET

MET