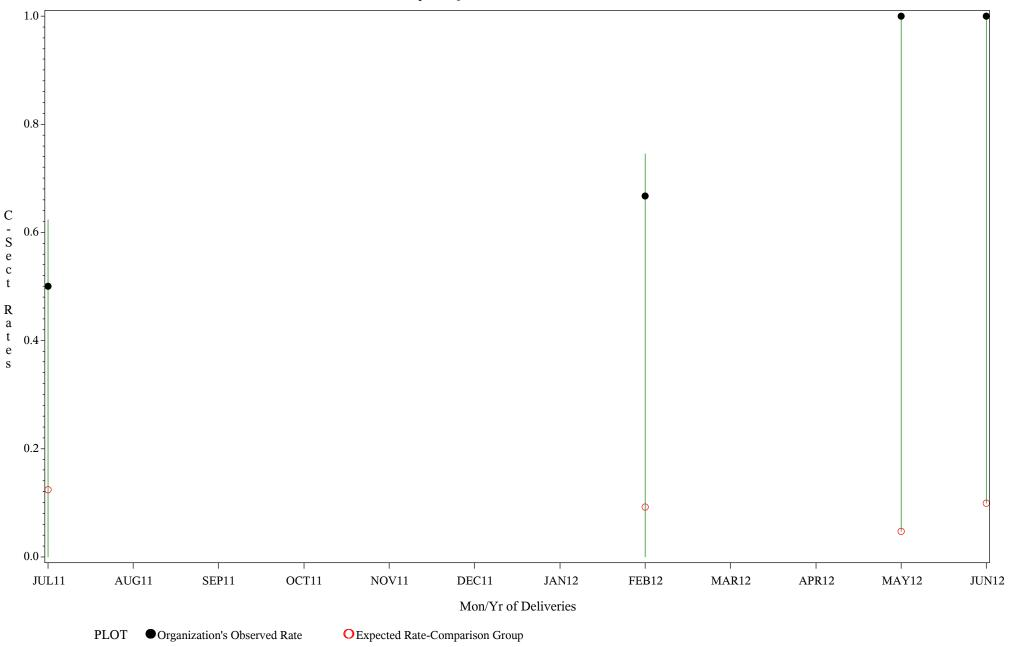
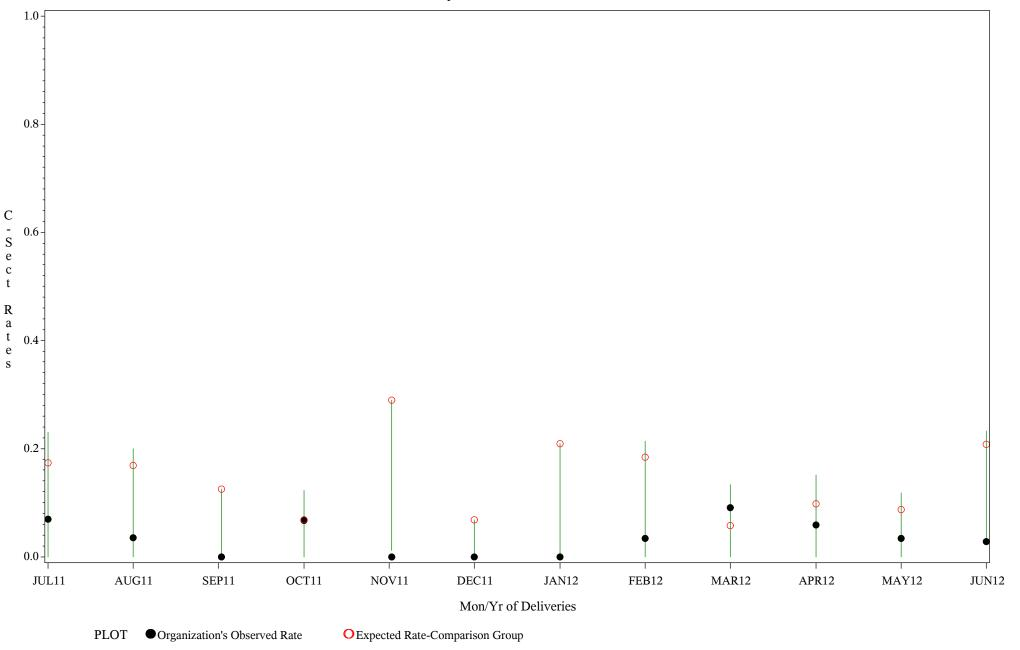
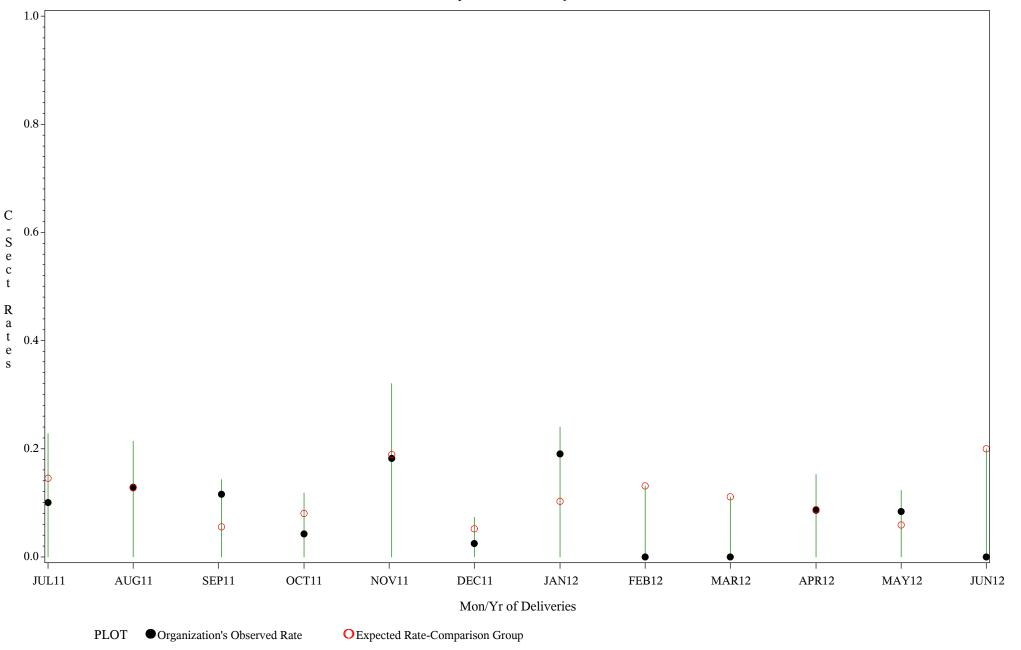
## Comp Chart for Tracking Incidence of C-Sections (#5164) Time Period: July 1,2011 - June 30,2012 Denominator=All Deliveries, Numerator=C-Sects Performed Chart created: Tuesday, 28AUG2012 Hospital=Quentin N Burdick - Aberdeen



## Comp Chart for Tracking Incidence of C-Sections (#5164) Time Period: July 1,2011 - June 30,2012 Denominator=All Deliveries, Numerator=C-Sects Performed Chart created: Tuesday, 28AUG2012 Hospital=YK Health - Alaska



## Comp Chart for Tracking Incidence of C-Sections (#5164) Time Period: July 1,2011 - June 30,2012 Denominator=All Deliveries, Numerator=C-Sects Performed Chart created: Tuesday, 28AUG2012 Hospital=GIMC - Navajo



## Comp Chart for Tracking Incidence of C-Sections (#5164) Time Period: July 1,2011 - June 30,2012 Denominator=All Deliveries, Numerator=C-Sects Performed Chart created: Tuesday, 28AUG2012 Hospital=Shiprock - Navajo

