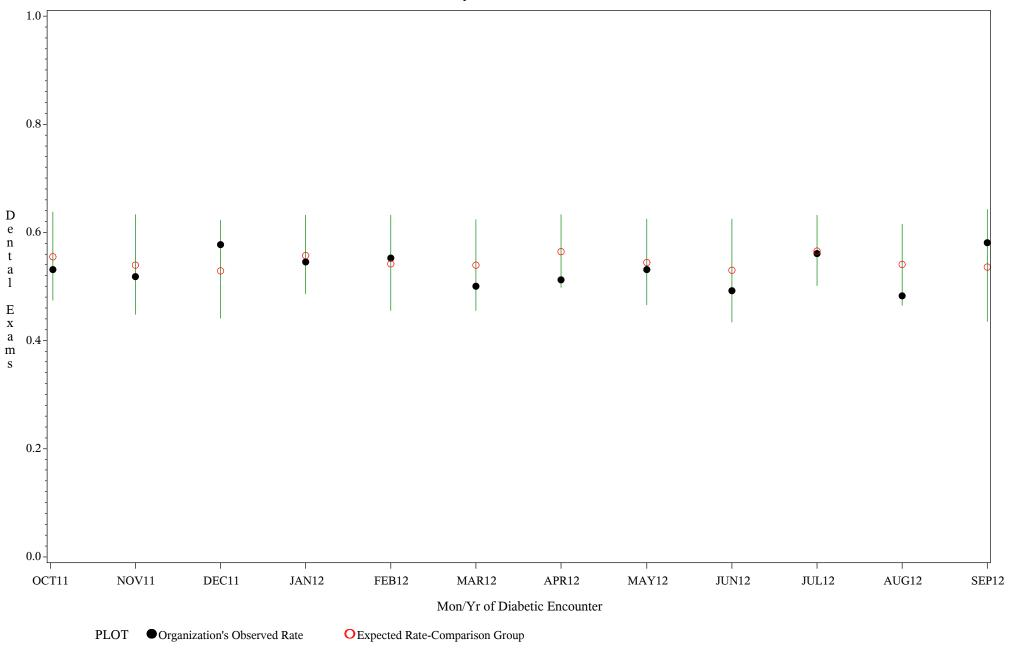
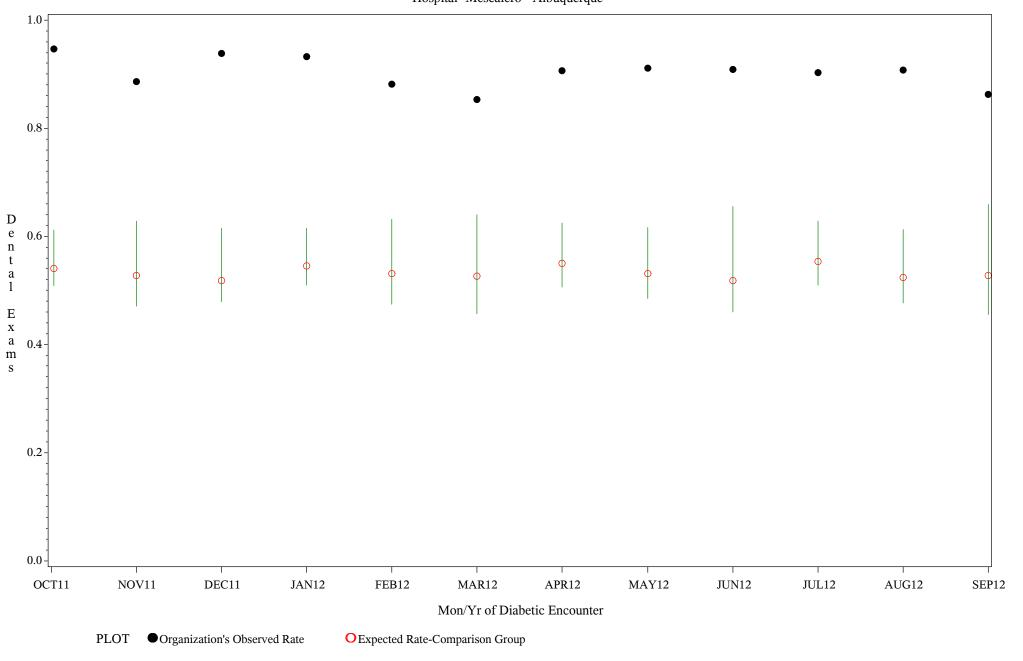
# Comparison Chart for Diabetic Dental Health (#5089) Time Period: October 1, 2011 - September 30, 2012 Denominator=All Diabetic Patients, Numerator=Annual Dental Exam Chart created: Wednesday, 28NOV2012 Hospital=Sells - Tucson



Source: ORYX2.rate5089

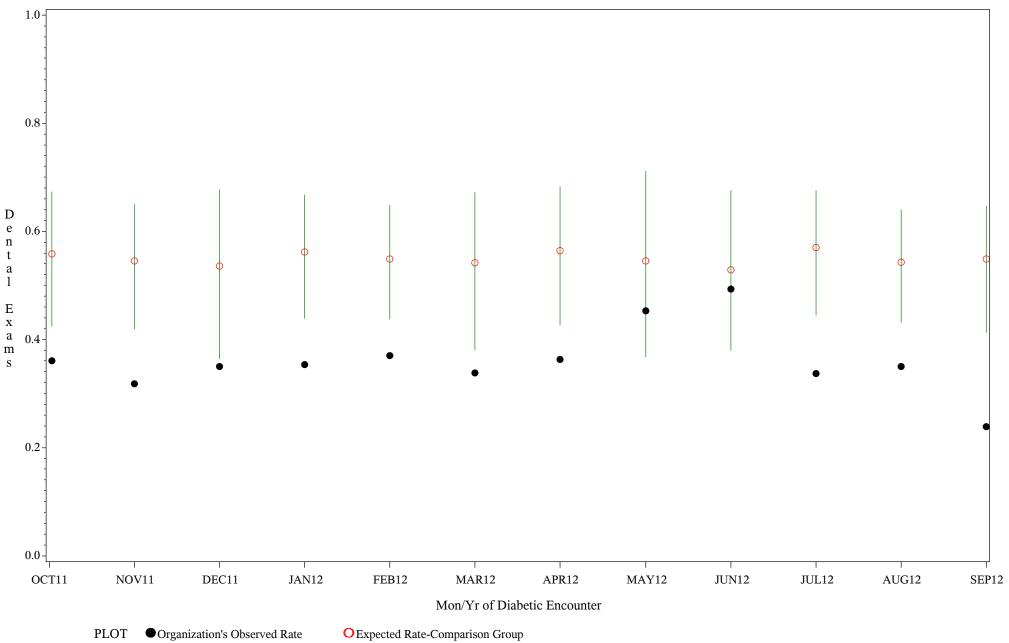
# **Comparison Chart for Diabetic Dental Health (#5089)**

Time Period: October 1, 2011 - September 30, 2012 Denominator=All Diabetic Patients, Numerator=Annual Dental Exam Chart created: Wednesday, 28NOV2012 Hospital=Mescalero - Albuquerque



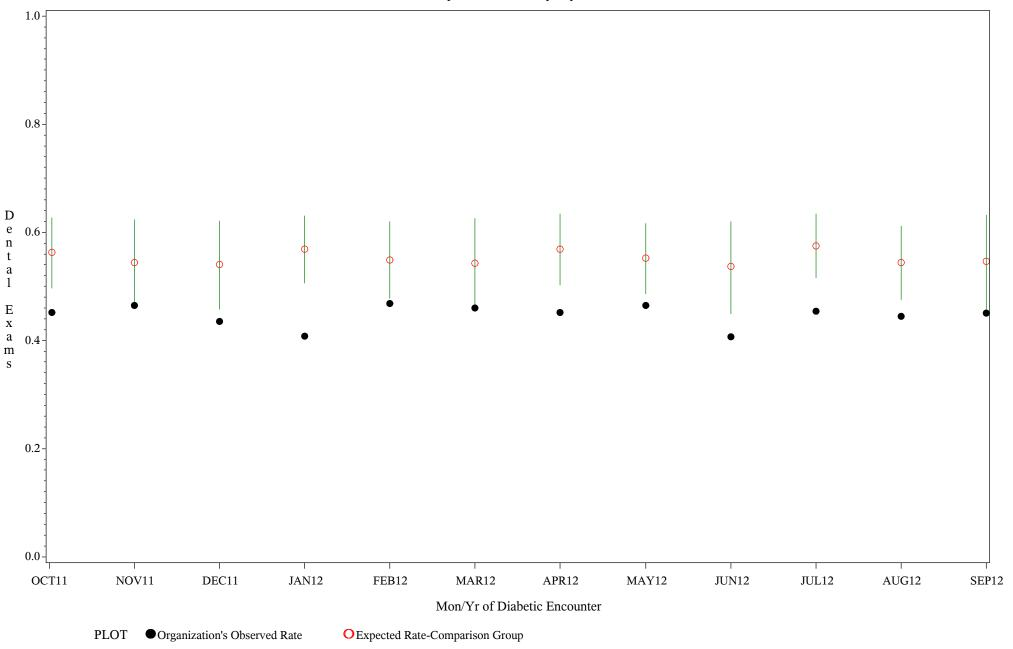
Source: ORYX2.rate5089

# Comparison Chart for Diabetic Dental Health (#5089) Time Period: October 1, 2011 - September 30, 2012 Denominator=All Diabetic Patients, Numerator=Annual Dental Exam Chart created: Wednesday, 28NOV2012 Hospital=Santa Fe - Albuquerque



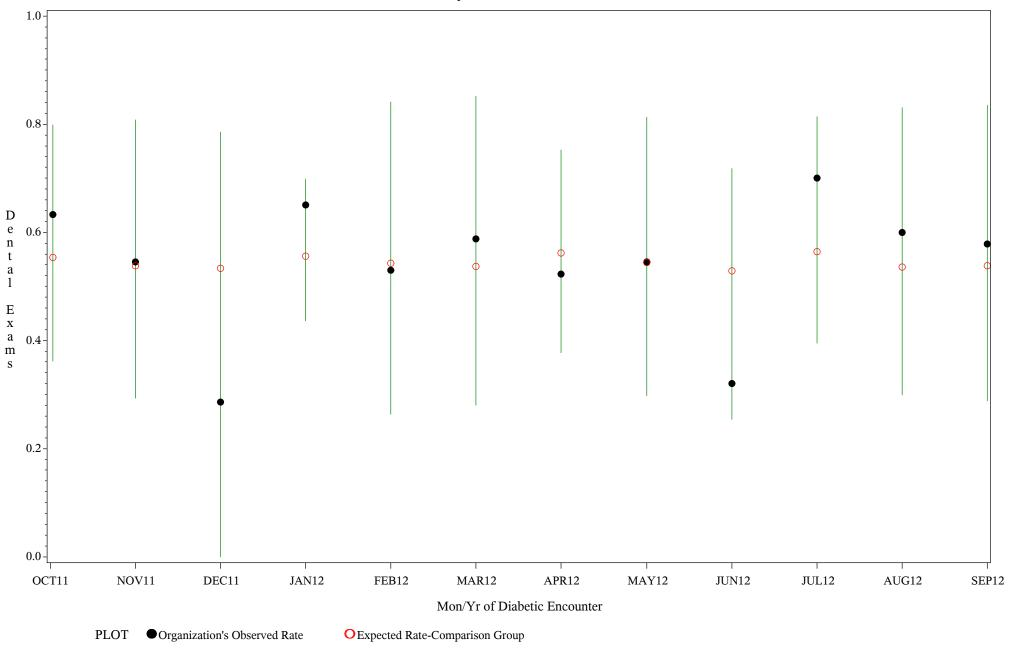
Source: ORYX2.rate5089

# Comparison Chart for Diabetic Dental Health (#5089) Time Period: October 1, 2011 - September 30, 2012 Denominator=All Diabetic Patients, Numerator=Annual Dental Exam Chart created: Wednesday, 28NOV2012 Hospital=Zuni - Albuquerque



Source: ORYX2.rate5089

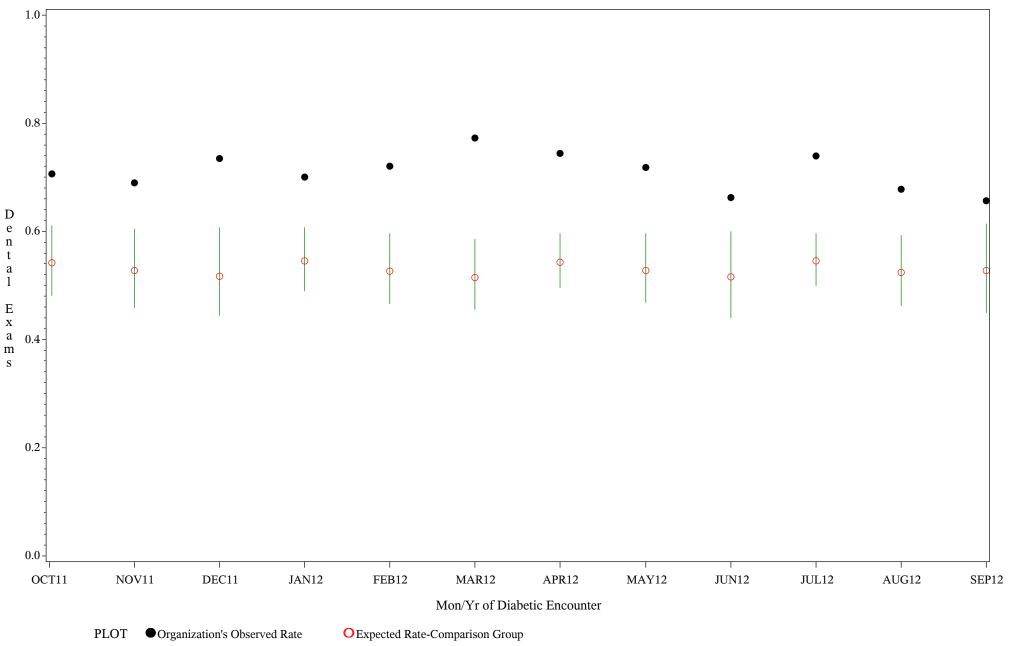
#### Comparison Chart for Diabetic Dental Health (#5089) Time Period: October 1, 2011 - September 30, 2012 Denominator=All Diabetic Patients, Numerator=Annual Dental Exam Chart created: Wednesday, 28NOV2012 Hospital=Barrow - Alaska



Source: ORYX2.rate5089

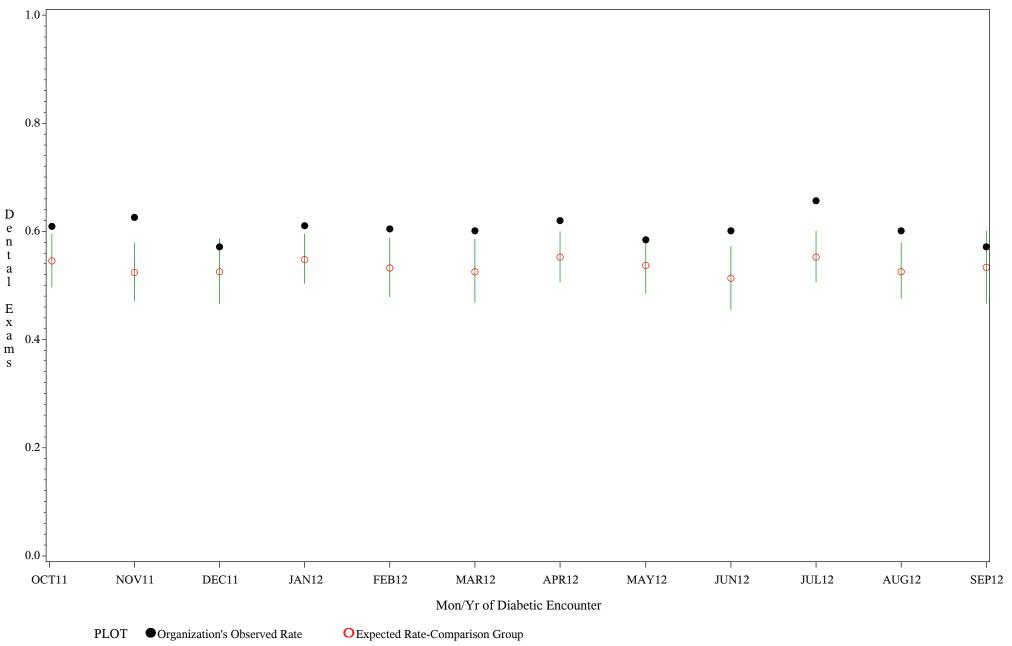
# **Comparison Chart for Diabetic Dental Health (#5089)** Time Period: October 1, 2011 - September 30, 2012 Denominator=All Diabetic Patients, Numerator=Annual Dental Exam Chart created: Wednesday, 28NOV2012

Hospital=Lawton - Oklahoma



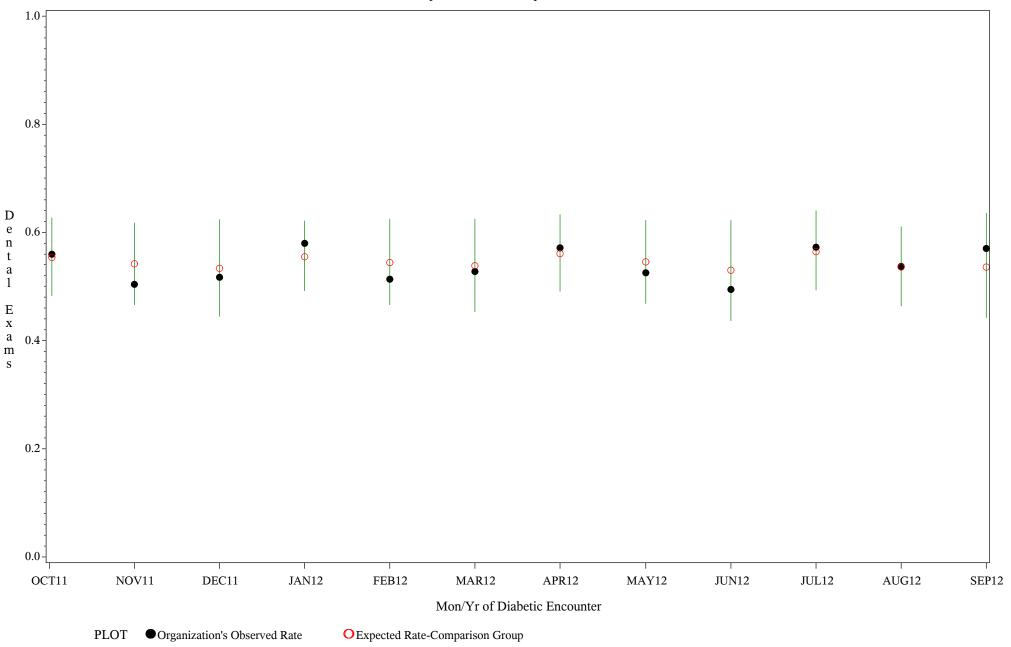
Source: ORYX2.rate5089

# Comparison Chart for Diabetic Dental Health (#5089) Time Period: October 1, 2011 - September 30, 2012 Denominator=All Diabetic Patients, Numerator=Annual Dental Exam Chart created: Wednesday, 28NOV2012 Hospital=Chickasaw Hospital - Oklahoma



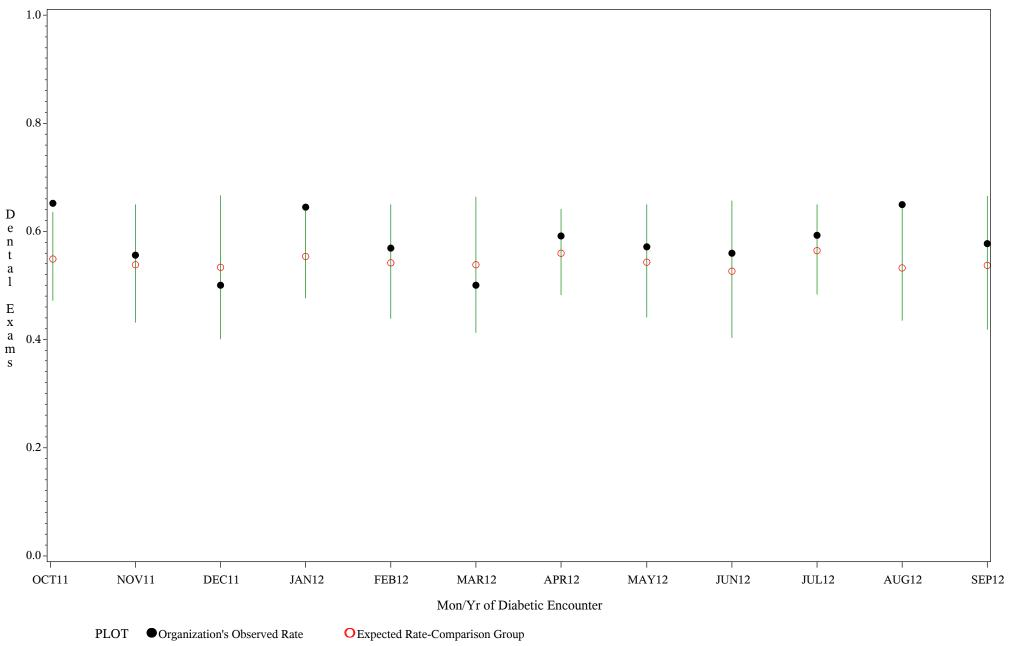
Source: ORYX2.rate5089

# Comparison Chart for Diabetic Dental Health (#5089) Time Period: October 1, 2011 - September 30, 2012 Denominator=All Diabetic Patients, Numerator=Annual Dental Exam Chart created: Wednesday, 28NOV2012 Hospital=Choctaw Hosp - Nashville

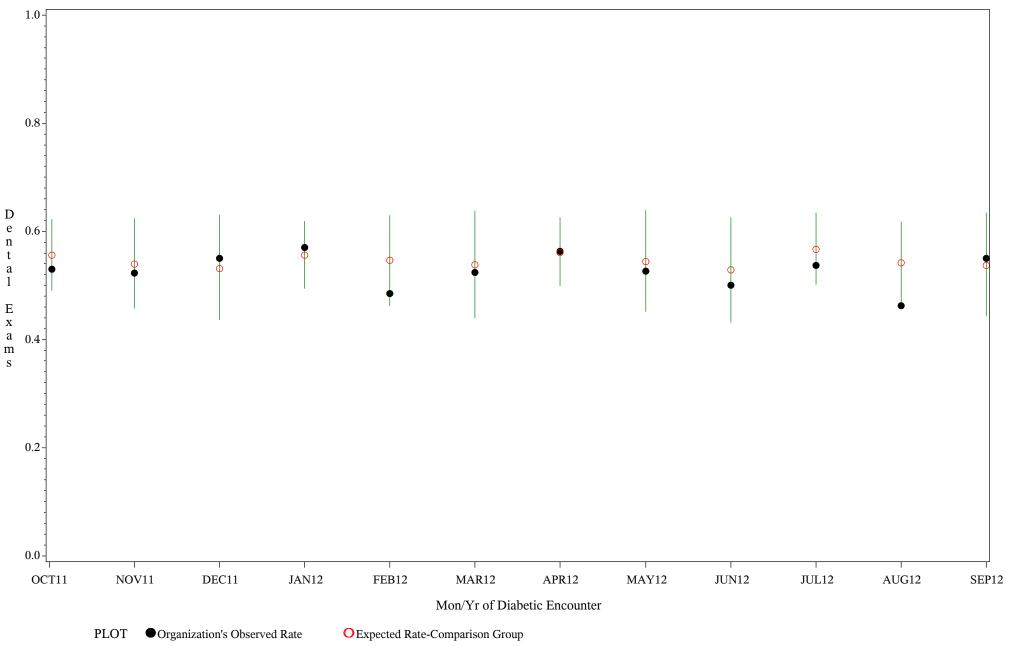


Source: ORYX2.rate5089

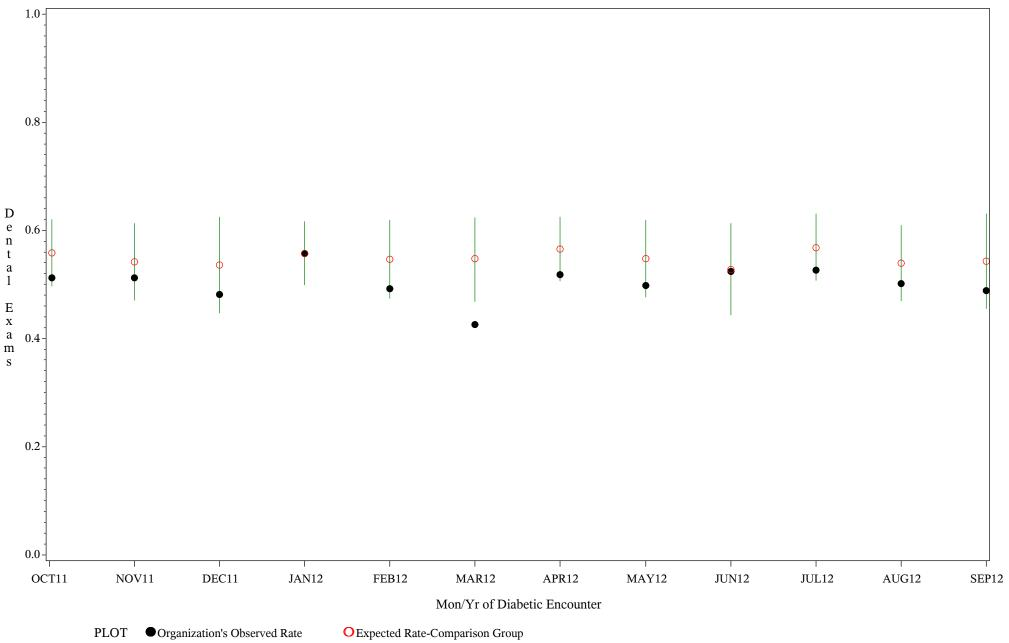
# Comparison Chart for Diabetic Dental Health (#5089) Time Period: October 1, 2011 - September 30, 2012 Denominator=All Diabetic Patients, Numerator=Annual Dental Exam Chart created: Wednesday, 28NOV2012 Hospital=Parker - Phoenix



# Comparison Chart for Diabetic Dental Health (#5089) Time Period: October 1, 2011 - September 30, 2012 Denominator=All Diabetic Patients, Numerator=Annual Dental Exam Chart created: Wednesday, 28NOV2012 Hospital=San Carlos - Phoenix

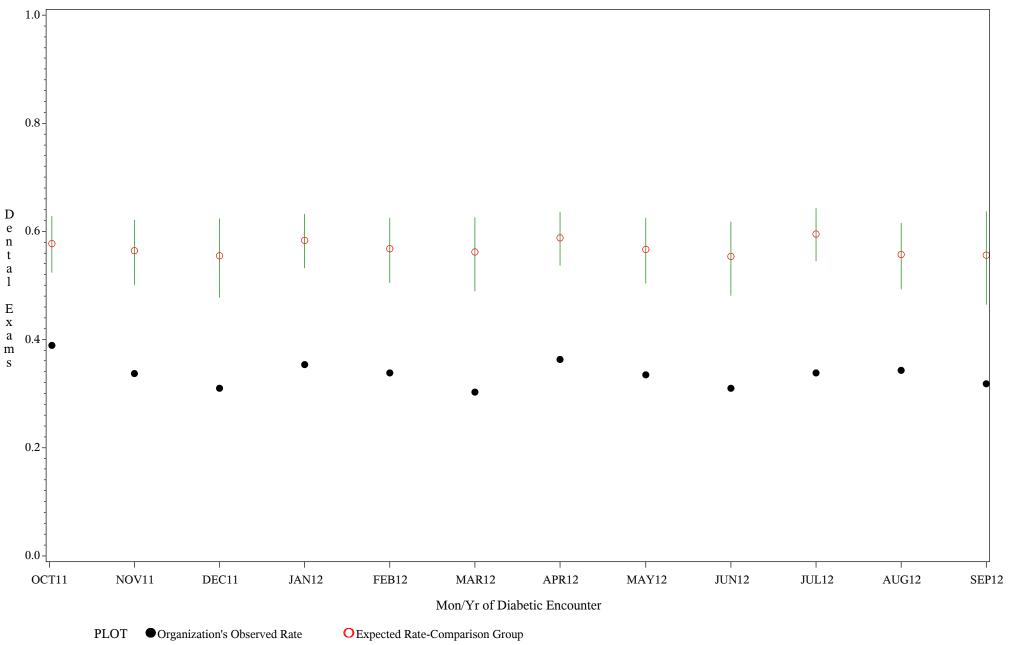


# Comparison Chart for Diabetic Dental Health (#5089) Time Period: October 1, 2011 - September 30, 2012 Denominator=All Diabetic Patients, Numerator=Annual Dental Exam Chart created: Wednesday, 28NOV2012 Hospital=White River - Phoenix



Source: ORYX2.rate5089

# Comparison Chart for Diabetic Dental Health (#5089) Time Period: October 1, 2011 - September 30, 2012 Denominator=All Diabetic Patients, Numerator=Annual Dental Exam Chart created: Wednesday, 28NOV2012 Hospital=Chinle - Navajo



Source: ORYX2.rate5089

# Comparison Chart for Diabetic Dental Health (#5089) Time Period: October 1, 2011 - September 30, 2012 Denominator=All Diabetic Patients, Numerator=Annual Dental Exam Chart created: Wednesday, 28NOV2012 Hospital=Shiprock - Navajo

