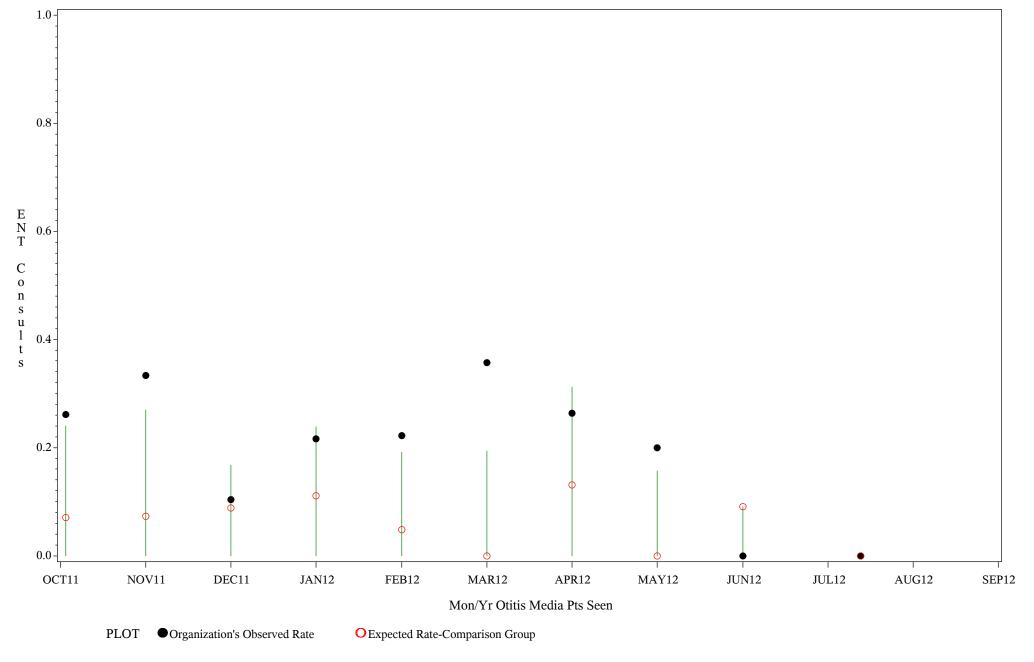
## Comp Chart for Treat of Childhood Otitis Media (#5153)

Time Period: October 1, 2011 - September 30, 2012

Denominator=Children Treated for 3+ Episodes of OM, Numerator=ENT Consultation

Chart created: Wednesday, 28NOV2012

Hospital=Barrow - Alaska



Source: ORYX2.rate5153

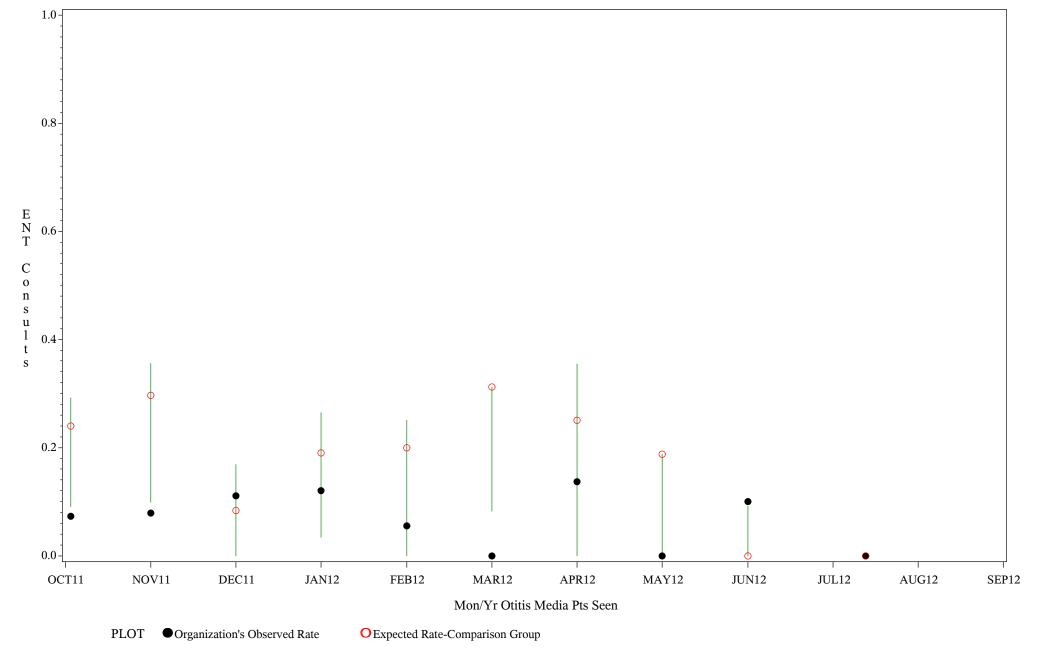
## Comp Chart for Treat of Childhood Otitis Media (#5153)

Time Period: October 1, 2011 - September 30, 2012

Denominator=Children Treated for 3+ Episodes of OM, Numerator=ENT Consultation

Chart created: Wednesday, 28NOV2012

Hospital=Maniilaq - Alaska



Source: ORYX2.rate5153

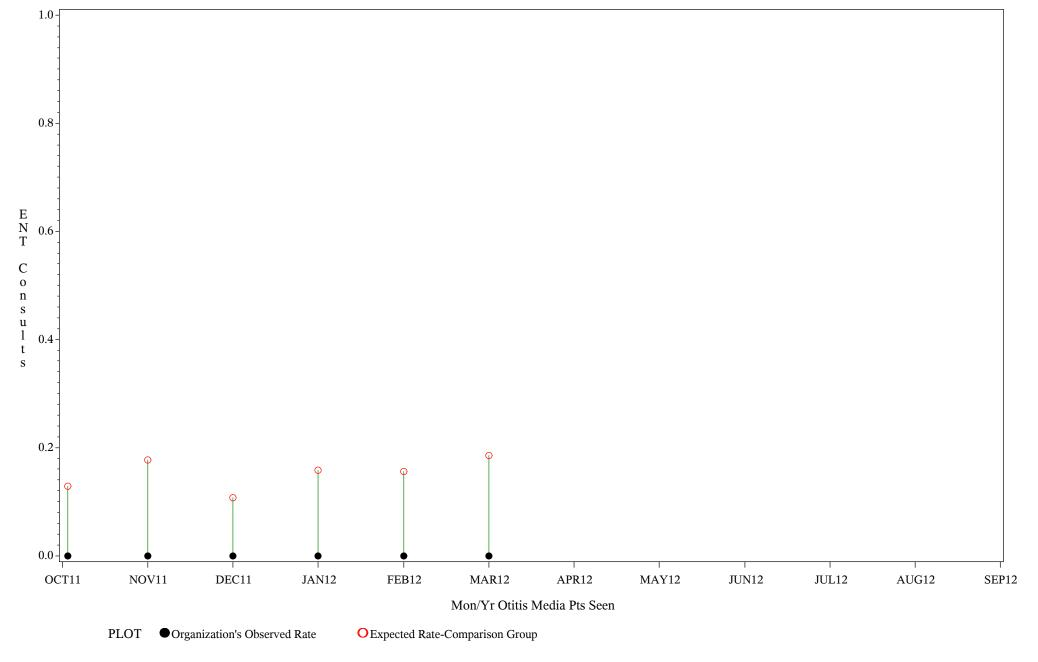
## Comp Chart for Treat of Childhood Otitis Media (#5153)

Time Period: October 1, 2011 - September 30, 2012

Denominator=Children Treated for 3+ Episodes of OM, Numerator=ENT Consultation

Chart created: Wednesday, 28NOV2012

Hospital=San Carlos - Phoenix



Source: ORYX2.rate5153