

# IHS NATIONAL BUDGET FORMULATION DATA REPORTS FOR URBAN INDIAN ORGANIZATIONS

# CALENDAR YEAR 2021

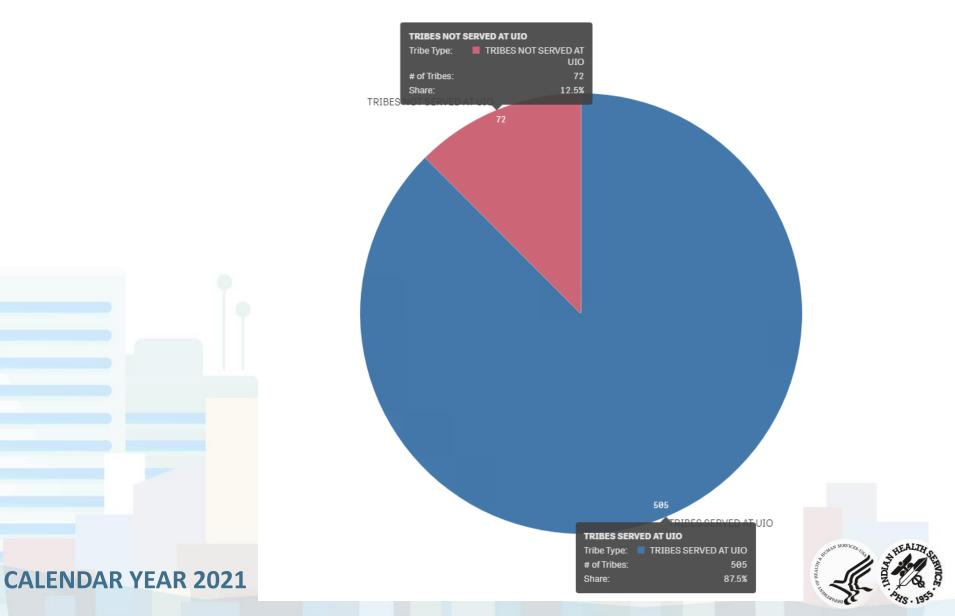




## **TOTAL NUMBER OF TRIBES SERVED**

#### **CALENDAR YEAR 2021**

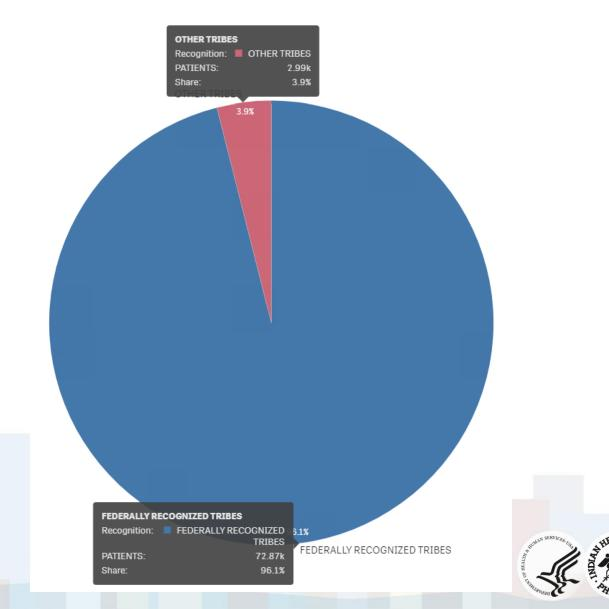
TOTAL NUMBER OF TRIBES SERVED





#### TOTAL NUMBER OF PATIENTS SERVED FROM FEDERALLY RECOGNIZED TRIBES CALENDAR YEAR 2021

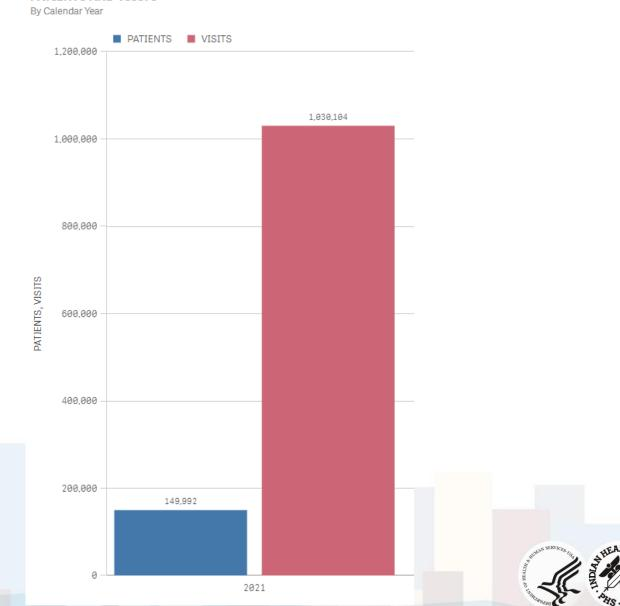
TOTAL NUMBER OF PATIENTS SERVED





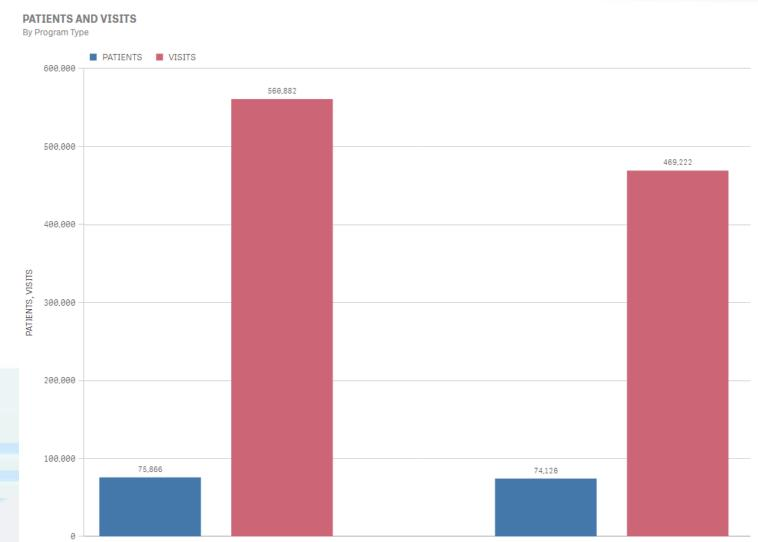
### PATIENTS AND VISITS BY CALENDAR YEAR CALENDAR YEAR 2021

#### PATIENTS AND VISITS





### PATIENTS AND VISITS BY AI/AN & OTHER CALENDAR YEAR 2021



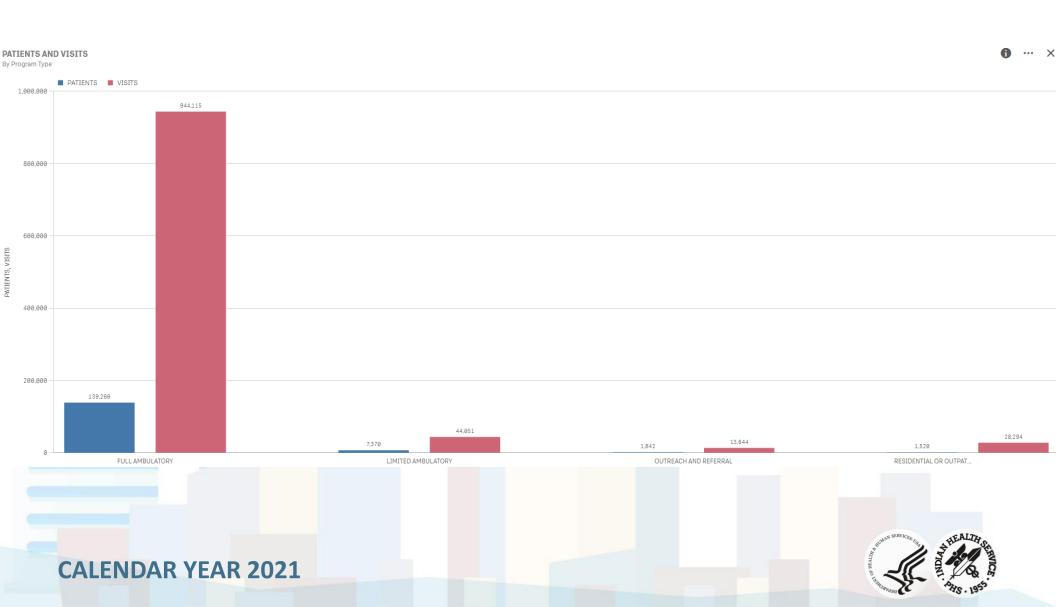
AI/AN

OTHER





### PATIENTS AND VISITS BY PROGRAM TYPE CALENDAR YEAR 2021





### PATIENT AND VISIT DETAIL BY PROGRAM TYPE AND AI/AN STATUS CALENDAR YEAR 2021

#### PATIENT AND VISIT DETAIL

By Program Type, Facility and AI/AN Status

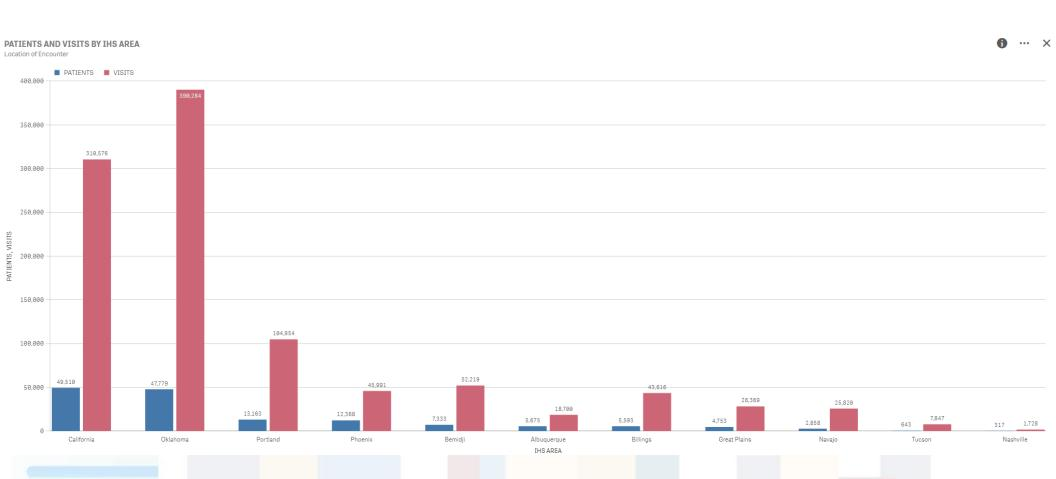
PROGRAM TYPE Q FACILITY NAME Q	Values AI/AN Q   PATIENTS VISITS					
	Totals	AI/AN	OTHER	Totals	AI/AN	OTHER
Totals	149,992	75,866	74,126	1,030,104	560,882	469,222
FULL AMBULATORY	139,260	67,399	71,861	944,115	503,527	440,588
LIMITED AMBULATORY	7,370	6,156	1,214	44,051	40,689	3,362
OUTREACH AND REFERRAL	1,842	1,504	338	13,644	11,820	1,824
RESIDENTIAL OR						
OUTPATIENT TREATMENT	1,520	807	713	28,294	4,846	23,448







### PATIENTS AND VISITS BY IHS AREA, LOCATION OF ENCOUNTER CALENDAR YEAR 2021







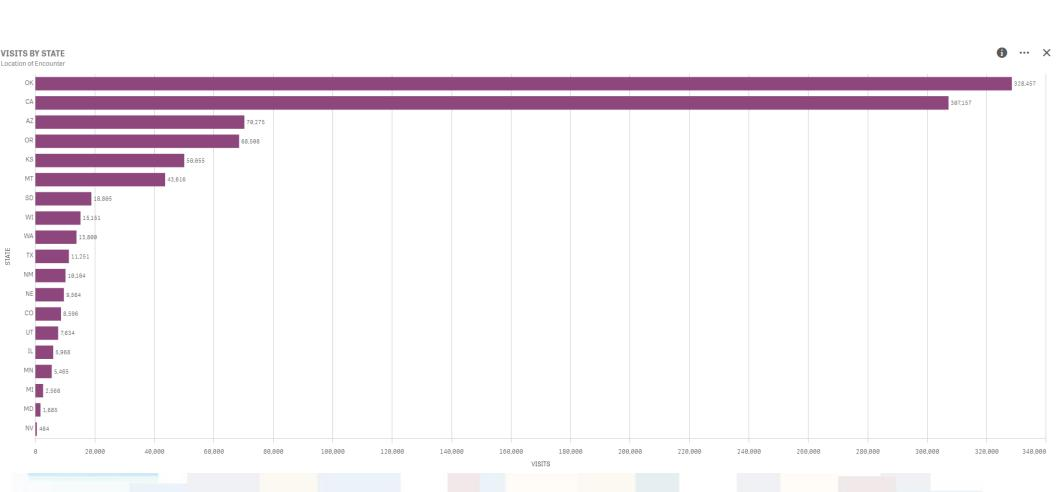
### PATIENTS BY STATE LOCATION OF ENCOUNTER CALENDAR YEAR 2021







### VISITS BY STATE LOCATION OF ENCOUNTER CALENDAR YEAR 2021

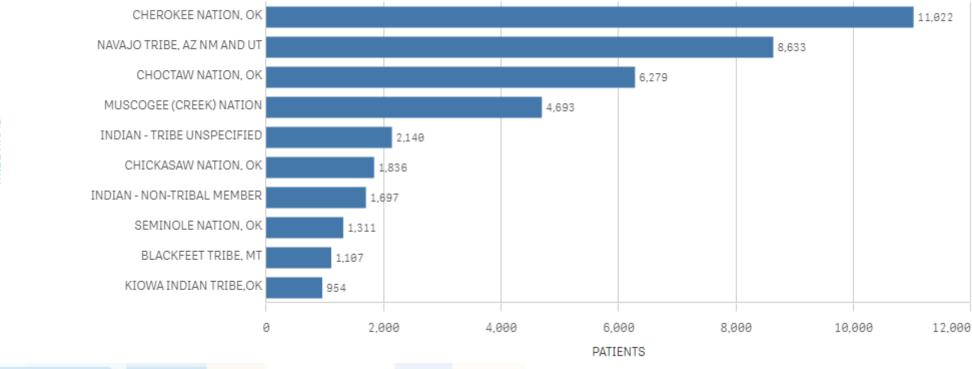






### **TOP TRIBES SERVED NUMBER OF AI/AN PATIENTS CALENDAR YEAR 2021**

#### **TOP 10 TRIBES SERVED - PATIENTS**



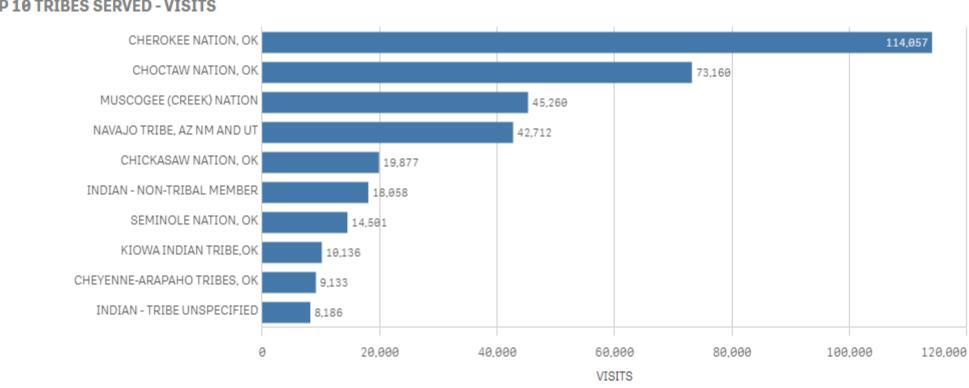
NOTE: Data to support Indian Non-Tribal Members describes 1st or 2nd degree descendants of a Federally-recognized Tribe or for any self-identified Urban Indian. Data to support Indian Tribe-Unspecified 1st or 2nd degree descendants of a State-recognized Tribe where the Tribe is located or any other tribe, band, or other organized group of Indians terminated since 1940.



**IRIBE NAME** 



### **TOP TRIBES SERVED NUMBER OF AI/AN VISITS CALENDAR YEAR 2021**



#### **TOP 10 TRIBES SERVED - VISITS**

**CALENDAR YEAR 2021** 

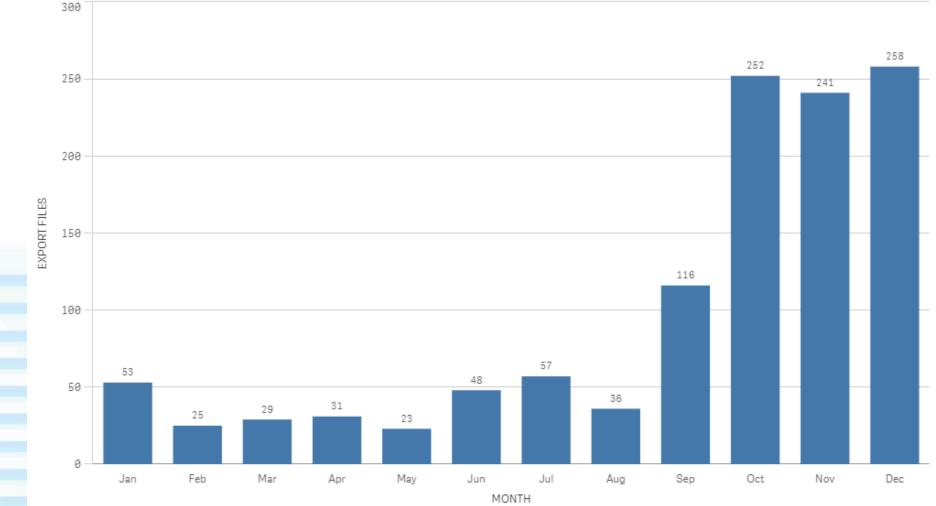
NOTE: Data to support Indian Non-Tribal Members describes 1st or 2nd degree descendants of a Federally-recognized Tribe or for any self-identified Urban Indian. Data to support Indian Tribe-Unspecified 1st or 2nd degree descendants of a State-recognized Tribe where the Tribe is located or any other tribe, band, or other organized group of Indians terminated since 1940.





## **TOTAL EXPORTS BY MONTH**

**URBAN PROGRAM EXPORTS BY MONTH** 





л<sup>ы</sup>

...